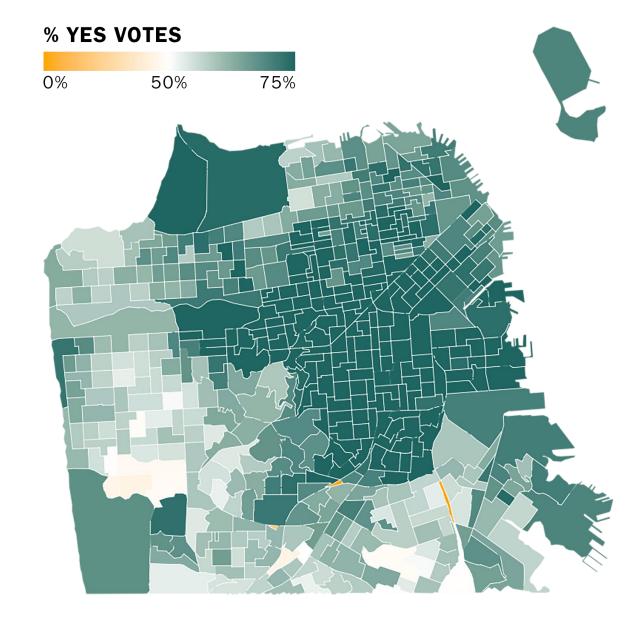
Adopt the Prop L Strategic Plan Baseline



Prop L

Approved by 71.8% of San Francisco voters

- Extends the ½ cent local transportation sales tax through 2053
- Establishes a new 30-year
 Expenditure Plan superseding Prop
 K
- Effective date: April 1, 2023





Proposition L Expenditure Plan

Up to \$2.6 billion (2020 \$s) in sales tax revenues over 30 years*

TRANSIT MAINTENANCE & ENHANCEMENTS

41.2%

Muni, BART, Caltrain, Ferry
Maintenance, rehabilitation and replacement
Station/Access improvements
Next generation transit planning

MAJOR TRANSIT PROJECTS

22.6%

Muni Bus/Train Reliability & Efficiency Improvements
Muni and BART Core Capacity
Caltrain Downtown Extension

TRANSPORTATION SYSTEM DEVELOPMENT & MANAGEMENT

5.9%

Transportation demand management Neighborhood and equity-focused planning and implementation

PARATRANSIT

11.4%

Transit services for seniors and people with disabilities

STREETS & FREEWAYS

18.9%

Pedestrian and bicycle improvements
Signals and traffic calming
Street repaving
Major street and freeway redesign planning



Prop L Expenditure Plan

- Determines eligibility of projects and sponsor agencies through 28 programs
- Sets funding caps for each program over 30 years
- Allows for financing to accelerate project delivery
- Includes requirements such as a Boardapproved Strategic Plan and 5-Year Prioritization Programs (5YPPs), as a prerequisite for allocation



2022 Transportation Expenditure Plan

2022 Transportation Expenditure Plan will help deliver safer, smoother streets, more reliable transit, reduce congestion, and more.



What is in the Strategic Plan?

- Establishes policies for Prop L administration
- Forecasts sales tax revenues over 30 years
- Forecasts expenditures by fiscal year
 - Sets programming and cash flow by fiscal year for each program
 - Estimates debt needs





Why is the Strategic Plan important?

- Supports project delivery and leveraging of other funds by ensuring Prop L funds are available when needed
- Informs debt strategy
- Supports transparency and accountability in how sales tax funds are used





The Strategic Plan and 5YPPs Work Together

The Strategic Plan provides a 30-year financial look at Prop L. The 5-Year Prioritization Programs (5YPPs) provide specific project funding detail in 5-year windows.





What are the 5-Year Prioritization Plans (5YPPs)?

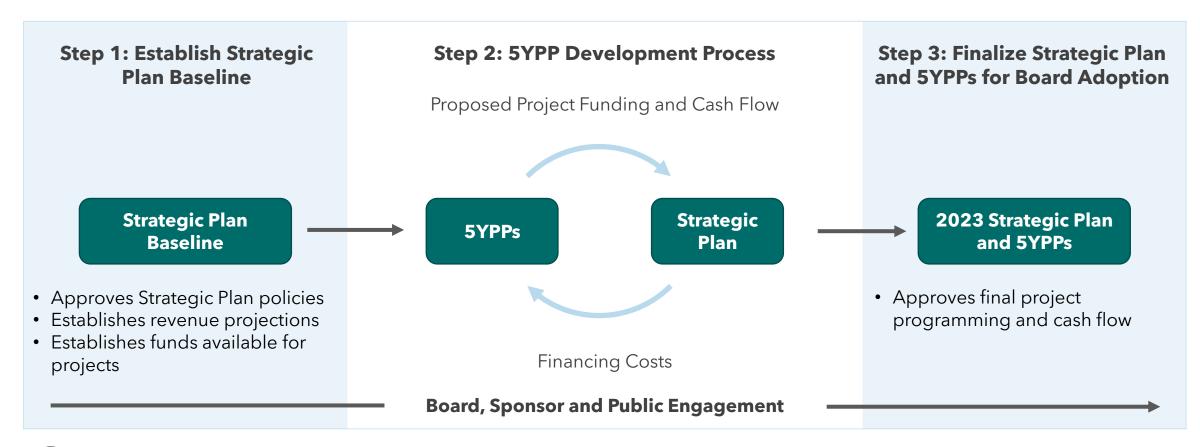
- 5-year lists of projects for each program in the Expenditure Plan (28 total)
 - Includes scope, schedule, cost, and funding plan (plus leveraging) for each project
- Programs Prop L funds to each project, with a cash flow reimbursement schedule
- Provides transparency for how projects are prioritized
- Provides certainty to project sponsors with committed funds for projects





Strategic Plan / 5YPPs Development

Development of the Strategic Plan and 5YPPs is an iterative process.





Strategic Plan Components

Policies

Revenues

Sales Tax Revenue Forecast

Investment Income Forecast **Expenditures**

Operating Expenditures

Capital Reserve

Project Costs

Financing Costs



Strategic Plan Policies

- Provide guidance to Transportation Authority staff and project sponsors for program administration
- Are substantively the same as Prop K policies, which have served us well over the last 20 years
- Retain Prop K Strategic Plan Guiding Principles:
 - Optimize leveraging of sales tax funds
 - Support timely and cost-effective project delivery
 - Maximize cost effectiveness of financing

New Prop L requirement for Board to adopt project delivery oversight guidelines for major capital projects to support timely and costeffective project delivery.



Strategic Plan Revenues

- Revenue projections are down 15% compared to Summer 2021 forecast
- We will revisit revenue projections with each Strategic Plan update

30-YEAR FORECAST	\$2020 TOTAL (MILLIONS)
Prop L Expenditure Plan Revenues (Priority 1 + 2) from Summer 2021	\$2,598
Prop L Strategic Plan Revenues from Spring 2023	\$2,194
Difference	(\$404)



Operating Costs and Program Administration

- Recommend 6.9% (same as Prop K), tapering off FYs 2048/49 2052/53 for planning, programming, project delivery support, and oversight for Expenditure Plan projects
- Recommend 1% (same as Prop K) as allowed by statute for program administration

Capital Reserve

- Protects against risk that actual revenues are lower than projected
- Holding last 1.75 years of revenue (\$334M \$YOE) in reserve

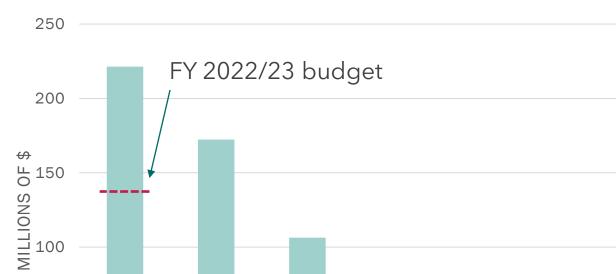


Prop K Carryforward Obligations

- Prop K 2017 Bond Debt Costs
 - \$234.7M in remaining debt service for 2017 Bond
 - ~\$21.3M annually through FY 2033/34
- Project Costs (remaining grant balances)
 - \$400.3M (\$YOE) grant balances from 400 open grants
 - Cash flow reimbursement schedules cover FYs 2022/23 2026/27



Prop K Carryforward



FY24/25

FY25/26

Projects with the largest outstanding balances:

- Light Rail Vehicle Procurement (\$97.6M)
- Caltrain Downtown Rail Extension (\$17.1M)
- 30 30-foot Hybrid Motor Coaches (\$15.9M)
- Paratransit (\$15.6M)

FY29/30

L-Taraval (\$15.3M)



FY22/23

FY23/24

50

\$YOE

FY27/28

FY28/29

FY26/27

FY30/31

FY31/32

FY32/33

FY33/34

Prop L in the Baseline

- For 23 of 28 programs, we have assigned their share of annual revenues based on their proportional share of funds available
 - Through the 5YPP process, project sponsors can seek to advance funds, subject to debt costs
 - If a program advances, it is assigned a proportional share of debt costs.
- For 5 of the 28 programs, we propose advancing funds in the Baseline, driven by the near-term funding needs for two projects:
 - The Portal/Caltrain Downtown Rail Extension (DTX)
 - BART Core Capacity



Programs Recommended to Advance Funds in the Baseline

- 1. The Portal/DTX: \$300 M programming commitment needed to meet federal Capital Improvement Grant funding milestone in August 2023
- 2. BART Core Capacity: seeking \$100 M in first 10 years, including a partial allocation this fall to exercise an option on its railcar replacement contract
- **3. Muni Maintenance:** Programming placeholders in anticipation of advancing funds for this program, which is more than double the size of any other program, resulting in an outsized impact on financing costs
- **4. Paratransit:** ~\$13M/year + annual inflationary increase, one of the largest programs
- **5. Caltrain Maintenance:** Programming \$5M/year to support budgeting and corresponding commitments from funding partners

ounty Transportation

Strategic Plan Baseline

Key Assumptions for Future Debt

- We use conservative assumptions for the cost of financing to ensure we can cover all debt costs over the 30-year program
 - Actual debt when issued, if lower, gets reflected in the next Strategic Plan update and is made available to projects.
- The Strategic Plan model uses a combination of short-term debt (revolver) and long-term debt (bonds)
- To ensure a fair distribution of debt costs between Prop K and Prop L projects, in FYs 2023/24-2027/28, the pay-go fund allowance for Prop K and Prop L are each capped at \$50 M annually.



Sources and Uses

SOURCES	(YOE\$)
Sales Tax Revenue	\$4,668.4 M
Investment Income	\$2.9 M
Long Term Bond Proceeds	\$843.6 M
Loans - Yerba Buena Island Capital Projects	\$126.8 M
TOTAL	\$5,641.6 M

USES	(YOE\$)
Funds Available for Projects	\$3,086.3 M
Long Term Bond Capital	\$1,051.9 M
Financing Costs	\$638.9 M
Capital Reserve	\$439.8 M
Program Administration and Operating Costs	\$304.6 M
Loans - Yerba Buena Island Capital Projects	\$120.2 M
TOTAL	\$5,641.6 M



Strategic Plan / 5YPP Development

Proposed Action and Next Steps

June 2023: Adopt the 2023 Prop L Strategic Plan Baseline (this item) and guidelines for the development of 5YPPs (separate agenda item)

July - November 2023: Approve 5YPPs, likely in 3 groups; can start approving allocations for programs with approved 5YPPs

November/December 2023: Approve the 2023 Prop L Strategic Plan



For More Information

sfcta.org/ExpenditurePlan PropL@sfcta.org











