

1455 Market Street, 22ND Floor, San Francisco, California 94103 415-522-4800 info@sfcta.org www.sfcta.org

## Memorandum

#### **AGENDA ITEM 6**

**DATE:** October 26, 2022

TO: Transportation Authority Board

FROM: Anna LaForte – Deputy Director for Policy and Programming

SUBJECT: 11/8/2022 Board Meeting: Allocate \$941,758, in Prop K Funds and Appropriate \$175,516,

with Conditions, for Five Requests

RECOMMENDATION	□ Information	⊠ Action	☑ Fund Allocation		
Allocate \$150,000 in Prop K f	□ Fund Programming				
(BART) for:			☐ Policy/Legislation		
1. Hearing Loop at San Fran			☐ Plan/Study		
Allocate \$791,758 in Prop K f Transportation Agency (SFM <sup>-</sup> 2. Bike to Wherever Day Sp		□ Capital Project Oversight/Delivery			
3. Bicycle Safety Education	•		☐ Budget/Finance		
4. Beale Street Bikeway and	Transit Lane (\$640,	000)	☐ Contract/Agreement		
Appropriate \$175,516 in Prop	o K funds for:		□ Other:		
5. Brotherhood Way Safety	and Circulation Plar	n .	<del></del>		
SUMMARY					
Attachment 1 lists the requests, supervisorial district(s). Attachm projects. Attachment 3 contains					
sponsors will attend the meeting	•				
have regarding these requests.					

#### **DISCUSSION**

Attachment 1 summarizes the subject requests, including information on proposed leveraging (e.g. stretching Prop K sales tax dollars further by matching them with other fund sources) compared with the leveraging assumptions in the Prop K Expenditure Plan. Attachment 2 includes brief project descriptions. Attachment 3 summarizes the staff recommendations for each request, highlighting special conditions and other items of interest. An Allocation Request Form for each project is attached, with more detailed information on scope, schedule, budget, funding, deliverables and special conditions.



#### FINANCIAL IMPACT

The recommended action would allocate and appropriate \$1,117,274 in Prop K funds with conditions. The allocations and appropriation would be subject to the Fiscal Year Cash Flow Distribution Schedules contained in the attached Allocation Request Forms.

Attachment 4 shows the Prop K Fiscal Year 2022/23 allocations and appropriations approved to date, with associated annual cash flow commitments as well as the recommended allocation and cash flow amounts that are the subject of this memorandum.

Sufficient funds are included in the Fiscal Year 2022/23 annual budget. Furthermore, sufficient funds will be included in future budgets to cover the recommended cash flow distributions in those fiscal years.

#### **CAC POSITION**

The CAC considered this item at its October 26, 2022, meeting and unanimously adopted a motion of support for the staff recommendation.

#### SUPPLEMENTAL MATERIALS

- Attachment 1 Summary of Requests
- Attachment 2 Project Descriptions
- Attachment 3 Staff Recommendations
- Attachment 4 Prop K Allocation Summary FY 2022/23
- Attachment 5 Allocation Request Forms (5)
- Attachment 6 Resolution [Revised 11.09.22 per 11.08.22 Board action]

#### Attachment 1: Summary of Requests Received

							Lev	reraging		
Source	EP Line No./ Category <sup>1</sup>	Project Sponsor <sup>2</sup>	Project Name	Current K Request	F	tal Cost for Requested Phase(s)	Expected Leveraging by EP Line <sup>3</sup>	Actual Leveraging by Project Phase(s) <sup>4</sup>	Phase(s) Requested	District(s)
Prop K	8	BART	Hearing Loop at San Francisco Stations	\$ 150,000	\$	250,000	90%	40%	Construction	3, 5, 6, 9, 11
P <del>rop K</del>	<del>39</del>	SFMTA	Bike to Wherever Day Sponsorship 2023	\$ 41,758	\$	41,758	<del>28%</del>	<del>0%</del>	Construction	<del>Citywide</del>
P <del>rop K</del>	<del>39</del>	SFMTA	Bicycle Safety Education and Outreach	\$ 110,000-	₩	110,000	<del>28%</del>	θ%	Construction	<del>Citywide</del>
Prop K	39	SFMTA	Beale Street Bikeway and Transit Lane	\$ 640,000	\$	2,311,181	28%	72%	Construction	6
Prop K	44	SFCTA	Brotherhood Way Safety and Circulation Plan	\$ 175,516	\$	817,328	40%	79%	Planning	7, 11
									•	
			TOTAL	\$ 1,117,274	\$	3,530,267	35%	68%		
	Footnotes		REVISED TOTAL	\$ 965,516	\$	3,378,509				

<sup>&</sup>lt;sup>1</sup> "EP Line No./Category" is either the Prop K Expenditure Plan line number referenced in the 2021 Prop K Strategic Plan or the Prop AA Expenditure Plan category referenced in the 2022 Prop AA Strategic Plan, including: Street Repair and Reconstruction (Street), Pedestrian Safety (Ped), and Transit Reliability and Mobility Improvements (Transit) or the Traffic Congestion Mitigation Tax (TNC Tax) category referenced in the Program Guidelines.

<sup>&</sup>lt;sup>2</sup> Acronyms: BART (Bay Area Rapid Transit); SFCTA (San Francisco County Transportation Authority); SFMTA (San Francisco Municipal Transportation Agency)

<sup>&</sup>lt;sup>3</sup> "Expected Leveraging By EP Line" is calculated by dividing the total non-Prop K funds expected to be available for a given Prop K Expenditure Plan line item (e.g. Pedestrian Circulation and Safety) by the total expected funding for that Prop K Expenditure Plan line item over the 30-year Expenditure Plan period. For example, expected leveraging of 90% indicates that on average non-Prop K funds should cover 90% of the total costs for all projects in that category, and Prop K should cover only 10%.

<sup>&</sup>lt;sup>4</sup> "Actual Leveraging by Project Phase" is calculated by dividing the total non-Prop K, non-Prop AA, or non-TNC Tax funds in the funding plan by the total cost for the requested phase or phases. If the percentage in the "Actual Leveraging" column is lower than in the "Expected Leveraging" column, the request (indicated by yellow highlighting) is leveraging fewer non-Prop K dollars than assumed in the Expenditure Plan. A project that is well leveraged overall may have lower-than-expected leveraging for an individual or partial phase.

## Attachment 2: Brief Project Descriptions <sup>1</sup>

EP Line No./ Category	Project Sponsor	Project Name	Prop K Funds Requested	Project Description
8	BART	Hearing Loop at San Francisco Stations	\$ 150,000	Requested funds will be used to install new system hearing loop equipment at all BART station agent booths in San Francisco stations: Embarcadero, Montgomery St., Powell St., Civic Center/UN Plaza, 16th St. Mission, 24th St. Mission, Glen Park, and Balboa Park Stations. Current hearing loop equipment has reached the end of its useful life, malfunctions often, and is in need of replacement. The new hearing loop equipment will improve customer experience, safety, and accessibility for San Francisco residents and visitors who use hearing aids or have cochlear implants to hear better. The project is expected to be open for use by Summer 2024.  Note BART and SFMTA discussed coordination opportunities related to hearing loop technology and implementation options. In spring/summer 2022, SFMTA staff informed BART that SFMTA is exploring alternative design specifications that better meet its needs and is not ready to proceed with installation at their own booths at this time. Thus, the subject request only addresses BART station agent booths in San Francisco BART stations.
<del>39</del>	<del>SFMTA</del>	Bike to Wherever Day Sponsorship 2023	<del>\$</del> 41,758	Requested funds will be used for Bike to Work Day (BTWD), also called "Bike to Wherever Day" out of respect to the many San Francisco residents currently out-of-work or working from home, is an annual event promoting cycling as a viable commuting option. The purpose of BTWD is to introduce new cyclists to bicycle commuting and support long-time-cyclists in sustaining their commute habits. Prop K funds will cover the sponsorship costs for BTWD 2023. This includes event promotion and event-day services such as energizer stations with educational materials and activities, as well as SFMTA contract management and oversight. The date for BTWD 2023 will be finalized by the end of 2022.
<del>39</del>	SFMTA	Bicycle Safety Education and Outreach	<del>\$</del> 110,000	Funds would be used to provide 12 months of the Bicycle Safety Education and Outreach program to deliver over 50 classes, building on successful past programming. The program-includes broad outreach to 10,000 San Francisco residents and visitors, and anticipates providing classes to 1,000 people. Outreach and classes will be supported by engagement through funded partnerships with community organizations. Classes will be held in Spanish, English, Chinese, and Filipino and are expected to be held March 2023 through February 2024.

## Attachment 2: Brief Project Descriptions <sup>1</sup>

EP Line No./ Category	Project Sponsor	Project Name	Prop K Funds Requested	Project Description
39	SFMTA	Beale Street Bikeway and Transit Lane	\$ 640,000	Requested funds will be used to construct a two-way class IV bike facility (i.e. on-street bicycle facility that includes a vertical physical barrier between the bikeway and moving traffic) between Market and Howard streets and Muni-only lanes between Market and Natoma streets. These improvements will replace the existing interim, quick-build bikeway and transit lane on this corridor. The project will also include dedicated southbound left turn pockets and signal phases at the intersections of Mission and Beale and Howard and Beale streets to facilitate bicycle and pedestrian movements. SFMTA expects the project will be open for use by Summer 2024.
44	SFCTA	Brotherhood Way Safety and Circulation Plan	\$ 175,516	Requested funds would leverage a Caltrans Planning Grant to fund the development of concepts and conceptual designs for transportation improvements in the area of south-west San Francisco bounded roughly by Highway 1, Randolph Street, and I-280. Study goals include increasing safety, connectivity, and circulation within the project area. The study will begin with a needs analysis, develop concepts to address needs, and refine concepts with community input and technical analysis. Community engagement will occur throughout the study. There will be a study Community Working Group and Technical Advisory Group to guide study tasks. Upon completion, expected by February 2025, the final Safety and Circulation Plan will be presented to the Board for approval.
	<u>I</u>	TOTAL	<del>\$1,117,274</del>	
		REVISED TOTAL		

•		,

				3111
EP Line No./ Category	Project Sponsor	Project Name	Prop K Funds Recommended	Recommendations
8	BART	Hearing Loop at San Francisco Stations	\$ 150,000	
<del>39</del>	SFMTA	Bike to Wherever Day Sponsorship 2023	\$ -	Special Condition: Funds are conditioned upon SFBC locating one or more energizer stations per district.
<del>39</del>	SFMTA	Bicycle Safety Education and Outreach	\$ -	
39	SFMTA	Beale Street Bikeway and Transit Lane	\$ 640,000	

## Attachment 3: Staff Recommendations <sup>1</sup>

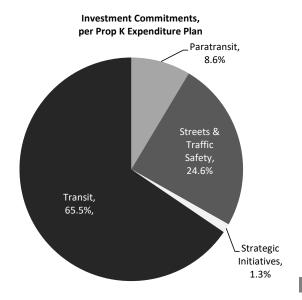
EP Line No./ Category	Project Sponsor	Project Name	Prop K Funds Recommended	Recommendations
44	SFCTA	Brotherhood Way Safety and Circulation Plan	\$ 175,516	<b>5YPP Amendment:</b> Funding this request requires a concurrent amendment to the Transportation/Land Use Coordination 5YPP to reprogram funds from the Planning Grant Match to the subject project. See attached Allocation Request Form for details. <b>Special Condition:</b> SFCTA staff shall present a final Safety and Circulation Plan to the Board for approval.
		TOTAL	\$ 965,516	

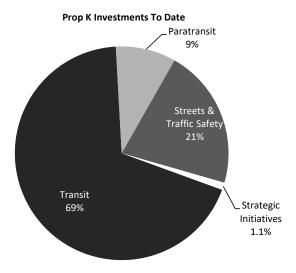
<sup>&</sup>lt;sup>1</sup> See Attachment 1 for footnotes.

## Attachment 4. Prop K Allocation Summary - FY2022/23

PROP K SALES TAX										
FY2022/23		Total	F	FY 2022/23	F	Y 2023/24	F	Y 2024/25	FY	2025/26
Prior Allocations	\$	33,918,052	\$	17,774,023	\$	13,225,067	\$	2,618,962	\$	300,000
Current Request(s)	\$	965,516	\$	129,916	\$	581,957	\$	253,643	\$	1
New Total Allocations	\$	34,883,568	\$	17,903,939	\$	13,807,024	\$	2,872,605	\$	300,000

The above table shows maximum annual cash flow for all FY 2022/23 allocations and appropriations approved to date, along with the current recommended allocation(s) and appropriation.





FY of Allocation Action:	FY2022/23		
Project Name:	Project Name: Hearing Loops for San Francisco Stations		
Grant Recipient:	Bay Area Rapid Transit District		

#### **EXPENDITURE PLAN INFORMATION**

PROP K Expenditure Plans BART Station Access, Safety & Capacity			
Current PROP K Request:	\$150,000		
Supervisorial Districts	District 03, District 05, District 06, District 09, District 11		

#### **REQUEST**

#### **Brief Project Description**

Install new system hearing loop equipment at all BART station agent booths in San Francisco stations: Embarcadero, Montgomery St., Powell St., Civic Center/UN Plaza, 16th St. Mission, 24th St. Mission, Glen Park, and Balboa Park Stations. Current hearing loop equipment has reached the end of its useful life, malfunctions often, and is in dire need of replacement. The new hearing loop equipment will improve customer experience, safety, and accessibility for San Francisco residents and visitors who use hearing aids or have cochlear implants to hear better.

#### **Detailed Scope, Project Benefits and Community Outreach**

This project is part of BART's Accessibility Improvement Program. This Program was developed based on input from various communities, including people with disabilities, on systemwide needs to enhance user experience and increase access for diverse community members. The Program implements accessibility improvements in phases as funding is limited for these projects. In October 2021, BART requested Prop K funds from SFCTA to install a new hearing loop at Powell St. station. During the review of this request on October 27, 2021, the SFCTA Community Advisory Committee requested for BART staff and San Francisco Municipal Transportation Agency (SFMTA) staff to work together and determine if new hearing loop technology could be installed at the agent booths, Muni and BART, at Powell St. station. Since then, BART and SFMTA have discussed coordination opportunities related to hearing loop technology and implementation options. In spring/summer 2022, SFMTA staff informed BART that SFMTA is exploring alternative design specifications that better meet its needs and is not ready to proceed with installation at their own booths at this time. At this present time, BART is ready to proceed with installation of new hearing loop technology at all San Francisco stations.

## **Project Location**

Embarcadero, Montgomery St., Powell St., Civic Center/UN Plaza, 16th St. Mission, 24th St. Mission, Glen Park, Balboa Park Stations.

## **Project Phase(s)**

Construction (CON)

## **5YPP/STRATEGIC PLAN INFORMATION**

Type of Project in the Prop K 5YPP/Prop AA Strategic Plan?	
Is requested amount greater than the amount programmed in the relevant 5YPP or Strategic Plan?	
Prop K 5YPP Amount:	\$150,000

FY of Allocation Action:	FY2022/23			
Project Name:	Hearing Loops for San Francisco Stations			
Grant Recipient: Bay Area Rapid Transit District				

## **ENVIRONMENTAL CLEARANCE**

Environmental Type:	: Categorically Exempt
---------------------	------------------------

## PROJECT DELIVERY MILESTONES

Phase	S	Start		ind
	Quarter	Calendar Year	Quarter	Calendar Year
Planning/Conceptual Engineering (PLAN)	Jan-Feb-Mar	2021	Jul-Aug-Sep	2022
Environmental Studies (PA&ED)				
Right of Way				
Design Engineering (PS&E)	Oct-Nov-Dec	2021	Oct-Nov-Dec	2022
Advertise Construction				
Start Construction (e.g. Award Contract)	Jul-Aug-Sep	2023		
Operations (OP)				
Open for Use			Jul-Aug-Sep	2024
Project Completion (means last eligible expenditure)			Oct-Nov-Dec	2024

#### **SCHEDULE DETAILS**

BART staff has provided regular updates to the BART Accessibility Taskforce regarding the Accessibility Improvement Program.

BART staff has also met with SFMTA staff to discuss hearing loop technology and implementation options.

FY of Allocation Action:	FY2022/23
Project Name:	Hearing Loops for San Francisco Stations
Grant Recipient:	Bay Area Rapid Transit District

## **FUNDING PLAN - FOR CURRENT REQUEST**

Fund Source	Planned	Programmed	Allocated	Project Total
EP-108: BART Station Access, Safety & Capacity	\$0	\$150,000	\$0	\$150,000
Measure RR	\$0	\$100,000	\$0	\$100,000
Phases In Current Request Total:	\$0	\$250,000	\$0	\$250,000

## **FUNDING PLAN - ENTIRE PROJECT (ALL PHASES)**

Fund Source	Planned	Programmed	Allocated	Project Total
PROP K	\$0	\$150,000	\$0	\$150,000
Measure RR	\$0	\$100,000	\$50,000	\$150,000
Funding Plan for Entire Project Total:	\$0	\$250,000	\$50,000	\$300,000

## **COST SUMMARY**

Phase	Total Cost	PROP K - Current Request	Source of Cost Estimate
Planning/Conceptual Engineering	\$20,000		Actual cost
Environmental Studies	\$0		
Right of Way	\$0		
Design Engineering	\$30,000		Actual cost
Construction	\$250,000	\$150,000	Based on cost of similar accessibility projects
Operations	\$0		
Total:	\$300,000	\$150,000	

% Complete of Design:	100.0%
As of Date:	06/30/2022
Expected Useful Life:	10 Years

Prop K, Ma	ajor Line Item Budget		
DATE	AGENCY	PROJECT NAME	
10/13/2022	San Francisco Bay Area Rapid Transit District	Hearing Lo	ops for San Francisco Stations
#	Item Name	Cost	% of Contract
1	Planning/Conceptual Enginnering	\$ 20,000.00	7%
2	Design Engineering	\$ 30,000.00	10%
	Equipment Testing by Accessibility Department		
	Equipment Testing by Communications Department		
3	Construction		
	Equipment	\$ 75,000.00	25%
	Installation by BART Communications Department	\$ 125,000.00	42%
	Construction Management	\$ 30,000.00	10%
	Contingency	\$ 20,000.00	7%
	Total Project Cost Estimate:	\$ 300,000.00	_

FY of Allocation Action:	FY2022/23	
Project Name:	Hearing Loops for San Francisco Stations	
Grant Recipient:	Bay Area Rapid Transit District	

## **SFCTA RECOMMENDATION**

	Resolution Date:		Resolution Number:
\$150,000	Total PROP K Recommended	\$150,000	Total PROP K Requested:

SGA Project Number:		Name:	Hearing Loop at San Francisco Stations
Sponsor:	Bay Area Rapid Transit District	Expiration Date:	09/30/2025
Phase:	Construction	Fundshare:	60.0%

#### **Cash Flow Distribution Schedule by Fiscal Year**

Fund Source	FY2022/23	FY2023/24	FY2024/25	FY2025/26	FY2026/27	Total
PROP K EP-108	\$0	\$120,000	\$30,000	\$0	\$0	\$150,000

#### **Deliverables**

- 1. Quarterly progress reports (QPRs) shall include % complete to date, photos of work being performed, and delivery updates including work performed in the prior quarter, work anticipated to be performed in the upcoming quarter, and any issues that may impact delivery, in addition to all other requirements described in the Standard Grant Agreement.
- 2. Upon completion of the project Sponsor shall provide 2-3 photos of completed work.

Metric	tric PROP K TNC TAX		PROP AA
Actual Leveraging - Current Request	40%	No TNC TAX	No PROP AA
Actual Leveraging - This Project	50%	No TNC TAX	No PROP AA

FY of Allocation Action:	FY2022/23	
Project Name:	Project Name: Hearing Loops for San Francisco Stations	
Grant Recipient:	Bay Area Rapid Transit District	

## **EXPENDITURE PLAN SUMMARY**

Current PROP K Request: \$150,000	
-----------------------------------	--

1) The requested sales tax and/or vehicle registration fee revenues will be used to supplement and under no circumstance replace existing local revenues used for transportation purposes.

Initials of sponsor staff member verifying the above statement:

## **CONTACT INFORMATION**

	Project Manager	Grants Manager	
Name:	Ahmad Rassai	Aileen Hernandez-Delos Reyes	
Title:	Project Manager - Accessibility	Principal Grants Officer	
Phone:		(510) 464-6564	
Email:	arassai@bart.gov	ghernan@bart.gov	

FY of Allocation Action:	FY2022/23	
Project Name:	Bike to Wherever Day Sponsorship 2023	
Grant Recipient: San Francisco Municipal Transportation Agency		

#### **EXPENDITURE PLAN INFORMATION**

PROP K Expenditure Plans	Bicycle Circulation/Safety	
Current PROP K Request:	\$41,758	
Supervisorial District	Citywide	

#### **REQUEST**

#### **Brief Project Description**

Bike to Work Day (BTWD), also called "Bike to Wherever Day" out of respect to the many San Francisco residents currently out-of-work or working from home, is an annual event promoting cycling as a viable commuting option. Prop K funds will cover the sponsorship costs for BTWD 2023. This includes event promotion and event-day services such as energizer stations with educational materials and activities, as well as SFMTA contract management and oversight. The date of BTWD 2023 will be finalized by the end of 2022.

## **Detailed Scope, Project Benefits and Community Outreach**

The SFMTA requests \$41,758 to sponsor Bike to Wherever Day activities in San Francisco, in conjunction with regional activities organized by MTC.

#### Scope

Bike to Work Day (BTWD), also called "Bike to Wherever Day" out of respect to the many San Francisco residents currently out-of-work or working from home, is an annual event that promotes cycling as a viable option for commuting and essential trips. BTWD is a nationwide event but is sponsored locally by public agencies and private advocacy groups. For 2023 San Francisco's BWTD event will be held in May, coinciding with the National Bike to Work Day. The date of San Francisco's BTWD is decided upon in conjunction with the regional Bike to Work Day team, in coordination with MTC. The date will be chosen via the MTC technical advisory committee in the fall of 2022, when preparations for this event need to begin. BTWD is a highly popular and publicized event with a steadily increasing participation rate.

The San Francisco Municipal Transportation Agency (SFMTA) and SFCTA will be a primary sponsor of the 2023 BTWD event. As identified in the 5YPP, the SFMTA uses Prop K funds to cover the costs associated with the sponsorship of the 2023 BTWD event. Prop K will fund a contract with the San Francisco Bicycle Coalition (SFBC), whom MTC has selected as the San Francisco County lead organization. The SFBC is responsible for the design, printing, and distribution of promotional materials; event-day services like energizer station pop-ups where BTWD participants can receive refreshments, prizes, bicycle safety education/information or basic repairs; and transit vehicle and shelter advertisements.

#### **Benefits**

BTWD, perhaps the most widely celebrated and best-promoted event for bicycling in the San Francisco Bay Area, introduces new cyclists to bicycle commuting and supports long-time cyclists in sustaining their commute habits. The benefits of bicycle commuting are numerous and well-documented. For commuters, bicycling is an economical, flexible and healthy mode of travel. For the greater community and environment, bicycles are a non-polluting, congestion-reducing mode that makes the most efficient use of both scarce natural resources and the existing transportation system.

As the COVID-19 pandemic recovery continues, promoting bicycling as a commute option is more important than ever. A combination of reduced transit capacity and fears of COVID-19 transmission have prompted more residents and commuters to choose driving alone over other transportation modes. Commuting by bike is a safe, socially distanced alternative that must be encouraged and promoted as part of a city-wide effort to avoid untenable levels of congestion and associated increases in travel delay, pollution, and risk of collisions.

While there have been few studies specifically focused on the effectiveness of events like BTWD in changing behavior/attracting new bike commuters and riders, local evidence suggests that BTWD and similar marketing campaigns are successful at recruiting new bicycle commuters. A bi-annual survey conducted by the San Francisco Bicycle Coalition of their membership has shown that from 2012 to 2019 between 5-10% report started biking for transportation because of Bike to Work Day. The number of bikes counted during BTWD 2022 showed a 7% increase in the number of bicycles was measured on the day of the event compared to the week before. On May 20, 2022 a total of 17,166 bicycles were counted across 21 of SFMTA's bicycle counters, with 1,438 riders counted on the Market Street westbound counter (east of Van Ness Avenue) a 21% increase at this location from 2021.

### **Public Engagement**

The SFMTA will coordinate with the SFBC to promote BTWD prior to and on the day of the event, including SFMTA funded advertising on agency resources, including buses and trains. Event promotion and outreach for the broadest public audience feasible will be accomplished through broadcast, print, and outdoor media and will include the design, printing, and distribution of promotional posters in English, Spanish, and Chinese. Day-of public engagement will occur at the aforementioned energizer stations, which will be strategically and equitably distributed through San Francisco with at least one station located in each Supervisorial district, including in underserved communities and along high-volume bicycle routes.

All in-person activities will be in accordance with public health guidelines in place at the time of the event, and SFBC is prepared to pivot rapidly as needed to ensure the event reaches as many cyclists and potential cyclists as possible while maintaining health and safety as the highest priority. The SFMTA and SFBC are committed to fostering a well-publicized and well-attended event that encourages newer cyclists to engage in bicycle commuting and supports longer-term cyclists in sustaining their commute habits.

## **Project Location**

Citywide

## Project Phase(s)

Construction (CON)

## **5YPP/STRATEGIC PLAN INFORMATION**

Type of Project in the Prop K 5YPP/Prop AA Strategic Plan?	
Is requested amount greater than the amount programmed in the relevant 5YPP or Strategic Plan?	
Prop K 5YPP Amount:	\$41,758

FY of Allocation Action:	FY2022/23	
Project Name:	Bike to Wherever Day Sponsorship 2023	
Grant Recipient:	San Francisco Municipal Transportation Agency	

## **ENVIRONMENTAL CLEARANCE**

<b>Environmental Type:</b>	Categorically Exempt
----------------------------	----------------------

## PROJECT DELIVERY MILESTONES

Phase	Start		End	
	Quarter	Calendar Year	Quarter	Calendar Year
Planning/Conceptual Engineering (PLAN)				
Environmental Studies (PA&ED)				
Right of Way				
Design Engineering (PS&E)				
Advertise Construction				
Start Construction (e.g. Award Contract)	Apr-May-Jun	2023		
Operations (OP)				
Open for Use				
Project Completion (means last eligible expenditure)			Jul-Aug-Sep	2023

## **SCHEDULE DETAILS**

FY of Allocation Action:	FY2022/23	
Project Name:	Bike to Wherever Day Sponsorship 2023	
Grant Recipient: San Francisco Municipal Transportation Agency		

## **FUNDING PLAN - FOR CURRENT REQUEST**

Fund Source	Planned	Programmed	Allocated	Project Total
EP-139: Bicycle Circulation/Safety	\$0	\$41,758	\$0	\$41,758
Phases In Current Request Total:	\$0	\$41,758	\$0	\$41,758

## **COST SUMMARY**

Phase	Total Cost	PROP K - Current Request	Source of Cost Estimate
Planning/Conceptual Engineering	\$0		
Environmental Studies	\$0		
Right of Way	\$0		
Design Engineering	\$0		
Construction	\$41,758	\$41,758	
Operations	\$0		
Total:	\$41,758	\$41,758	

% Complete of Design:	N/A
As of Date:	N/A
Expected Useful Life:	N/A

Project Name: Bike to Wherever Day 2023

## **MAJOR LINE ITEM BUDGET**

#### **SAMPLE PROJECT BUDGET - CONSTRUCTION**

SUMMARY BY MAJOR LINE ITE	M (BY AGENCY LA	ABOR BY TASK)			
Budget Line Item	Item (Quant)	Item (Rate)	Labor (Quant)	Labor (Rate)	Totals
1. Contract					\$ 38,475
Sponsorship					
Sponsorship of event	1	38,475			\$ 38,475
2. SFMTA Support (Contract Awa	rd and Oversight)				\$ 3,283
Staffing - 5289 TP III			15	\$160.08	\$ 2,409
Staffing - 5290 TP IV			2	\$186.86	\$ 374
City Attorney			2	\$ 250	\$ 500
TOTAL CONSTRUCTION PHASE					\$ 41,758

<sup>\*</sup> e.g. PUC sewer inspection

The tables shown here are meant as an example to demonstrate how the required budget information can be represented. Applicant may modify the format as needed to fit the proposed project as long as the requested information is provided in Excel format.

FY of Allocation Action:	FY2022/23	
Project Name:	Project Name: Bike to Wherever Day Sponsorship 2023	
Grant Recipient: San Francisco Municipal Transportation Agency		

### SFCTA RECOMMENDATION

	Resolution Date:		Resolution Number:
\$41,758	Total PROP K Recommended	\$41,758	Total PROP K Requested:

SGA Project Number:		Name:	Bike to Wherever Day Sponsorship 2023
Sponsor:	San Francisco Municipal Transportation Agency	Expiration Date:	9/30/2023
Phase:	Construction	Fundshare:	100%

#### Cash Flow Distribution Schedule by Fiscal Year

Fund Source	FY2022/23	FY2023/24	FY2024/25	FY2025/26	FY2026/27	Total
PROP K EP-139	\$41,758	\$0	\$0	\$0	\$0	\$41,758

#### **Deliverables**

- 1. Prior to hard copy production or public distribution, SFMTA shall provide electronic copies of draft 2023 BTWD collateral to the SFCTA to approve the Prop K attribution.
- 2. Upon project completion, provide electronic copies of 2023 BTWD collateral, an evaluation report on BTWD ridership (at a minimum including pre-, day of, and post BTWD counts, and comparison to prior year participation), and 2 to 3 digital photos of BTWD events.

#### **Special Conditions**

1. Our recommendation is conditioned upon SFBC locating one or more energizer station(s) per district.

#### **Notes**

1. As a reminder, per the Standard Grant Agreement, all flyers, brochures, posters, websites and other similar materials prepared with Proposition K funding shall comply with the attribution requirements established in the Standard Grant Agreement.

Metric	PROP K	TNC TAX	PROP AA
Actual Leveraging - Current Request	0%	No TNC TAX	No PROP AA
Actual Leveraging - This Project	0%	No TNC TAX	No PROP AA

FY of Allocation Action:	FY2022/23	
Project Name:	Bike to Wherever Day Sponsorship 2023	
Grant Recipient: San Francisco Municipal Transportation Agency		

## **EXPENDITURE PLAN SUMMARY**

Current PROP K Request:	\$41,758
-------------------------	----------

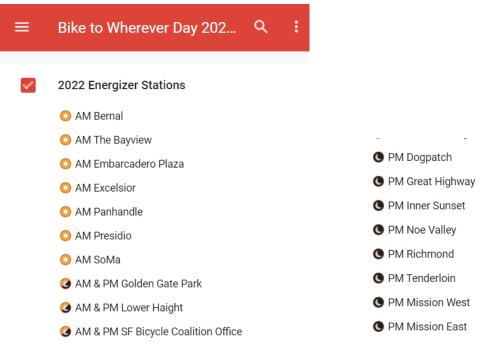
1) The requested sales tax and/or vehicle registration fee revenues will be used to supplement and under no circumstance replace existing local revenues used for transportation purposes.

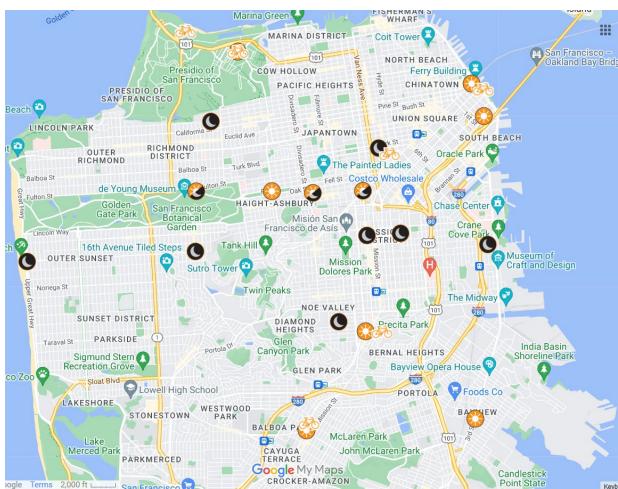
Initials of sponsor staff member verifying the above statement:

**JKW** 

## **CONTACT INFORMATION**

	Project Manager	Grants Manager
Name:	John Knox White	Joel C Goldberg
Title:	Planning Programs Manager	Grants Procurement Manager
Phone:	(415) 701-4473	555-5555
Email:	john.knoxwhite@sfmta.com	joel.goldberg@sfmta.com





https://sfbike.org/bike-to-wherever-day/

FY of Allocation Action:	FY2022/23	
Project Name:	Project Name: Bicycle Safety Education and Outreach	
Grant Recipient: San Francisco Municipal Transportation Agency		

#### **EXPENDITURE PLAN INFORMATION**

PROP K Expenditure Plans	Bicycle Circulation/Safety	
Current PROP K Request:	\$110,000	
Supervisorial District	Citywide	

#### **REQUEST**

#### **Brief Project Description**

Provide 12 months of the Bicycle Safety Education and Outreach program to deliver over 50 classes, building on successful past programming. The program includes broad outreach to 10,000 San Francisco residents and visitors, and anticipates providing classes to 1,000 people. Outreach and classes will be supported by robust engagement through funded partnerships with community organizations.

### **Detailed Scope, Project Benefits and Community Outreach**

#### **Background and Scope**

The SFMTA requests \$110,000 to support 12 months of the Bicycle Safety Education and Outreach program to deliver over 50 classes with enhanced support for engagement through community organizations. The SFMTA provides bicycle training classes for adults and children thanks to voterapproved Prop K funds. These classes support Vision Zero and the City's Transportation Demand Management and mode share goals by encouraging more people to bicycle and to do so safely. This program will be delivered through a contract that was awarded to the San Francisco Bicycle Coalition through a competitive bid process. The most recent allocation, approved by the Board in April 2022, funded 80 classes for \$220,000.

#### Task 1: Broad Bicycle Safety and Education Outreach Activities

Task 1 requires the SFMTA's contractor to develop and implement activities that introduce bicycling and bicycling safety concepts to people who may not otherwise receive safety messaging and encouragement. The contractor will host a table at 12 pre-determined and mutually agreed-upon fairs, festivals, farmer's markets, and/or open streets events over the course of the contract. The contractor will submit an outreach plan proposing specific dates and locations to the SFMTA for feedback and approval at least one month prior. The goal will be to reach at least 2250 people per quarter. Task 1 requires in-person, community-oriented programming, not on-line messaging or marketing, in order to connect with people where they spend their time. This will include distributing educational and promotional materials in Chinese, Spanish, and Filipino as well as English. In the event that in-person outreach at fairs, festivals, farmer's markets, and/or open street events is infeasible or seen as unlikely to be effective, the contractor can seek approval from SFMTA to conduct outreach using different

methods.

In addition to 12 events or mutually agreed upon and pre-approved alternate outreach techniques, community outreach and engagement will be supported by robust engagement through funded partnerships with community organizations. These community organizations will play an active role in developing and implementing culturally responsive, in-language engagement campaigns, as well as providing input on the mix of classes and language of instruction to be offered in their neighborhoods. SFMTA will approve community organizations chosen for partnership and outreach and engagement plans prior to implementation.

#### Task 2: Bicycle Safety Education Classes

Task 2 involves multiple activities that will provide bicycle education opportunities for children and adults of varying abilities, including:

- Teaching children and adults how to ride a bike
- Providing bicycling basics to help people start to commute, shop, and travel by bike
- Rules of the road trainings
- On-street bicycle instruction

This year, a minimum of four classes shall be conducted in each of the following languages: Spanish, English and Chinese, and a minimum of two classes conducted in Filipino. Additional in-language classes will be offered as-needed in response community organization input and observed demand. Classes will be drawn from the portfolio of classes listed below and will reflect the topics and language needs expressed by the community organizations engaged by the SFMTA's contractor.

Based on learnings from previous years the SFMTA and the contractor have developed the portfolio of classes for the 2023 contract year to serve as the basis for budgeting and estimated students reached. The exact mix of classes delivered may vary based on community organization input to ensure responsiveness to community needs and priorities.

Classes with on-bike components will be taught in-person. If in-person instruction is not possible due to health or safety concerns, such as a surge in infectious disease transmissions or low air quality due to wildfire smoke, classes will be postponed and rescheduled when the health and safety concerns have resolved. Classes that are exclusively classroom-based, notably Smart City Cycling 1, may be offered either in-person or remotely. When in-person instruction is not possible, these classes will be offered exclusively remotely. When in-person instruction is possible, the contractor can propose a mix of in-person and remote classes for review and approval by SFMTA.

#### Task 3: Reporting

Contractor shall submit monthly reports, a summary at 12 months, and a final report to the SFMTA project manager as directed by the SFMTA. (Reports can include both Task 1 and 2 activities). These reports shall contain, but need not be limited to, the following information: location, date, and time of contract activities documented in Tasks 1 and 2.

#### **Additional Information**

Annual evaluation:

The program will be evaluated on demographic information to ensure that outreach and classes are reaching the many, varied communities across the city, as well as on program outcomes, increases in bicycling in SF among program participants, and increases in safety knowledge for people who have participated in trainings and classes. Results from last year's evaluation will be included as an attachment to this request when available.

## Equity:

The program will ensure that event participation is not limited only to people who can pay to attend by offering all classes to the public free of charge, and that outreach and activities happen within all four

quadrants of the city. The budget includes funding to provide multi-lingual materials and translation to ensure people are not excluded by language barriers. Outreach and engagement through trusted community partners will further extend program reach to populations that may otherwise be missed.

## **Project Location**

citywide

## **Project Phase(s)**

Construction (CON)

## **5YPP/STRATEGIC PLAN INFORMATION**

Type of Project in the Prop K 5YPP/Prop AA Strategic Plan?	
Is requested amount greater than the amount programmed in the relevant 5YPP or Strategic Plan?	
Prop K 5YPP Amount:	\$110,000

FY of Allocation Action:	FY2022/23	
Project Name:	Bicycle Safety Education and Outreach	
Grant Recipient:	San Francisco Municipal Transportation Agency	

## **ENVIRONMENTAL CLEARANCE**

Environmental Type:	Categorically Exempt
---------------------	----------------------

## **PROJECT DELIVERY MILESTONES**

Phase	Start		E	nd
	Quarter	Calendar Year	Quarter	Calendar Year
Planning/Conceptual Engineering (PLAN)				
Environmental Studies (PA&ED)				
Right of Way				
Design Engineering (PS&E)				
Advertise Construction				
Start Construction (e.g. Award Contract)	Jan-Feb-Mar	2023		
Operations (OP)				
Open for Use			Jan-Feb-Mar	2024
Project Completion (means last eligible expenditure)			Apr-May-Jun	2024

#### **SCHEDULE DETAILS**

Classes will start March 2023 and run through February 2024.

FY of Allocation Action:	FY2022/23	
Project Name:	Bicycle Safety Education and Outreach	
Grant Recipient:	San Francisco Municipal Transportation Agency	

## **FUNDING PLAN - FOR CURRENT REQUEST**

Fund Source	Planned	Programmed	Allocated	Project Total
EP-139: Bicycle Circulation/Safety	\$0	\$110,000	\$0	\$110,000
Phases In Current Request Total:	\$0	\$110,000	\$0	\$110,000

## **COST SUMMARY**

Phase	Total Cost	PROP K - Current Request	Source of Cost Estimate
Planning/Conceptual Engineering	\$0		
Environmental Studies	\$0		
Right of Way	\$0		
Design Engineering	\$0		
Construction	\$110,000	\$110,000	Budget from contractor
Operations	\$0		
Total:	\$110,000	\$110,000	

% Complete of Design:	N/A
As of Date:	N/A
Expected Useful Life:	N/A

## **San Francisco County Transportation Authority** Prop K/Prop AA Allocation Request Form Project Name: Bicycle Safety Education and Outreach

## **MAJOR LINE ITEM BUDGET**

SUMMARY BY MAJOR LINE ITEM (BY AGENCY LA	BOR BY TASK				
Budget Line Item	Item (Quant)	Item (Rate)	Labor (Quant)	Labor (Rate)	Totals
1. Contract					\$ 108,500
Task 1: Bicycle Education Outreach					
Materials & Promotion	1	\$ 1,007			\$ 1,007
Translation Services	1	\$ 302			\$ 302
Outreach	12	\$ 1,834			\$ 22,008
Other Misc Costs	1	\$ 4,914			\$ 4,914
Task 2: Bicycle Safety Education Classes					
Materials & Promotion	1	\$ 2,014			\$ 2,014
Translation Services	1	\$ 503			\$ 503
Adult Learn-to-Ride	7	\$ 2,496			\$ 17,472
Smart City Cycling 1: Classroom	10	\$ 1,410			\$ 14,100
Smart City Cycling 2: Maneuvering	3	\$ 2,245			\$ 6,735
Smart City Cycling 3: Road Practice	3	\$ 2,245			\$ 6,735
Night and All-Weather Biking	4	\$ 1,217			\$ 4,868
Pilot: On-Bike Practice for Adult Beginning Cyclists	3	\$ 2,257			\$ 6,771
Pilot: Sharing City Streets	1	\$ 1,352			\$ 1,352
Freedom From Training Wheels	10	\$ 1,251			\$ 12,510
Program management costs	1	\$ 5,000			\$ 5,000
Task 3: Reporting					
Monthly and Final Reporting	53	\$ 41.7			\$ 2,209
2. SFMTA Support (Contract Award and Oversight)					\$ 1,500
City Attorney			6	\$ 250	\$ 1,500
TOTAL CONSTRUCTION PHASE					\$ 110,000

FY of Allocation Action:	FY2022/23	
Project Name:	Bicycle Safety Education and Outreach	
Grant Recipient:	San Francisco Municipal Transportation Agency	

#### SFCTA RECOMMENDATION

	Resolution Date:		Resolution Number:
\$110,000	Total PROP K Recommended	\$110,000	Total PROP K Requested:

SGA Project Number:		Name:	Bicycle Safety Education and Outreach
Sponsor:	San Francisco Municipal Transportation Agency	Expiration Date:	12/31/2024
Phase:	Construction	Fundshare:	100.0%

#### **Cash Flow Distribution Schedule by Fiscal Year**

Fund Source	FY2022/23	FY2023/24	FY2024/25	FY2025/26	FY2026/27	Total
PROP K EP-139	\$40,000	\$70,000	\$0	\$0	\$0	\$110,000

#### **Deliverables**

- 1. Quarterly Progress Reports (QPRs) shall provide percent complete of the scope of work; description of outreach activities performed that quarter (including those intended to engage traditionally under-represented bicycle communities); and data on the number of classes held, including class type, location, and number of participants; in addition to the requirements described in the Standard Grant Agreement (SGA). See SGA for definitions. QPRs shall also include samples of outreach and class materials.
- 2. Upon SFMTA's approval of contractor outreach plan (anticipated February 2023), including specific dates and locations, SFMTA shall submit the outreach plan.
- 3. Upon project completion (anticipated June 2024), provide copy of program evaluation.

#### **Notes**

1. As a reminder, per the Standard Grant Agreement, all flyers, brochures, posters, websites and other similar materials prepared with Proposition K funding shall comply with the attribution requirements established in the Standard Grant Agreement.

Metric	PROP K	TNC TAX	PROP AA	
Actual Leveraging - Current Request	0%	No TNC TAX	No PROP AA	
Actual Leveraging - This Project	0%	No TNC TAX	No PROP AA	

FY of Allocation Action: FY2022/23	
Project Name: Bicycle Safety Education and Outreach	
Grant Recipient: San Francisco Municipal Transportation Agency	

## **EXPENDITURE PLAN SUMMARY**

Current PROP K Request:	\$110,000
-------------------------	-----------

1) The requested sales tax and/or vehicle registration fee revenues will be used to supplement and under no circumstance replace existing local revenues used for transportation purposes.

Initials of sponsor staff member verifying the above statement:

**JKW** 

## **CONTACT INFORMATION**

	Project Manager	Grants Manager
Name:	John Knox White	Joel C Goldberg
Title:	Planning Programs Manager	Grants Procurement Manager
Phone:	(415) 701-4473	555-5555
Email:	john.knoxwhite@sfmta.com	joel.goldberg@sfmta.com

## For Reference: Attendance at Classes Funded by Previous Grant (September 2020-December 2021)

				English/					
Close Tyre		English/	English/	Spanish/	English/				
Class Type		Cantonese	Spanish	Cantonese	Tagalog				Grand
	English	bilingual	bilingual	trilingual	bilingual	Multilingual	Spanish	Tagalog	Total
Adult Learn to Ride		28	49	12	15				104
Youth Freedom From Training Wheels						193			193
Night and All-Weather Biking	50						2		52
On-Bike Practice for Beginning Adult Cyclists	21		10						31
Smart City Cycling 1: Classroom	186						20	17	223
Smart City Cycling 2: Maneuvering	16		13		14				43
Smart City Cycling 3: Road Practice	7		9		3				19
Sharing City Streets	9								9
Grand Total	289	28	81	12	32	193	22	17	674

FY of Allocation Action: FY2022/23	
Project Name: Beale Street Bikeway and Transit Lane	
Grant Recipient:	San Francisco Municipal Transportation Agency

#### **EXPENDITURE PLAN INFORMATION**

PROP K Expenditure Plans	Bicycle Circulation/Safety	
Current PROP K Request:	\$640,000	
Supervisorial District	District 06	

#### **REQUEST**

#### **Brief Project Description**

Construction phase for a two-way class IV bike facility between Market and Howard Streets and Munionly lanes between Market and Natoma Streets. These improvements will replace the existing interim, quick-build bikeway and transit lane. The project will also include dedicated southbound left turn pockets and signal phases at the intersections of Mission and Beale Streets and Howard and Beale Streets to facilitate bicycle and pedestrian movements.

### **Detailed Scope, Project Benefits and Community Outreach**

The project consists of construction of a two-way class IV bike facility (i.e. on-street bicycle facility that includes a vertical physical barrier between the bikeway and moving traffic) on Beale Street between Market and Howard Streets and a Muni-only lane between Market and Natoma Streets. These improvements will replace the existing interim, quick-build bikeway and transit lane. The project will also include dedicated southbound left turn pockets and signal phases at the intersections of Mission and Beale Streets and Howard and Beale Streets to facilitate the bike and pedestrian movements. The project will construct a protected north-south bikeway that passes near and connects to the new Transbay Transit Center. The improvements will improve cycling comfort and safety while addressing transit issues and accessibility needs. Work will include the following: street markings, signs, raised elements along the bikeway, signal modifications or re-timing, and curb ramps.

This corridor is included in improvements as outlined in the underway South Downtown Design and Activation Plan and Transit Center District Plan (completed in 2009). The South Downtown Design and Activation Plan (web page: https://sfplanning.org/southdowntown) will provide a framework for designing, implementing, and managing the public realm in the emergent neighborhood surrounding the Transbay Terminal and Rincon Hill. One of the opportunities of the South Downtown Design and Activation Plan is to design and implement modern bike facilities within the South Downtown.

During the outreach phase, the project met with property managers, the East Cut Community Benefit District (East Cut CBD), and advocacy organizations including the SF Transit Riders (SFTRs), San Francisco Bicycle Coalition (SFBC), and Walk SF. The Active Beale Street project has received support from SFTRs, SFBC, Walk SF, and the District 6 Supervisor's Office. The project web page

(https://www.sfmta.com/projects/active-beale-street) has been live and the outreach team has canvassed the area to collect feedback and community support for the project, providing information about the project to all project-facing businesses and tenants. On May 16 and 18, 2019, the East Cut CBD, in conjunction with Planning Department, Office of Community Investment and Infrastructure (OCII), Public Works, and SFMTA, hosted open house events that showcased changes to streets within the Transbay Center Development Plan, including Beale Street. The aforementioned agencies have also hosted smaller roundtable meetings with affected property managers. Reponses to the changes from these events have generally been supportive, particularly for the proposed two-way cycle track component of the project. Some of the particular feedback received was to ensure that white and yellow zones were ADA-accessible via curb ramps and support for the bikeway since there aren't many north-south protected bike facilities nearby.

This project was approved by the SFMTA Board on June 16, 2020 via Resolution No. 200616-057. Subsequently, a quick-build transit-only lane between Market Street and Natoma Street was installed in July 2020. In December 2020, an interim, quick-build two-way bikeway between Market and Natoma Streets was installed, using removable, shorter-lifespan materials, such as paint and flexible posts. As part of the quick-build phase, some curb and loading changes were also approved by the City Traffic Engineer via Directive 6351 on January 8, 2021 and the SFMTA Board via Resolution No. 210216-020 on February 16, 2021.

Design is being performed by Public Works and SFMTA to closely coordinate with the Transbay Park project that is being led by Office of Community Investment and Infrastructure (OCII) and Public Works. The cycle track on Beale between Howard and Folsom will be implemented in a subsequent project pending coordination with the adjacent Transbay Park project and developments under OCII. Public Works is designing both the bikeway and the Transbay Park so that the alignments match and create a seamless street experience for people walking or biking.

#### Links:

https://www.sfmta.com/projects/active-beale-street

https://theeastcut.org

https://sfocii.org

## **Project Location**

Beale Street, between Market and Howard Streets (two-way class IV bike facility) and between Market and Natoma Streets (Muni-only lane)

## **Project Phase(s)**

Construction (CON)

## **5YPP/STRATEGIC PLAN INFORMATION**

Type of Project in the Prop K 5YPP/Prop AA Strategic Plan?	
Is requested amount greater than the amount programmed in the relevant 5YPP or Strategic Plan?	
Prop K 5YPP Amount:	\$640,000

FY of Allocation Action:	FY2022/23			
Project Name:	Beale Street Bikeway and Transit Lane			
Grant Recipient:	San Francisco Municipal Transportation Agency			

#### **ENVIRONMENTAL CLEARANCE**

Environmental Type:	Categorically Exempt
---------------------	----------------------

#### PROJECT DELIVERY MILESTONES

Phase	S	tart	End		
	Quarter	Calendar Year	Quarter	Calendar Year	
Planning/Conceptual Engineering (PLAN)	Oct-Nov-Dec	2017	Jul-Aug-Sep	2020	
Environmental Studies (PA&ED)	Oct-Nov-Dec	2017	Jul-Aug-Sep	2020	
Right of Way					
Design Engineering (PS&E)	Jul-Aug-Sep	2020	Oct-Nov-Dec	2022	
Advertise Construction	Oct-Nov-Dec	2022			
Start Construction (e.g. Award Contract)	Apr-May-Jun	2023			
Operations (OP)					
Open for Use			Jul-Aug-Sep	2024	
Project Completion (means last eligible expenditure)			Apr-May-Jun	2024	

#### **SCHEDULE DETAILS**

This project includes needed paving/sewer project scope, including drainage modifications, on Beale Street between Market and Mission Streets.

The project is currently at 95% design and is anticipated to reach 100% PS&E by the end of November 2022.

FY of Allocation Action:	FY2022/23			
Project Name:	Beale Street Bikeway and Transit Lane			
Grant Recipient:	Recipient: San Francisco Municipal Transportation Agency			

## **FUNDING PLAN - FOR CURRENT REQUEST**

Fund Source	Planned	Programmed	Allocated	Project Total
EP-139: Bicycle Circulation/Safety	\$0	\$640,000	\$0	\$640,000
SFPUC Waste Water Enterprise	\$0	\$0	\$45,000	\$45,000
State Highway Users Tax Account (HUTA) gas tax	\$0	\$0	\$430,000	\$430,000
Transbay Community Facilities District	\$0	\$0	\$1,196,181	\$1,196,181
Phases In Current Request Total:	\$0	\$640,000	\$1,671,181	\$2,311,181

## **FUNDING PLAN - ENTIRE PROJECT (ALL PHASES)**

Fund Source	Planned	Programmed	Allocated	Project Total
PROP K	\$0	\$640,000	\$330,000	\$970,000
GO Bond	\$0	\$0	\$240,000	\$240,000
SFPUC Waste Water Enterprise	\$0	\$0	\$45,000	\$45,000
State Highway Users Tax Account (HUTA) gas tax	\$0	\$0	\$430,000	\$430,000
TDA Article 3	\$0	\$0	\$289,440	\$289,440
Transbay Community Facilities District	\$0	\$0	\$1,581,741	\$1,581,741
Funding Plan for Entire Project Total:	\$0	\$640,000	\$2,916,181	\$3,556,181

## **COST SUMMARY**

Phase	Total Cost	PROP K - Current Request	Source of Cost Estimate
Planning/Conceptual Engineering	\$240,000		Actual costs
Environmental Studies	\$0		
Right of Way	\$0		
Design Engineering	\$1,005,000		Actual costs and estimate to complete
Construction	\$2,311,181	\$640,000	Engineer's Estimate at 95%
Operations	\$0		
Total:	\$3,556,181	\$640,000	

% Complete of Design:	95.0%
As of Date:	09/19/2022
Expected Useful Life:	15 Years

## MAJOR LINE ITEM BUDGET

SUMMARY BY MAJOR LINE ITEM (BY AGENCY LABOR BY TASK)										
Budget Line Item		Totals	% of contract		SFPW		SFMTA	SFPUC	С	ontractor
1. Contract										
Task 1: General WI	\$	226,165							\$	226,165
Task 2: Roadway WI	\$	919,378							\$	919,378
Task 3: Sewer (Drainage)	\$	78,225							\$	78,225
Task 4: Electrical WI	\$	120,150							\$	120,150
Task 5: AWSS WI	\$	250,000							\$	250,000
Subtotal	\$	1,593,918							\$	1,593,918
2. Construction										
Management/Support	\$	478,175	30%	\$	393,175	\$	80,000	\$ 5,000		
3. Other Direct Costs										
4. Contingency	\$	239,088	15%	\$	239,088					
TOTAL CONSTRUCTION PHASE	\$	2,311,181		\$	632,263	\$	80,000	\$ 5,000	\$	1,593,918

FY of Allocation Action:	FY2022/23			
Project Name:	Beale Street Bikeway and Transit Lane			
Grant Recipient:	Recipient: San Francisco Municipal Transportation Agency			

#### SFCTA RECOMMENDATION

:	Resolution Date:		Resolution Number:
\$640,000	Total PROP K Recommended	\$640,000	Total PROP K Requested:

SGA Project Number:		Name:	Beale Street Bikeway
Sponsor:	San Francisco Municipal Transportation Agency	Expiration Date:	09/30/2025
Phase:	Construction	Fundshare:	27.69%

#### **Cash Flow Distribution Schedule by Fiscal Year**

Fund Source	FY2022/23	FY2023/24	FY2024/25	FY2025/26	FY2026/27	Total
PROP K EP-139	\$100,000	\$340,000	\$200,000	\$0	\$0	\$640,000

#### **Deliverables**

- 1. Quarterly progress reports (QPRs) shall include % complete to date, photos of work being performed, improvements completed to date, upcoming project milestones (e.g. ground-breaking, ribbon-cutting), and delivery updates including work performed in the prior quarter, work anticipated to be performed in the upcoming quarter, and any issues that may impact delivery, in addition to all other requirements described in the Standard Grant Agreement.
- 2. With the first QPR (due January 2023) Sponsor shall provide 2-3 photos of typical before conditions; with the first quarterly report following initiation of fieldwork Sponsor shall provide a photo documenting compliance with the Prop K attribution requirements as described in the SGA; and on completion of the project Sponsor shall provide 2-3 photos of completed work.

#### **Special Conditions**

1. The Transportation Authority will not reimburse SFMTA for the construction phase until Transportation Authority staff releases the funds (\$640,000) pending receipt of evidence of completion of design (e.g. copy of certifications page or workorder, internal design completion documentation, or similar).

#### **Notes**

1. Reminder: All construction signage, project fact sheets, websites and other similar materials shall comply with the attribution requirements established in the Standard Grant Agreement.

Metric	PROP K	TNC TAX	PROP AA	
Actual Leveraging - Current Request	72.3%	No TNC TAX	No PROP AA	
Actual Leveraging - This Project	72.7%	No TNC TAX	No PROP AA	

FY of Allocation Action:	FY2022/23	
Project Name:	Beale Street Bikeway and Transit Lane	
Grant Recipient: San Francisco Municipal Transportation Agency		

#### **EXPENDITURE PLAN SUMMARY**

Current PROP K Request:	\$640,000
-------------------------	-----------

1) The requested sales tax and/or vehicle registration fee revenues will be used to supplement and under no circumstance replace existing local revenues used for transportation purposes.

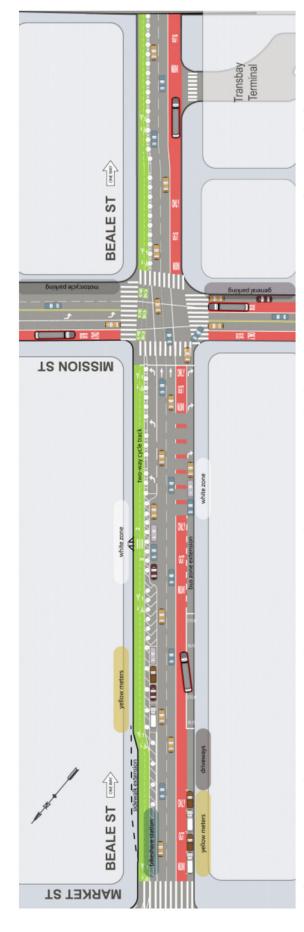
Initials of sponsor staff member verifying the above statement:

EC

#### **CONTACT INFORMATION**

	Project Manager	Grants Manager
Name:	Elizabeth Chen	Joel C Goldberg
Title:	Assistant Engineer	Grants Procurement Manager
Phone:	(415) 646-2328	555-5555
Email:	elizabeth.chen@sfmta.com	joel.goldberg@sfmta.com

# Market to Natoma streets



Above: Beale Street with proposed transit-only lane, two-way cycle track between Market and Natoma.

# Natoma to Folsom streets



Above: Beale Street with proposed two-way cycle track and sidewalk extensions between Natoma and Folsom streets.

FY of Allocation Action:	FY2022/23	
Project Name:	Brotherhood Way Safety and Circulation Plan	
Grant Recipient: San Francisco County Transportation Authority		

#### **EXPENDITURE PLAN INFORMATION**

PROP K Expenditure Plans Transportation/Land Use Coordination		
Current PROP K Request:	\$175,516	
Supervisorial Districts	District 07, District 11	

#### **REQUEST**

#### **Brief Project Description**

This community driven planning process will develop concepts and conceptual designs for transportation improvements in the area of Southwestern San Francisco bounded roughly by CA-1, Randolph St, and I-280. Study goals include increasing safety, connectivity, and circulation within the project area. The study will begin with a needs analysis, develop concepts to address needs, and refine concepts with community input and technical analysis. Community engagement will stretch across the life of the study and a Community Working Group and Technical Advisory Committee will be formed to guide all study tasks.

#### **Detailed Scope, Project Benefits and Community Outreach**

#### Task 01: Project Administration

The SFCTA will manage and administer the grant project according to the Grant Application Guidelines, Regional Planning Handbook, and the executed grant contract between Caltrans and the SFCTA. The SFCTA will hold a telephone or web conference kick-off meeting with Caltrans key city partners to discuss grant procedures and project expectations including invoicing, quarterly reporting, and other relevant project information. A meeting summary will be documented.

#### Task 01 Deliverables

- Project kickoff meeting notes
- Quarterly invoicing
- Progress reports

#### **Task 02: Consultant Procurement**

The SFCTA will procure a consultant consistent with state and federal requirements, and according to the Local Assistance Procedures for procuring non-architectural and engineering consultants, the Grant Application Guidelines, Regional Planning Handbook, and the executed grant contract with Caltrans. The TA will produce a Request for Proposals (RFP) to select a consultant team that will support data collection, analysis, public engagement, and report development for the Brotherhood Way Safety and Circulation Plan. The RFP may contain a disadvantaged business requirement consistent with Caltrans and SFCTA policy and the executed grant contract. Upon completion of this

task, and submitted with the quarterly report, the SFCTA will submit copies of the procurement procedures, the final RFP, project consultant contract, and any amendments to the contract.

#### Task 02 Deliverables

- Copy of SFCTA procurement procedures
- Copy of the RFP
- Copy of the executed contract between consultant and grantee
- · Copies of all amendments to the consultant contract

#### Task 03: Goals, Gaps, and Opportunities

Task 03 will include a review of past studies to document established goals, transportation gaps, barriers, and needs. Past studies may include the 2009 SFMTA Bike Plan, 2011 Daly City BART station access plan, 2019 San Francisco Public Works Oceanview Library Feasibility Report, and ConnectSF long range planning effort. This review will define the project goals, transportation needs, and challenges that will be used to develop street design and circulation alternatives in the study area. Through the review of existing plans and studies, this task will also document existing qualitative and quantitative multimodal travel data within the study area. For an initial high-level understanding of travel conditions, San Francisco's Travel Demand Model (SF-CHAMP) may be used to document travel patterns, where available. As a corridor on the High Injury Network, Vision Zero crash data and SFMTA's Muni Equity Strategy will also be referenced. The stated goals defined in this task will shape a set of evaluation criteria that will be used to evaluate design alternatives. Key remaining gaps and opportunity areas will be identified for subsequent data collection and concept development. Task 03 Deliverables

- · Review of existing reports and data
- Guiding principles and evaluation metrics memo
- Study Goals, Existing Data Gaps, and Preliminary Opportunities Memo

#### **Task 04: Existing Conditions**

Task 04 will build on Task 03 deliverables to address data gaps and develop an Existing Conditions report. The study team will conduct a site visit which may include partner agencies and community representatives. The site visit will be used to understand travel conditions, opportunities, challenges, desire lines, and informal travel paths to supplement quantitative data collection and guide the alternatives development in Task 05. The study team will then develop and execute a data collection plan to fill gaps identified in Task 03. This task will include the collection of multimodal traffic counts, turning movements, and vehicle speeds at key intersections during a typical representative weekday and weekend period. The first phase of task 07, Public Outreach, will happen concurrently with Task 04. The study team will collect information about community and visitor travel needs, including perceived conflict areas, connectivity gaps, and transportation opportunities. Task 03 deliverables will be summarized alongside new quantitative and qualitative data in an Existing Conditions Report. This report will document goals, opportunities, travel patterns, network gaps, circulation needs, safety challenges, and street design requirements.

#### Task 04 Deliverables

- Data collection plan
- Data summary tables
- Draft and final Existing Conditions Report

#### **Task 05: Alternatives Development**

Task 05 will build on the Existing Conditions Report, data collection, and initial outreach round to

develop up to three concept alternatives to bring to the public and Advisory Committees (Task 08) for feedback. The Technical Advisory Committee (made up of Caltrans and agency partners) will be consulted throughout the concept development process to ensure the final design alternatives meet local and state design requirements, as applicable.

Concepts will encompass the full study area and may include intersection reconfigurations, pedestrian and bicycle network improvements, complete street treatments, and overall connectivity improvements. Concepts will be documented in a reader-friendly format which includes circulation diagrams, opportunities, and challenges. Each concept will be evaluated at a high level for conversational purposes and to ensure that they meet the travel and circulation needs of the area. This evaluation could include microsimulation analysis, level of effort for various components, and high-level cost estimates in addition to matrices which describe the benefits and drawbacks of each alternative for a variety of metrics. Materials will be developed with information about land uses surrounding Brotherhood Way and Alemany Boulevard, and the potential effects of transportation alternatives on surrounding areas.

Opportunities for phased implementation will be considered during alternative development, with opportunities for near- to medium-term improvements highlighted alongside longer-term investments. Alternatives will be developed through an iterative process which includes a workshop with partner agencies to develop initial concepts. Priority will be placed on descriptive materials that are easy to understand in multiple outreach formats including online, print, and interactive meetings. Each concept will be paired with a fact sheet to highlight the main elements, benefits, impacts on goals, and constraints of the design.

#### Task 05 deliverables

· Draft concept designs

#### Task 06: Alternatives Evaluation and Recommendation

Task 06 will consolidate feedback from public outreach and concept performance based on goals and metrics developed in Task 03 and develop up to two alternative concepts for final evaluation, ultimately leading to a recommendation. The two concepts developed in this task will be based on the original three concepts, revised to reflect learnings from outreach and evaluation. Once developed, these two concepts will be evaluated and shared with the project advisory committees alongside a description of changes, how the revised designs address outreach findings, expected performance, and planning level cost estimates. A circulation simulation will be conducted for the final plans to understand likely future conditions. At the end of this task a recommended design will be selected for a final round of outreach and inclusion in the final report.

#### Task 06 deliverables

Alternatives Evaluation Memo

#### Task 07: Public Outreach

Prior to conducting outreach, an outreach plan will be developed to identify outreach goals and audiences. The plan will define an outreach schedule, methods to promote participation and awareness of the project, and methods to reach key communities/community groups that may be most impacted. A broad list of Community Based Organizations (CBOs) will be developed and used to reach disadvantaged communities and underserved groups.

Public Outreach will span across most of the project tasks and will be organized into three rounds:

 Round 1 will focus on collecting input to guide the development study goals, neighborhood needs, concept evaluation framework, and design alternatives

- Round 2 will seek input on proposed alternatives to lead to an ultimate design and phasing recommendations
- Round 3 will share the recommended design, draft implementation and funding plans, and final report

Round 1 outreach may include a combination of CBO meetings, an online survey, town hall, and interactive mapping activity to confirm travel needs and barriers identified in task 03, understand specific multimodal challenges, and any needs that may not have been identified to date. This information will be used to guide the design alternatives from a multimodal and overall connectivity perspective. Round 2 outreach may include online and in-person town halls, community popups, meetings with CBOs and community groups, or online surveys. In this round, alternatives will be presented alongside benefits, constraints, and expected performance according to established goals and metrics. This round will seek to understand community preferences and feedback on the three developed alternatives, with specific guidance on needed revisions and concerns to be addressed in task 06. Round 3 will conclude the project and use a combination of in-person meetings, town halls, and digital communications to report back learnings from outreach, evaluation process, a design recommendation, planning level costs, funding plan, and next steps.

All surveys, workshops, materials, and focus groups will be available in-languages English, Spanish, and Chinese. Special efforts will be made to engage disadvantaged communities to determine landuse priorities for any land made available by road realignments. Outreach participants will be surveyed to understand the effectiveness of outreach activities. The outreach process, participation, takeaways, learnings, and effectiveness will be documented in an Outreach Report.

#### Task 07 Deliverables

- Draft and final outreach plan
- Outreach materials

#### **Task 08: Advisory Committees**

Advisory committees are a critical component of the project process. Committees bring together agency partners, key stakeholders, and members of the community to guide the development of concepts, support outreach, and identify a recommendation. The project would include a technical advisory committee made up of agency partners and a community working group made up of community leaders, CBOs, and advocacy groups.

**Technical Advisory Committee** 

The SFCTA will establish a Technical Advisory Committee (TAC) to provide input throughout the project including the existing conditions, outreach approach, alternatives development, and evaluation. The TAC will meet quarterly and at key project milestones. It will include representatives from Caltrans, city departments, and transportation agencies. The project team will work closely with the TAC to guide the development of design concepts, ensure alignment with existing projects and long-range plans, and to identify opportunities to expand community outreach across the city, particularly in historically underserved communities.

The Technical Advisory Committee may include representatives from:

- Caltrans
- San Francisco Municipal Transportation Agency
- San Francisco Planning Department
- San Francisco Public Library
- San Francisco Recreation and Park Department

San Francisco Department of Public Works

#### Community Working Group

The SFCTA will also convene a Community Working Group (CWG). The project team will work closely with the CWG to ensure community voices are engaged throughout the study. The CWG will be especially active in identifying strategies for other outreach activities, ensuring representation of historically underserved communities, and providing feedback and guidance in the development of initial design alternatives in Task 05. CWG meetings will occur at key project milestones. The CWG may include representatives from:

- Merced Triangle Neighborhood Association
- Sisterhood Gardens
- OMI Community Collaborative
- SF Parks Alliance
- SF Bicycle coalition
- WalkSF
- Mayor's Office on Disability
- Senior and Disability Action

#### Task 08 Deliverables

- Agendas
- Presentation materials
- · Meeting notes
- List of attendees
- Action items for each Advisory Committee meeting

#### Task 09: Draft and Final Plan

A draft and final plan will document the study process, all previous deliverables, and final recommendations. The plan will develop a funding and implementation plan which identifies lead agencies for subsequent tasks, potential funding sources, how communities will be involved in subsequent project development and, where possible, additional information to streamline the implementation process. The draft plan will be presented to the CAC, TAC, and broadly released for review and feedback; all comments will be documented. Using the comments on the draft plan, a final plan will be prepared. A final slide deck will be created to accompany the Final Plan for the purposes of the project approval presentations and relevant outreach. The plan will be presented to the San Francisco County Transportation Authority Board for approval.

Task 09 Deliverables

- Draft Plan
- Public Review List of Comments
- Final Plan and Summary of Next Steps
- Board Presentation Materials
- Meeting Minutes with Board Acceptance/Approval

#### **Project Location**

Southwestern San Francisco. The area roughly bounded by Randolph St, Orizaba, US-1, and I-280

#### **Project Phase(s)**

## **5YPP/STRATEGIC PLAN INFORMATION**

Type of Project in the Prop K 5YPP/Prop AA Strategic Plan?	
Is requested amount greater than the amount programmed in the relevant 5YPP or Strategic Plan?	
Prop K 5YPP Amount:	\$175,516

FY of Allocation Action:	FY2022/23
Project Name:	Brotherhood Way Safety and Circulation Plan
Grant Recipient: San Francisco County Transportation Authority	

#### **ENVIRONMENTAL CLEARANCE**

Environmental Type:	Categorically Exempt
---------------------	----------------------

#### PROJECT DELIVERY MILESTONES

Phase	Start		End	
	Quarter	Calendar Year	Quarter	Calendar Year
Planning/Conceptual Engineering (PLAN)	Oct-Nov-Dec	2022	Jan-Feb-Mar	2025
Environmental Studies (PA&ED)				
Right of Way				
Design Engineering (PS&E)				
Advertise Construction				
Start Construction (e.g. Award Contract)				
Operations (OP)				
Open for Use				
Project Completion (means last eligible expenditure)			Apr-May-Jun	2025

#### **SCHEDULE DETAILS**

- Task 1 Project Administration: November 2022 February 2025
- Task 2 Consultant Procurement: December 2022 February 2023
- Task 3 Goals, Gaps, and Opportunities: March 2023 May 2023
- Task 4 Existing Conditions: May 2023 October 2023
- Task 5 Alternatives Development: August 2023 January 2024
- Task 6 Alternatives Evaluation and Recommendation: January 2024 June 2024
- Task 7 Public Outreach: March 2023 October 2024
- Task 8 Advisory Committees: March 2023 August 2024
- Task 9 Draft and Final Plan: June 2024 February 2025

FY of Allocation Action:	FY2022/23	
Project Name:	me: Brotherhood Way Safety and Circulation Plan	
Grant Recipient: San Francisco County Transportation Authority		

### **FUNDING PLAN - FOR CURRENT REQUEST**

Fund Source	Planned	Programmed	Allocated	Project Total
EP-144: Transportation/Land Use Coordination	\$175,516	\$0	\$0	\$175,516
Caltrans Planning Grant	\$0	\$641,812	\$0	\$641,812
Phases In Current Request Total:	\$175,516	\$641,812	\$0	\$817,328

## **COST SUMMARY**

Phase	Total Cost	PROP K - Current Request	Source of Cost Estimate
Planning/Conceptual Engineering	\$817,328	\$175,516	based on previous similar studies
Environmental Studies	\$0		
Right of Way	\$0		
Design Engineering	\$0		
Construction	\$0		
Operations	\$0		
Total:	\$817,328	\$175,516	

% Complete of Design:	N/A
As of Date:	N/A
Expected Useful Life:	N/A

FY of Allocation Action:	FY2022/23
Project Name: Brotherhood Way Safety and Circulation Plan	
Grant Recipient: San Francisco County Transportation Authority	

#### SFCTA RECOMMENDATION

Resolution Number:		Resolution Date:	
Total PROP K Requested:	\$175,516	Total PROP K Recommended	\$175,516

SGA Project Number:		Name:	Brotherhood Way Safety and Circulation Plan
Sponsor:	San Francisco County Transportation Authority	Expiration Date:	09/30/2025
Phase:	Planning/Conceptual Engineering	Fundshare:	21.5%

#### **Cash Flow Distribution Schedule by Fiscal Year**

Fund Source	FY2022/23	FY2023/24	FY2024/25	FY2025/26	FY2026/27	Total
PROP K EP-101	\$29,916	\$121,957	\$23,643	\$0	\$0	\$175,516

#### **Deliverables**

- 1. Task 1: Quarterly progress reports (QPRs) shall include % complete of the funded phase, % complete by task, work performed in the prior quarter including a summary of outreach performed and a summary of feedback received. work anticipated to be performed in the upcoming quarter, and any issues that may impact schedule, in addition to all other requirements described in the Standard Grant Agreement.
- 2. Task 2: Upon execution of agreement with consultant, provide consultant scope of work.
- 3. Task 3: Upon completion, provide draft and final Guiding Principles and Evaluation Metrics memo and Study Goals, Existing Data Gaps, and Preliminary Opportunities memo.
- 4. Task 4: Upon completion, provide draft and final Existing Conditions report.
- 5. Task 5: Upon completion, provide draft concept designs.
- 6. Task 6: Upon completion, provide draft and final Alternative Evaluation memo.
- 7. Task 7: Upon completion, provide draft and final Outreach Plan and outreach materials.
- 8. Task 8: Upon completion, provide summary of feedback received and findings.
- 9. Task 9: Upon completion, provide draft and final Safety and Circulation Plan.

#### **Special Conditions**

1. The SFCTA staff shall present a final Safety and Circulation Plan to the Board for approval.

Metric	PROP K	TNC TAX	PROP AA
Actual Leveraging - Current Request	78.5%	No TNC TAX	No PROP AA
Actual Leveraging - This Project	78.5%	No TNC TAX	No PROP AA

FY of Allocation Action:	FY2022/23
Project Name: Brotherhood Way Safety and Circulation Plan	
Grant Recipient: San Francisco County Transportation Authority	

#### **EXPENDITURE PLAN SUMMARY**

Current PROP K Request:	\$175,516
	i l

1) The requested sales tax and/or vehicle registration fee revenues will be used to supplement and under no circumstance replace existing local revenues used for transportation purposes.

Initials of sponsor staff member verifying the above statement:

#### **CONTACT INFORMATION**

	Project Manager	Grants Manager
Name:	David Long	Anna LaForte
Title:	Planner	Deputy Director for Policy & Programming
Phone:	(415) 593-1669	(415) 522-4805
Email:	david.long@sfcta.org	anna.laforte@sfcta.org

California De	partment of	Transportation
---------------	-------------	----------------

## Sustainable Transportation Planning Grant Program SCHEDULE

Project Title	Brotherhood Way Safety and Circulation Plan
Organization	San Francisco County Transportation Authority

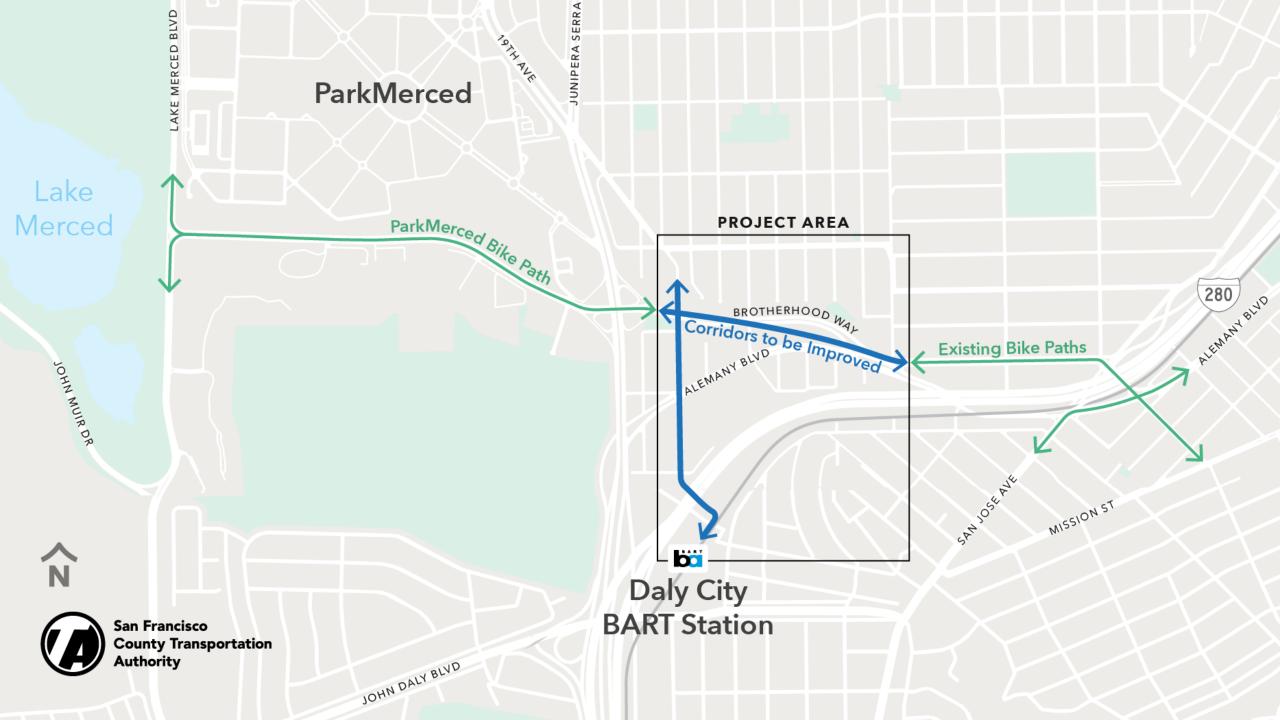
						FY 2	022	/23					FY 2023/24							FY 2024/25																
Task #	Task Title	J	A S	0	N	D	J	F	M	A	M	J	J	A	s	0	N	D	J	F	M	A	M	J	J	<b>A</b> :	s	0	N	D	J	F 1	M .	A	M	J
01	Project Administration																																			
02	Consultant Procurement																																			
03	Opportunities																																			
04	Existing Conditions																																			
05	Alternatives Development																	,																		
06	Alternatives Evaluation and Recommendation																				,															
07	Public Outreach																,	,									·									
08	Advisory Committees																																			
09	Draft and Final Plan																										,		,							

#### **MAJOR LINE ITEM BUDGET**

BUDGET SUMMARY	BUDGET SUMMARY																	
Agency		k 1 - Project ministration	(	Task 2 - Consultant rocurement		Task 3 - pals, Gaps, and pportunities		Task 4 - Existing Conditions		Task 5 - Alternatives Development		Task 6 - Alternatives Evaluation and ecommendation		sk 7 - Public Outreach	Task 8 - Advisory ommittees	_	isk 9 - Draft d Final Plan	Total
SF Planning	\$	-	\$	-	\$	-	\$	1,814.48	\$	1,814.48	\$	-	\$	6,577.49	\$ -	\$	-	\$ 10,206
SFMTA	\$	-	\$	-	\$	-	\$	1,420.88	\$	1,420.88	\$	-	\$	6,233.00	\$ -	\$	-	\$ 9,075
SFCTA	\$	11,598.28	\$	11,424.29	\$	15,939.32	\$	26,364.22	\$	51,757.49	\$	52,863.40	\$	69,856.16	\$ 30,104.52	\$	45,899.26	\$ 315,807
Consultant	\$	-	\$	-	\$	14,080.00	\$	86,680.00	\$	115,280.00	\$	88,000.00	\$	161,480.00	\$ 16,720.00	\$	-	\$ 482,240
Other Direct Costs *	\$	-	\$	-	\$	-	\$	-	\$	-	\$	-	\$	-	\$ -	\$	-	\$ -
Total	\$	11,598	\$	11,424	\$	30,019	\$	116,280	\$	170,273	\$	140,863	\$	244,147	\$ 46,825	\$	45,899	\$ 817,328

<sup>\*</sup> Direct Costs include mailing, reproduction costs room rental fees.

DETAILED LABOR COST ESTIMATE - BY AGENCY												
SFMTA	Hours	Base Hourly Rate	Overhead Multiplier	Fully Burdened Hourly Cost	FTE		Total					
Public Relations Officer	20	\$ 62.42	2.15	\$ 134.04	0.01	\$	2,681					
Transportation Planner III	36	\$ 63.59	2.79	\$ 177.61	0.02	\$	6,394					
Total	56.00				0.03	\$	9,075					
SF Planning	Hours	Base Hourly Rate	Overhead Multiplier	Fully Burdened Hourly Cost	FTE		Total					
5289 Planner (Senior)	45	\$ 67.26	3.37	\$ 226.81	0.02	\$	10,206					
Total	45.00				0.02	\$	10,206					
				•								
SFCTA	Hours	Base Hourly Rate	Overhead Multiplier	Fully Burdened Hourly Cost	FTE		Total					
Tansportation Planner	895	\$ 57.88	2.69	\$ 155.88	0.43	\$	139,513					
Planning Intern	188	\$ 28.00	2.69	\$ 75.41	0.09	\$	14,177					
Deputy Director of Planning	92	\$ 106.56	2.69	\$ 287.00	0.04	\$	26,404					
Principal Planner	214	\$ 77.85	2.69	\$ 209.65	0.10	\$	44,865					
Senior Modeler	115	\$ 74.08	2.69	\$ 199.52	0.06	\$	22,945					
Communications Manager	77	\$ 60.30	2.69	\$ 162.40	0.04	\$	12,505					
Director of Communications	57	\$ 95.43	2.69	\$ 257.02	0.03	\$	14,650					
Senior Graphic Designer	80	\$ 52.58	2.69	\$ 141.61	0.04	\$	11,329					
Deputy Director of Capital Projects	22	\$ 123.00	2.69	\$ 331.26	0.01	\$	7,288					
Senior Engineer	105	\$ 78.26	2.69	\$ 210.78	0.05	\$	22,132					
Total	1845.00				0.89	\$	315,807					
Consultant	Hours	Base Hourly Rate	Overhead Multiplier	Fully Burdened Hourly Cost	FTE		Total					
Consultant	1732			200		\$	482,240					
Total						\$	482,240					



# 2019 Prop K 5-Year Project List (FY 2019/20 - FY 2023/24) Transportation/Land Use Coordination (EP 44) Programming and Allocations to Date

Pending November 15, 2022 Board

		Ty.	2						
Agency	Project Name	Phase	Status	2019/20	2020/21	2021/22	2022/23	2023/24	Total
Carry For	ward From 2014 5YPP								
Any Eligible	NTIP Planning	PLAN/CER	Programmed						\$0
One Bay	Area Grant (OBAG) / Housing Incentive Program (HIP) Match								
SFPW, SFMTA	Better Market Street (OBAG 2 Match)	Any	Programmed						\$0
SFPW	Better Market Street - 5th to 8th Streets	CON	Allocated		\$1,250,000				\$1,250,000
Any Eligible	OBAG Local Match (Cycle 3 Match)	Any	Programmed				\$1,250,000		\$1,250,000
Any Eligible	Housing Incentive Pool Local Match	Any	Programmed				\$550,000		\$550,000
Neighbor	hood Transportation Planning/Transit Oriented Development (T		3						
SFCTA	NTIP Program Support	PLAN/ CER	Appropriated	\$100,000					\$100,000
SFMTA, SFCTA	NTIP Program Support	PLAN/ CER	Programmed						\$0
SFMTA, SFCTA	NTIP Program Support	PLAN/ CER	Programmed						\$0
SFCTA	NTIP Program Support	PLAN/ CER	Appropriated		\$100,000				\$100,000
SFMTA	NTIP Program Support	PLAN/ CER	Allocated			\$100,000			\$100,000
SFCTA	NTIP Program Support	PLAN/ CER	Appropriated			\$100,000			\$100,000
SFMTA	NTIP Program Support	PLAN/ CER	Allocated			\$50,000			\$50,000
SFCTA	NTIP Program Support	PLAN/ CER	Appropriated				\$100,000		\$100,000
SFMTA, SFCTA	NTIP Program Support	PLAN/ CER	Programmed					\$100,000	\$100,000
Any Eligible	NTIP Planning Placeholder  1, 2, 4, 5, 7, 9, 10, 11, 12, 13	PLAN/ CER	Programmed			\$16,000			\$16,000
SFCTA	District 1 Multimodal Transportation Study [NTIP 13 Planning]	PLAN/ CER	Appropriated				\$300,000		\$300,000
SFCTA	Slow Duboce Triangle Study [NTIP Planning] 12	PLAN/ CER	Appropriated				\$7,000		\$7,000
SFCTA	Ocean Avenue Action Plan [NTIP Planning] 11	PLAN/ CER	Appropriated			\$275,000			\$275,000
SFCTA	Golden Gate Park Sustainable Travel Study [NTIP Planning] 5	PLAN/ CER	Appropriated		\$60,000				\$60,000
SFMTA	Alemany Corridor Safety [NTIP Planning] 1	PLAN/ CER	Allocated	\$100,000					\$100,000
SFCTA	District 4 Mobility Improvements Study [NTIP Planning] 1	PLAN/ CER	Appropriated	\$100,000					\$100,000
SFCTA	District 4 Mobility Improvements Study - Additional Funds 7 [NTIP Planning]	PLAN/ CER	Allocated		\$60,000				\$60,000

#### 2019 Prop K 5-Year Project List (FY 2019/20 - FY 2023/24) Transportation/Land Use Coordination (EP 44) Programming and Allocations to Date

Pending November 15, 2022 Board

			Phase         Status         Fiscal Year           PLAN/ CER         Appropriated         \$49,724							
Agency	Project Name		Phase	Status	2019/20	2020/21	2021/22	2022/23	2023/24	Total
SFCTA	Octavia Boulevard Circulation and Accessibility Study Update [NTIP Planning]	2	PLAN/ CER	Appropriated	\$49,724					\$49,724
SFMTA	Octavia Boulevard Circulation and Accessibility Study Update [NTIP Planning]	2	PLAN/ CER	Allocated	\$50,276					\$50,276
SFCTA	Alemany Realignment Study [NTIP Planning]	4	PLAN/ CER	Appropriated	\$80,875					\$80,875
SFMTA	Alemany Realignment Study [NTIP Planning]	4	PLAN/ CER	Allocated	\$19,125					\$19,125
SFCTA	District 10 15-Third Street Bus Study [NTIP Planning]	4	PLAN/ CER	Appropriated	\$30,000					\$30,000
SFCTA	Treasure Island Supplemental Transportation Study [NTIP Planning]	9	PLAN/ CER	Appropriated			\$100,000			\$100,000
Any Eligible	NTIP Capital Placeholder	7, 10	PS&E, CON	Programmed			\$840,000			\$840,000
Any Eligible	Planning Grant Match (e.g. Caltrans Planning Grants)	3, 8	PLAN/ CER	Programmed						\$0
SFMTA	Hyde Street Safety	3	PLAN/ CER	Allocated	\$80,000					\$80,000
Any Eligible	Planning Grant Match (e.g. Caltrans Planning Grants)	6, 8	PLAN/ CER	Programmed						\$0
SFMTA	Visitacion Valley Community Based Transportation Plan	6	PLAN/ CER	Allocated		\$45,651				\$45,651
SFMTA	Active Communities Plan	8	PLAN/ CER	Allocated			\$249,148			\$249,148
Any Eligible	Planning Grant Match (e.g. Caltrans Planning Grants)	10, 14	PLAN/ CER	Programmed			\$0			\$0
Any Eligible	Planning Grant Match (e.g. Caltrans Planning Grants)	10, 14	PLAN/ CER	Programmed				\$124,484		\$124,484
SFCTA	Brotherhood Safety and Circulation Plan	14	PLAN/ CER	Pending				\$175,516		
Any Eligible	Planning Grant Match (e.g. Caltrans Planning Grants)	10	PLAN/ CER	Programmed					\$150,000	\$150,000
Any Eligible	Regional Priority Areas Planning Local Match (e.g. PDA Planning)	10	PLAN/ CER	Programmed			\$150,000			\$150,000
Any Eligible	Regional Priority Areas Planning Local Match (e.g. PDA Planning)		PLAN/ CER	Programmed				\$200,000		\$200,000
		\$610,000	\$1,515,651	\$1,880,148	\$2,707,000	\$250,000	\$6,962,799			
		\$610,000	\$1,515,651	\$874,148	\$582,516	\$0	\$3,582,315			
		\$0	\$0	\$1,006,000	\$2,124,484	\$250,000	\$3,380,484			
		\$610,000	\$1,515,651							
	Total Programmed in 2021 Strategic Plan						\$2,337,148	\$2,250,000	\$250,000	\$6,962,799
				obligated Funds	, a	, a .	\$0	\$11,100	\$0	\$11,100
	Cumulat	ive Kema	\$0	\$0	\$457,000	\$11,100	\$11,100	\$11,100		

Pending Allocation/Appropriation

Board Approved Allocation/Appropriation

#### 2019 Prop K 5-Year Project List (FY 2019/20 - FY 2023/24)

#### Transportation/Land Use Coordination (EP 44)

#### Programming and Allocations to Date

Pending November 15, 2022 Board

Agency	Project Name	Phase	Status	2019/20	2020/21	2021/22	2022/23	2023/24	Total

#### **FOOTNOTES:**

<sup>1</sup> 5YPP amendment to fund two NTIP Planning projects (Resolution 2020-009, 9/24/2019).

NTIP Planning (carryover funds): Reduced from \$88,000 to \$0 in Fiscal Year 2019/20.

NTIP Planning Placeholder: Reduced from \$1,100,000 to \$988,000 in Fiscal Year 2019/20.

Alemany Corridor Safety [NTIP Planning]: Added project with \$100,000 in Fiscal Year 2019/20 for planning.

District 4 Mobility Improvements Study [NTIP Planning]: Added project with \$100,000 in Fiscal Year 2019/20 for planning.

<sup>2</sup> 5YPP amendment to fund two NTIP Planning projects (Resolution 2020-014, 10/22/2019).

NTIP Planning Placeholder: Reduced from \$988,000 to \$888,000 in Fiscal Year 2019/20.

Octavia Boulevard Circulation and Accessibility Study Update [NTIP Planning]: Added project with \$100,000 in Fiscal Year 2019/20 for planning.

<sup>3</sup> 5YPP amendment to fund Hyde Street Safety (Resolution 2020-016, 11/19/2019).

Planning Grant Match (e.g. Caltrans Planning Grants): Reduced from \$150,000 to \$70,000 in Fiscal Year 2019/20

Hyde Street Safety: Added project with \$80,000 in Fiscal Year 2019/20 for planning.

<sup>4</sup> 5YPP amendment to fund two NTIP Planning projects (Resolution 2020-020, 12/17/2019).

NTIP Planning Placeholder: Reduced from \$888,000 to \$758,000 in Fiscal Year 2019/20.

Alemany Realignment Study [NTIP Planning]: Added project with \$100,000 in Fiscal Year 2019/20 for planning.

District 10 15-Third Street Bus Study [NTIP Planning]: Added project with \$30,000 in Fiscal Year 2019/20 for planning.

<sup>5</sup> 5YPP amendment to fund Golden Gate Park Sustainable Travel Study [NTIP Planning] (Resolution 2021-009, 9/22/2020).

NTIP Planning Placeholder: Reduced from \$758,000 to \$696,475 in Fiscal Year 2019/20.

Golden Gate Park Sustainable Travel Study [NTIP Planning]: Added project with \$60,000 in planning funds in Fiscal Year 2020/21.

<sup>6</sup> 5YPP amendment to fund Visitacion Valley Community Based Transportation Plan [Planning Grant Match] (Resolution 2021-020, 11/17/2020).

Planning Grant Match Placeholder: Reduced from \$150,000 to \$104,349 in Fiscal Year 2020/21.

Visitacion Valley Community Based Transportation Plan [Planning Grant Match]: Added project with \$45,651 in planning funds in Fiscal Year 2020/21.

<sup>7</sup> 5YPP amendment to fund District 4 Mobility Improvements Study Additional Funds [NTIP Planning] (Resolution 2021-029, 2/23/2021).

NTIP Capital Placeholder: Reduced from \$900,000 to \$840,000 in Fiscal Year 2019/20.

District 4 Mobility Improvements Study - Additional Funds [NTIP Planning]: Added project with \$60,000 in Fiscal Year 2020/21.

<sup>8</sup> 5YPP amendment to fund Active Communities Plan [Planning Grant Match] (Resolution 2022-006, 09/28/21).

Planning Grant Match Placeholder: Reduced from \$70,000 to \$0 in Fiscal Year 2019/20 and from \$104,349 to \$0 in Fiscal Year 2020/21.

Cumulative Remaining Programming Capacity Reduced by \$74,799 to \$0.

Active Communities Plan: Added project with \$249,148 in Fiscal Year 2021/22 for planning.

<sup>9</sup> 5YPP amendment to fund Treasure Island Supplemental Transportation Study [NTIP Planning] (Resolution 2022-011, 10/26/2021).

NTIP Planning Placeholder: Reduced from \$698,000 to \$598,000 in Fiscal Year 2019/20.

Treasure Island Supplemental Transportation Study [NTIP Planning]: Added project with \$100,000 in planning funds in Fiscal Year 2021/22.

- 10 2021 Strategic Plan Update and corresponding 5YPP amendment to delay programming and/or cash flow to reflect current project delivery schedules (Resolution 22-016, 12/7/2021).
- <sup>11</sup> 5YPP amendment to fund Ocean Avenue Action Plan [NTIP Planning] (Resolution 2022-017, 12/7/2021).

NTIP Planning Placeholder: Reduced from \$598,000 to \$323,000 in Fiscal Year 2021/22.

## 2019 Prop K 5-Year Project List (FY 2019/20 - FY 2023/24)

## Transportation/Land Use Coordination (EP 44) Programming and Allocations to Date

#### Danding Massaches 15, 2022 Based

Pending November 15, 2022 Board

Agency	Project Name	Phase	Status	2019/20	2020/21	2021/22	2022/23	2023/24	Total

Ocean Avenue Action Plan [NTIP Planning]: Added project with \$275,000 in planning funds in Fiscal Year 2021/22.

- <sup>12</sup> 5YPP amendment to fund Slow Duboce Triangle Study [NTIP Planning] (Resolution 2023-004, 7/26/2022).
  NTIP Planning Placeholder: Reduced from \$323,000 to \$316,000 in Fiscal Year 2022/23.
  - Slow Duboce Triangle Study [NTIP Planning]: Added project with \$7,000 in planning funds in Fiscal Year 2022/23.
- <sup>13</sup> 5YPP amendment to fund District 1 Multimodal Transportation Study [NTIP Planning] (Resolution 2023-004, 7/26/2022).
  NTIP Planning Placeholder: Reduced from \$316,000 to \$16,000 in Fiscal Year 2022/23.
  - District 1 Multimodal Transportation Study [NTIP Planning]: Added project with \$300,000 in planning funds in Fiscal Year 2022/23.
- <sup>14</sup> 5YPP amendment to fund Brotherhood Way Safety and Circulation Plan (Resolution 2023-XX, 11/18/2022).
  - Planning Grant Match (e.g. Caltrans Planning Grants): Reduced from \$150,000 to \$0 in Fiscal Year 2021/2022.
  - Planning Grant Match (e.g. Caltrans Planning Grants): Reduced from \$150,000 to \$124,484 in Fiscal Year 2022/2023.
  - Brotherhood Way Safety and Circulation Plan: Added project with \$175,516 in planning funds in Fiscal Year 2022/23.



BD110822

**RESOLUTION NO. 22-17** 

RESOLUTION ALLOCATING \$790,000 IN PROP K SALES TAX FUNDS AND APPROPRIATING \$175,516, WITH CONDITIONS, FOR THREE REQUESTS

WHEREAS, The Transportation Authority received five requests for a total of \$1,117,254 in Prop K local transportation sales tax funds, as summarized in Attachments 1 and 2 and

WHEREAS, The requests seek funds from the following Prop K Expenditure Plan categories: BART Station Access, Safety and Capacity, Bicycle Circulation/ Safety, and Transportation/ Land use Coordination; and

WHEREAS, As required by the voter-approved Expenditure Plans, the Transportation Authority Board has adopted a Prop K 5-Year Prioritization Program (5YPP) for each of the aforementioned Expenditure Plan programmatic categories; and

WHEREAS, Four of the five requests are consistent with the relevant strategic plans and/or 5YPPs for their respective categories; and

WHEREAS, Transportation Authority staff's appropriation request for the Brotherhood Way Safety and Circulation Plan project require amendment to the Transportation/Land Use Coordination 5YPP as summarized in Attachment 2 and detailed in the attached allocation request forms; and

WHEREAS, After reviewing the requests, Transportation Authority staff recommended allocating and appropriating a total of \$1,117,274 in Prop K funds, with conditions for five projects, as described in Attachment 3 and detailed in the attached allocation request forms, which include staff recommendations for Prop K allocation amounts, required deliverables, timely use of funds requirements, special conditions, and Fiscal Year Cash Flow Distribution Schedules; and

WHEREAS, There are sufficient funds in the Capital Expenditures line item of the Transportation Authority's approved Fiscal Year 2022/23 budget to cover the proposed actions; and

WHEREAS, At its October 26, 2022 meeting, the Community Advisory Committee was briefed on the subject request and unanimously adopted a motion of support for the staff recommendation;



BD110822

**RESOLUTION NO. 22-17** 

WHEREAS, At its November 8, 2022 meeting, the Transportation Authority Board considered the item, and continued the Bike to Wherever Day Sponsorship 2023 and Bicycle Safety Education and Outreach requests to a future meeting; now, therefore, be it

RESOLVED, That the Transportation Authority hereby amends the Prop K Traffic Calming 5YPP, as detailed in the attached allocation request form; and be it further

RESOLVED, That the Transportation Authority hereby allocates \$790,000 in Prop K funds, and appropriates \$175,516, with conditions, as summarized in Attachment 3 and detailed in the attached allocation request forms; and be it further

RESOLVED, That the Transportation Authority finds the allocation of these funds to be in conformance with the priorities, policies, funding levels, and prioritization methodologies established in the Prop K Expenditure Plans, the Prop K Strategic Plan, and the relevant 5YPPs; and be it further

RESOLVED, That the Transportation Authority hereby authorizes the actual expenditure (cash reimbursement) of funds for these activities to take place subject to the Fiscal Year Cash Flow Distribution Schedules detailed in the attached allocation request forms; and be it further

RESOLVED, That the Capital Expenditures line item for subsequent fiscal year annual budgets shall reflect the maximum reimbursement schedule amounts adopted and the Transportation Authority does not guarantee reimbursement levels higher than those adopted; and be it further

RESOLVED, That as a condition of this authorization for expenditure, the Executive Director shall impose such terms and conditions as are necessary for the project sponsors to comply with applicable law and adopted Transportation Authority policies and execute Standard Grant Agreements to that effect; and be it further

RESOLVED, That as a condition of this authorization for expenditure, the project sponsors shall provide the Transportation Authority with any other information it may request regarding the use of the funds hereby authorized; and be it further

RESOLVED, That the Capital Improvement Program of the Congestion Management Program and the relevant 5YPPs are hereby amended, as appropriate.

#### Attachments:

1. Summary of Requests Received



BD110822

RESOLUTION NO. 22-17

- 2. Brief Project Descriptions
- 3. Staff Recommendations
- 4. Prop K Allocation Summaries FY 2022/23
- 5. Prop K Allocation Request Forms (3)