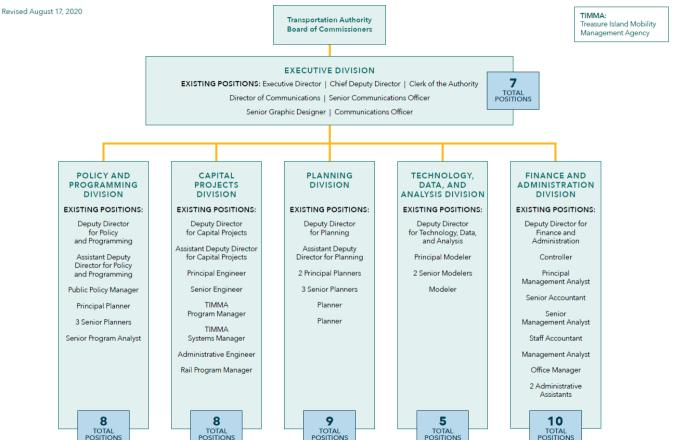
# Proposed Fiscal Year 2020/21 Budget and Work Program



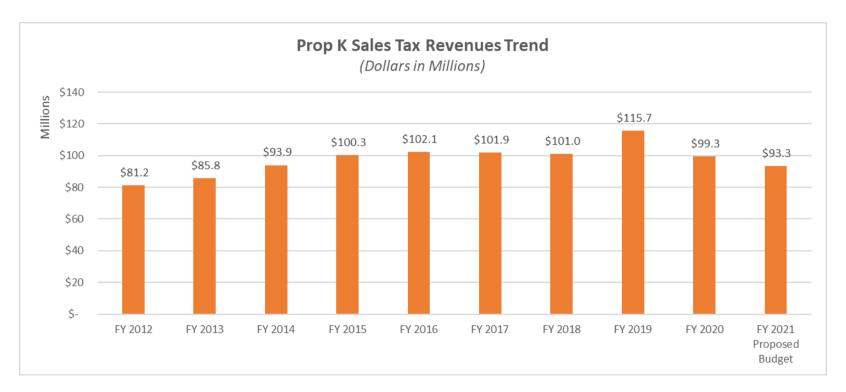
#### **Agency Structure: 47 Staff Positions**





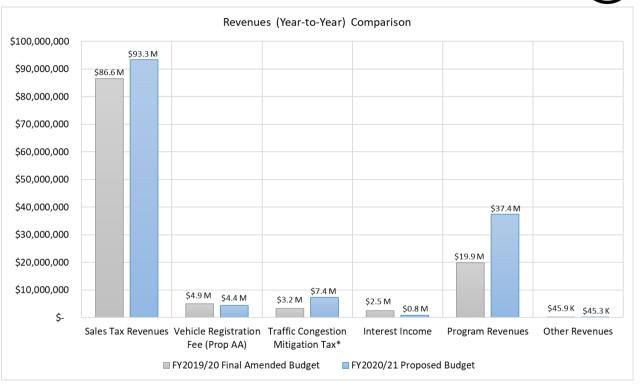
#### **Sales Tax Revenue History**





#### Revenues: \$143.3 Million





<sup>\*</sup>Six months of revenue in FY 2019/20 since the collection began on January 1, 2020

#### **Expenditures**

Projects shown are anticipated to make the largest reimbursement requests this FY for their respective programs

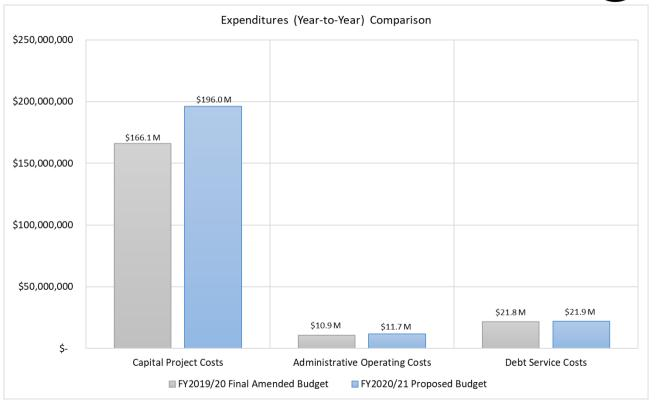


## Capital Project Expenditures Highlights - Prop K & Prop AA

- Prop K
  - SFMTA's Light Rail Vehicle Procurements
  - Van Ness Bus Rapid Transit
  - Paratransit
  - New & Upgraded Traffic Signals
- Prop AA
  - SFPW's Geary Boulevard Pavement Renovation Project
  - SFPW's Haight Street Resurfacing & Pedestrian Lighting Project

#### **Expenditures: \$229.6 Million**





#### Plan

- Active Congestion Management
  - San Francisco Transportation Re-Opening Working Group
  - COVID-Era Congestion Tracker & COVID-19 Recovery Scenario Analysis
  - Downtown Congestion Pricing Study
- Long Range, Countywide, & Inter-Jurisdictional Planning
  - SFTP 2050 & ConnectSF
  - Express Lane System Planning & Policy Support
  - Transportation Network Companies (TNC) Impact Studies
  - Support Statewide & Regional Planning Efforts



#### Plan

- SFTP Implementation & Board Support
  - Neighborhood Transportation Improvement Program (NTIP) Cycle 2
    - District 4 Mobility Improvements Study
    - District 5 Octavia Traffic Study
    - District 9 Alemany Realignment Study
  - San Francisco School Access Plan



#### Plan

- Transportation Forecasting, Data & Analysis
  - Congestion Management Program update
  - Modeling Service Bureau
  - Transportation Sustainability Program Evaluation Study
  - New Mobility Rulemaking
  - Model Enhancements
  - Travel Forecasting & Analysis for Transportation Authority Studies



#### **Fund**

- Fund Programming and Allocations
- Senate Bill 1
- Plan Bay Area 2050
- Prop K Strategic Plan Update & Reauthorization
- New Revenue Options (Regional Measure 3, Caltrain 1/8 cent sales tax measure, regional transportation measure)
- Legislative Advocacy
- Funding, Financing Strategy & Federal Advocacy/Stimulus Readiness
- Capital Financing Program Management
- Prop K Customer Service & Efficiency Improvements (e.g. Portal, MyStreet)



#### Deliver

- Lead Construction
  - I-80/YBI East Bound Off Ramp/Southgate Road Realignment Project
  - YBI West Side Bridges
- Lead Project Development
  - YBI Bike/Pedestrian Path
  - I-280/Ocean Avenue South Bound Off-Ramp Realignment
  - Quint Street



#### **Deliver**

- Project Delivery Support
  - Transbay Salesforce Transit Center, Caltrain Downtown Rail Extension (DTX)
  - Caltrain Railyards, Pennsylvania Extension, & 22<sup>nd</sup>
     Street ADA & Station Location Studies
  - Caltrain Early Investment Program & California High-Speed Rail Program
  - Central Subway
  - Geary & Van Ness Avenue BRTs
  - Better Market Street



#### **Transparency & Accountability**

- Budget, Reports, & Financial Statements
- Accounting & Grants Management
- Debt Oversight & Compliance
- Contract Support
- Disadvantaged Business Enterprise & Local Business Enterprise
- Communications & Community Relations
- Office Management & Administrative Support



#### Fiscal Year 2020/21 Annual Budget Process

#### **Next Steps:**

- Board
  - September 15: public hearing on final proposed budget at Board
  - September 22: Board approval of the final proposed budget



### Thank you.

sfcta.org

