Plan Bay Area 2050



San Francisco County Transportation Authority Agenda Item 9 July 14, 2020

Plan Bay Area 2050

Recap: What is Plan Bay Area (PBA) 2050?

Affirm Commitment to Supporting Efforts to Improve Cost-Effectiveness and Advance Equity in Project Development and Delivery for Certain Projects Proposed for PBA 2050





Regional strategy to meet greenhouse gas (GHG) reduction targets

Accommodate new housing growth, at all income levels, within the region





What does Plan Bay Area include?



San Francisco County Transportation Authority

Roadmap for housing and job growth Financially constrained transportation investment strategy Implementation Plan to meet policy goals





- 1. PDA Investment & Growth Strategies
- 2. Expenditure Plans
- 3. Congestion Management Programs
- 4. Active Transportation Plans
- 5. Modal Studies (Freight, Transit, Freeway / Corridor)
- 6. Community Based Plans

*not an exhaustive list of local planning efforts

PBA 2050: Guiding Principles

AFFORDABLE

CONNECTED

DIVERSE

HEALTHY

VIBRANT



San Francisco County Transportation Authority

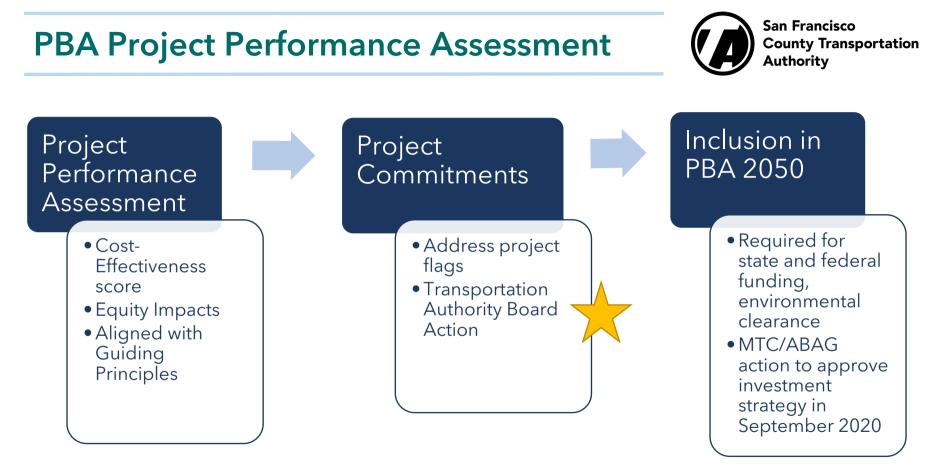
All Bay Area residents and workers have sufficient housing options they can afford - households are economically secure.

An expanded, well-functioning transportation system connects the Bay Area fast, frequent and efficient intercity trips are complemented by a suite of local transportation options, connecting communities and creating a cohesive region.

The Bay Area is an inclusive region where people from all backgrounds, abilities, and ages can remain in place - with access to the region's assets and resources.

The region's natural resources, open space, clean water and clean air are conserved - the region actively reduces its environmental footprint and protects residents from environmental impacts.

The Bay Area region is an innovation leader, creating quality job opportunities for all and ample fiscal resources for communities.



Process for large, regionally-significant projects

MTC process does not capture:

- Transit reliability benefits
- Bicycle facility upgrades
- Muni Lifeline Pass, student pass, etc.

Disadvantaging San Francisco's projects









San Francisco County Transportation Authority

Equity Assessment Illustration

100 low-income residents benefit

110 high-income residents benefit

50 low-income residents benefit

40 high-income residents benefit

CHALLENGES equity

ADVANCES equity



San Francisco Priority Project (>\$250 million)	Performed Well?
Muni Forward, other frequency increases	Yes
BART Core Capacity	Yes
Southeast SF Waterfront Transportation Improvements	Yes
Express Buses on Express Lanes in San Francisco	Yes
New Transbay Rail Crossing (BART or Conventional Rail)	Yes




San Francisco Priority Project (>\$250 million)	Cost- Effectiveness Flag	Equity Flag	Increases Travel Costs Flag
Downtown Caltrain Rail Extension	Х	X	
Regional Express Lanes (analyzed without Express Buses)	X	X	X
Treasure Island Mobility Program		X	Х
Downtown Congestion Pricing		X	Х
Geary Boulevard Transportation Improvements		X	
Better Market Street	*		

SF Project Performance Commitments



San Francisco County Transportation Authority

Efforts to Improve Cost-Effectiveness/Reduce Costs



SF Project Performance Commitments



San Francisco County Transportation Authority

Efforts to Advance Equity









Next Steps to PBA 2050 Adoption


Seeking Board approval of **Draft Resolution**

Continue collaboration with MTC and other partners

MTC/ABAG approval of **Transportation Investment** Strategy in fall 2020

MTC/ABAG to finally adopt PBA 2050 in 2021





Websites

For more information on PBA 2050: https://https://www.planbayarea.org/ For the Transportation Authority's

website on PBA 2050: https://www.sfcta.org/pba2050



Questions?

michelle.beaulieu@sfcta.org 415-522-4824

