

Valencia Street Bikeway Implementation Plan

SFCTA Board Meeting February 12, 2019





Valencia Today











Vision Zero

- 268 total collisions, of which 204 were injury collisions and one was fatal
- Most common bike crash type was **dooring**
- Almost half of bike crashes involved **passenger loading**
- On weekends, 40% of loading vehicles blocked the bike lane with majority of blockages between 7-9pm



Community Outreach



Collected <u>350+</u> completed workshop survey responses



Held <u>40+</u> stakeholder meetings with additional follow up to come



~200 workshop attendees







Received <u>90</u> completed merchant loading surveys

Engaged in <u>250+</u> conversations with Valencia merchants Conducted 200+ intercept surveys with people who use Valencia Street

200 +

Staff hours talking with community members about the project



Sent <u>17,000</u> postcards inviting neighbors to the project workshops

Valencia Bikeway Improvements	Ì
Workshop	

Posted <u>50+</u> project informational posters along the corridor



Stakeholder Engagement

- Door-to-door outreach
- Stakeholder meetings
- Informational workshops

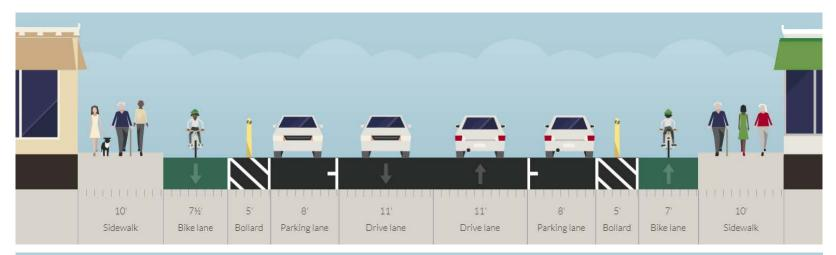








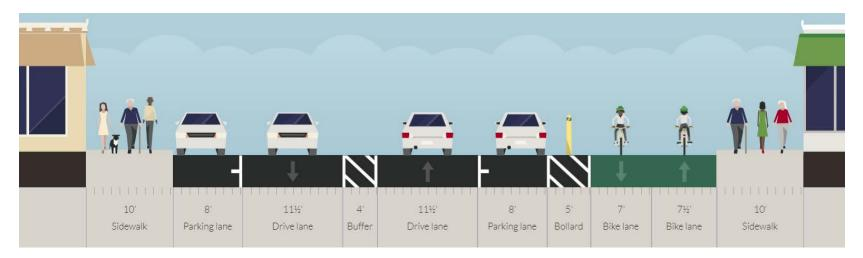
Parking Protected Bikeway

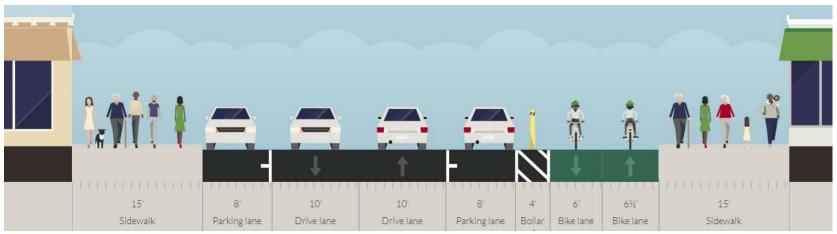




М SFMTA

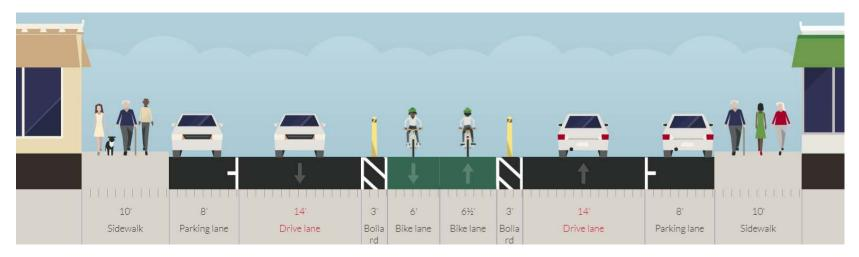
Curbside Two-Way Bikeway







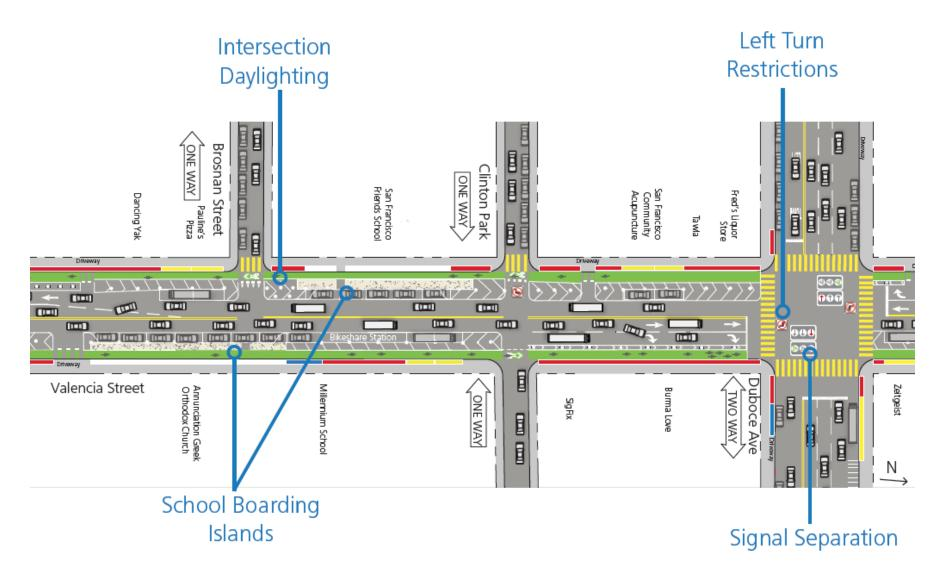
Center Running Two-Way Bikeway








Parking-Protected Bikeway Pilot





Pilot Project Construction





Pilot Project Evaluation

- Safe Behavior
- Effective Design

- Mobility
- Perceived Comfort







Next Steps

- January 2019: Implement bikeway pilot project from Market to 15th streets
- Spring 2019: Install signal upgrades at intersection of Valencia and Duboce streets
- Spring Fall 2019: Evaluate bikeway pilot and associated parking and loading modifications
- No Later than Spring 2020: Report pilot findings and recommendations to SFMTA Board



Valencia Bikeway Improvements

Email: valencia@sfmta.com Webpage: SFMTA.com/valencia

