2014 Prop K Strategic Plan and 5-Year Prioritization Program Update

Part 2 – Six 5YPPs recommended for approval

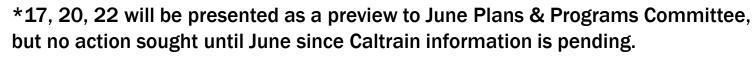


SAN FRANCISCO COUNTY TRANSPORTATION AUTHORITY

Plans and Programs Committee
June 17, 2014

2014 Prop K 5YPPs Six 5YPPs Recommended for Approval

Expenditure Plan Number(s)	5YPP Category	
8	BART Station Access, Safety and Capacity	
9	Ferry	
17	Vehicles* (Muni only)	
20	Facilities* (BART and Muni only)	
22	Guideways* (BART and Muni only)	
34-35	Street Resurfacing, Rehabilitation and Maintenance	
37	Pedestrian and Bicycle Facility Maintenance	
41	Curb Ramps	
42	Tree Planting and Maintenance	





Vehicles - Muni Done and Underway Projects

Done

- Procured 59 40' New Flyer hybrid motor coaches
- Procured 46 paratransit vans
- ► Installed debit card payment system for paratransit taxi services
- Restored 8 Light Rail Vehicles (LRVs)
- ► Trolley coach rebuild to extend useful life 40 60' articulated vehicles

Underway

- Procurement of 35 paratransit vans
- Rehab of historic streetcars to expand
- Replacement of 50 40' Neoplan diesel motor coaches with New Flyer hybrid electric/diesel motor coaches





Vehicles - Muni Proposed Projects for Next 5 Years

- Replacement of the entire rubber tire fleet by the end of next 5 years
 - Prop K: \$150.5M, Total cost: \$863.7M
 - ► 175 40' trolley coaches
 - ▶ 93 60' trolley coaches
 - ▶ 30 30' motor coaches
 - 211 40' motor coaches
 - ▶ 124 60' motor coaches
- Replace 62 paratransit vans \$1.6M Prop K, Total cost: \$9.6M
- Extend service life of 33 historic streetcars \$8M Prop K, Total cost: \$58.7M





Vehicles - Muni Highlights

- Biggest, most direct impact on transit performance
- Significantly advancing Prop K funds (financing costs) and underleveraged, but funds remain
- ► Prop K is primarily for replacement vehicles; November 2014 revenue measures needed for expansion vehicles





Facilities - Muni Done and Underway Projects

Done

- Islais Creek Bus Maintenance Facility Phase 1
- Escalator Rehabilitation Phase 1 (5 escalators)



Underway


- Central Control and Communications Facility
- ► Escalator Rehabilitation Phase 2 (17 escalators)
- Woods Division Lift Replacement
- Enterprise Asset Management System





Facilities - Muni Proposed Projects for Next 5 Years

- Woods Renovation Hoists and Bays -\$6.8M Prop K, \$60.3M Total
- Paint Booth Upgrades (Woods, Potrero) -\$850,000 Prop K, \$8M Total
- Muni Metro East (MME) Paint and Body Shop - \$6M Prop K, \$151M Total
- Placeholders for:
 - Improvements to Various Facilities -\$3.4M Prop K, Total cost TBD
 - Upgrade Life and Fire Safety Systems -\$250,000 Prop K, \$1.5M Total





Facilities - Muni Highlights

- Muni Metro East Paint Booth
 - ▶ \$111.5 M or about 73% of the total cost is TBD fund sources
 - ► Funding plan already assumes revenues from November ballot measures
- All Prop K funds are requested in FY 2014/15, primarily for planning, conceptual engineering
 - Prop K funds remain, but SFMTA will look to other sources (e.g. November measures) for most of this 5-year period
- ► Will keep an eye on project readiness and delivery for current and proposed projects; many of the latter are in early planning stages



Guideways - Muni Done and Underway Projects

Done

- Church and Duboce Track Improvements
- ► 5-Fulton Duct Bank Phase 1 (overhead system)
- St. Francis Circle Rail Replacement
- Cable Car Propulsion Controller Upgrade



Underway

- Radio Communications System Replacement
- Central Control and Communications Facility and Integrated Systems Replacement
- Green Light Rail Center Track Replacement



Guideways - Muni Proposed Projects for Next 5 Years

Van Ness Bus Rapid Transit Overhead Catenary System Component -

\$5.7M, \$29M Total

- Backup Vehicle Control Center \$6M, \$44M Total
 - Provide system redundancy to primary train control center at West Portal
- Placeholders proposed for:
 - Muni Metro Rail Replacement Program
 - \$15M, \$72M Total
 - Overhead System Rehab/Replacement
 - \$1.8M, \$10.5M Total
 - Cable Car Infrastructure
 - \$504,000, \$3.M Total







Guideways - Muni Highlights

- Will keep an eye on project readiness and delivery
- Several programmatic placeholders (e.g. scope to be determined)
- SFMTA Revenue Bonds, a new funding source has contributed to:
 - \$15M in Prop K fund unallocated in the 2009 5YPP period
 - Little proposed for Prop K until FY 2016/17





Facilities – BART Done and Proposed Projects for Next 5 Years

- Replaced platform edge tiles, stair trends
- Installed additional Ticket Vending Machines
- Daly City BART Station Bus & Shuttle Circulation Improvements \$550,000 Prop K, \$1.4M Total
 - Includes potential at-grade crosswalk across John Daly Boulevard at Niantic
 - Need to ensure San Mateo contribution
- Glen Park Station Plaza Improvements -\$75,249 Prop K, \$5.8M Total
 - Redesign to increase and improve the quality of the public space



Guideways – BART Underway, Proposed Projects for Next 5 Years

Underway

Powell Street Station Water Intrusion Prevention

Proposed

- Transbay Tube Cross-Passage Doors -\$410,000 Prop K, Total \$1.5M
 - Develop a custom water tight prototype door to replace the 110 40-year-old crosspassage doors that provide emergency egress





¹⁴BART Station Access, Safety and Capacity Done and Underway Projects

Done

- ► 16th Mission Street BART Station

 Northeast Plaza
- Underway
 - Wayfinding and Bike Parking Improvements
 - Embarcadero and Montgomery BARTStations Capacity Study





BART Station Access, Safety and Capacity Proposed Projects for Next 5 Years

- ► Balboa Park Station Improvements \$410K Prop K, \$5.8M Total
 - Neighborhood Transportation Improvement
 Program capital project
 - Improvements centered on a reconstructed Geneva Entry Headhouse, increasing connectivity from street level and Muni stop to BART platform



- 24th and Mission Northeast Plaza Redesign \$327K Prop K, \$4.65M Total
- Civic Center Station Improvements \$243K Prop K, \$4.8M Total
 - ► Focused on access to transit, real time information, and passenger amenities
 - ► To be coordinated with Better Market Street study

¹⁶Ferry Done Projects

Demolition of existing Pier 1/2





Cleared space for new Gate A at the SanFrancisco Downtown Ferry Terminal



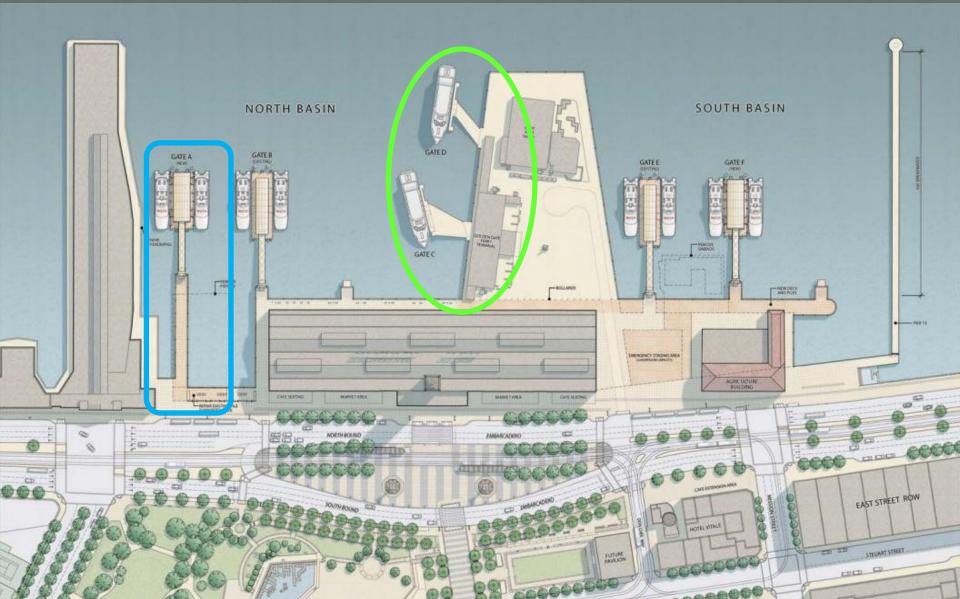
Ferry Proposed Projects for Next 5 Years

- Improvements to the gangways and piers at the Golden Gate Transit berths - \$1.1M Prop K, \$26.8M Total
- Construction of a new gate with two ferry berths at a reconstructed
 Gate A, which is used by WETA ferries \$1.1M Prop K, \$37.5M Total
 - Provides additional ferry and passenger capacity and
 - Increases ability of water transit service in the event of an emergency





¹⁸Ferry
Proposed Projects for the Next 5 Years



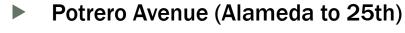
Street Resurfacing, Rehab & Maintenance Done and Underway Projects

Done

- ► 15th Avenue (California to Fulton)
- ► 17th Street (Dolores to Valencia)
- ► Parnassus Avenue (Clayton to 5th)
- ► Kirkham Street (7th to 37th, 45th to 46th)



- Procured more than 50 new or retrofitted pieces of street repair and cleaning equipment
- Underway





²⁰Street Resurfacing, Rehab & Maintenance Proposed Projects for Next 5 Years

- Guerrero Street/San Jose Avenue/Corbett Avenue \$5.6M Prop K, \$6M Total
- ► West Portal Avenue/Quintara Street \$3.1M Prop K, \$3.5M Total
- Clayton Street/Clipper Street/Portola Drive \$5.4M Prop K, \$6.7M Total
- ► Gilman Avenue/Jerrold Avenue \$3.9M Prop K, \$5.7M Total
- ► Madrid Street/Morse Street/Paris Street \$4.5M Prop K, \$6.8M Total
- ► Fillmore Street \$4.6M Prop K, \$6.9M Total
- Replace street repair/cleaning equipment \$3.9M Prop K, \$6.0M Total



Street Resurfacing, Rehab & Maintenance Highlights

- Street resurfacing projects typically delivered ontime, on-budget
- DPW proposes significantly advancing Prop K funds in the next five years
- Continues prior trend of advancing funds
- Helps city achieve Pavement Condition Index
 (PCI) score goals
- Reduced Prop K financing programwide means funds extend to FY25/26 (3 yrs more)





²²Pedestrian and Bike Facility Maintenance Done and Proposed

- Nearly 1,900 sidewalk locations repaired over past five years
- Replaced safe hit posts on Market,Division, Alemany, Laguna Honda
- Repainted bike lanes on Arguello and San Jose



- Replace public sidewalks around DPW-maintained street trees -\$2.7M Prop K, \$3.9M Total
 - Replace missing safe hit posts; repaint green bike lanes andbike lane striping \$750K Prop K, no leveraging

Pedestrian and Bike Facility Maintenance Highlights

- Bike facility maintenance funds historically underused
- SFMTA has developed cost estimates for bike maintenance and is shifting some of its staff resources to implement
- Locations to be prioritized mainly through stakeholder and public input, and SFMTA inspection







²⁴Curb Ramps Done and Proposed Projects

- Nearly 500 curb ramps constructed with Prop K funds in the last five years
- Proposed curb ramps over next five years - \$4M Prop K, \$4.7M Total



▶ DPW and Mayor's Office on Disability conduct targeted outreach in neighborhoods with a high population of people with disabilities and/or where there are low numbers of usable curb ramps



Tree Planting and Maintenance Done and Proposed Projects

Done

- ▶ 1,000 trees planted and established in the last five years
- Nearly 4,700 trees maintained in the last five years

Proposed

- ► Tree plantings in empty tree basins on DPW-maintained streets \$2.7M Prop K, \$13.1M Total
- ► Street tree maintenance \$2.8M Prop K, \$10.4M Total
- Adding 1 more year of programming to FY32/33





²⁶2014 Prop K Strategic Plan and 5YPP Update Next Steps

June 17	Plans & Programs Committee	Approve six 5YPPs
June 24	Board	Approve six 5YPPs
June 25	CAC	Approve Remaining 5YPPs and 2014 Prop K Strategic Plan
July 15	Plans & Programs Committee	Approve Remaining 5YPPs and 2014 Prop K Strategic Plan
July 22	Board	Approve Remaining 5YPPs and 2014 Prop K Strategic Plan



www.sfcta.org/PropK

propk@sfcta.org



SAN FRANCISCO COUNTY TRANSPORTATION AUTHORITY

Plans & Programs Committee
June 17, 2014