## 2023 Annual Report

The San Francisco County Transportation Authority



## **Transportation Authority Roles**


- 1. Congestion Management Agency
- Prop K and L Sales Tax, Prop AA, and Prop D (TNC Tax) Administrator; TFCA Program Manager
- 3. Treasure Island Mobility Management Agency
- 4. Lead Agency (e.g., YBI Roadway Projects)





# Transportation Authority Annual Report

- Plan
- Fund
- Deliver
- Transparency and Accountability



### Planning Activities Completed in 2023, On Deck in 2024

## Long Range Planning and Policy Initiatives in 2023

- Completed School Access Plan
- Completed Transportation Capital Project
   Delivery Study
- Completed TNCs 2020 A Profile of Ride-Hailing in California
- Completed 2023 Congestion
   Management Program Update
- California PUC Autonomous Vehicle (AV) and Transportation Network Company (TNC) Rulemakings Input, Policy Analysis
- Supported Link 21 Transbay Rail Crossing Studies

## Planning and Policy Initiatives for 2024

Support development of Plan Bay Area 2050+, Transit 2050+, and SFTP 2050+

Bay Area **Regional Transportation Measure Authorizing Legislation, Cap and Trade Extension** 

Support **AV legislation**, provide input to CPUC and DMV AV Regulations

Complete **TDM Strategy Study**, **Downtown Today Travel Study** and advance:

- Brotherhood Way Safety and Access Study
- Bayview Caltrain Station Study
- Geary/19th Avenue Subway & Regional Connections Study
- I-280 Transit/Carpool Lanes Study
- Eco-Friendly Deliveries Study
- Vision Zero Ramps Ph3 Study



### **Neighborhood Program Initiatives Advanced in 2023**

#### **Planning Studies**

<b>D1</b> Multimodal Transportation Study
---

**D2** Safety Study

**D3** Walter U Lum Place Public Space Study

**D4** Microtransit Business Plan

**D5** Octavia Improvements Study\*

**D6** Mission Bay School Access Plan; Treasure

Island Supplemental Transportation Study\*

**D7,11** Ocean Avenue Mobility Action Plan\*

**D8** Jane Warner Plaza Renovation

**D9** Valencia Long-Term Bikeway Study

#### \*Completed in 2023 - 9 total



#### **Capital Projects**

- **D1** 38th/Geary Rectangular Rapid Flashing Beacons; Fulton Street Safety\*
- D2 Safety Study Implementation; Lombard Street Safety\*
- **D3** Pedestrian Safety Improvements
- Ortega Street Improvements; Sloat/Skyline Intersection Alternatives\*
- **D6** Traffic Calming and Slideshow Deterrence
- **D7** FY19 and FY20 Participatory Budgeting Priorities; Lake Merced Quick Build; Ocean Avenue Safety and Bike Access
- Next Gen Sanchez Slow St; Upper Market St Safety Improvements\*; Elk St at Sussex St Pedestrian Safety\*
- **D9** Vision Zero Proactive Traffic Calming
- **D10** Minnesota/25th Street Intersection Improvements; Visitation Valley & Portola CBTP Implementation
- **D11** Traffic Calming Cycle 2\*

## **Project Delivery Events in 2023**







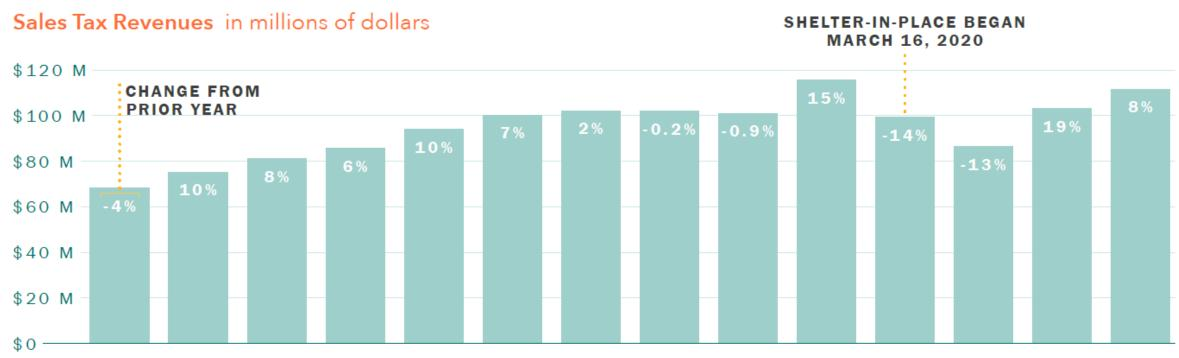
YBI Southgate I/C Project Ribbon Cutting

YBI West Side Bridges Groundbreaking

The Loop AV Shuttle Launch

## Funding and Programming Activities in 2023

- Allocated \$112.7 million in sales tax funds in 2023
- Administered \$764.7 million in open Sales Tax grants, with \$392.7 million remaining balance



2009/10 2010/11 2011/12 2012/13 2013/14 2014/15 2015/16 2016/17 2017/18 2018/19 2019/20 2020/21 2021/22 2022/23



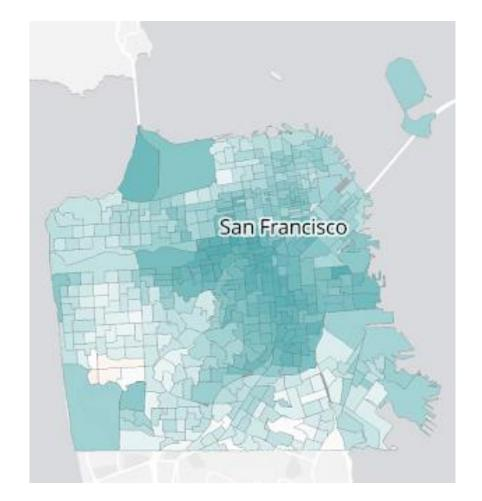
## Sales Tax Expenditure Plan (Prop L)

#### 2023

- Prop L superseded Prop K on April 1, 2023
- Adopted the first Prop L Strategic Plan Baseline in June 2023
- Approved 15 5-Year Prioritization Programs (5YPPs)
- Programmed \$410M to projects over the next five years (July 2023 to June 2028)
- Allocated \$75M

#### 2024

- Approve Remaining 12 5YPPs
- Adopt Final Strategic Plan
- Administer program, support/oversee project delivery



#### Proposition L





## Funding Secured in 2023, Priorities for 2024

#### **Funding Obtained/Programmed in 2023**

Administered \$2.6B (2020\$'s) **30-year Prop L Expenditure Plan** for the half-cent sales tax

Programmed \$21.6M; allocated \$14.7M in Prop D TNC Tax funds to **SFMTA Vision Zero - quick build, traffic calming, signal** upgrades

Directed \$45.6 M in State Transportation Improvement Program funds to SFMTA **New Flyer Midlife Overhauls** 

Directed up to \$2.3M of SF's Lifeline Program funds for **BART Elevator Attendants** 

Directed \$2.6M in state Local Partnership Program funds for YBI Multi-Use Path (MUP) and Hillcrest Road (for MUP)

Secured federal grant for **Vision Zero Ramps Phase 3**; Applied for **Geary Blvd Reconnecting Communities Program** grant funds

#### Funding Goals – 2024

Seek and obtain funding for major capital projects and planning needs:

- TJPA The Portal/Downtown Rail Extension
- Muni Train Control Upgrade; Fleet and Facilities Modernization / Electrification
- TI Mobility Management Program
- U.S. 101 / I-280 HOV Lanes
- YBI Multi Use Path
- Caltrans planning grants
- Caltrain Bayview Station
- Geary Blvd Reconnecting Communities Program



### **Transportation Authority Hearings and Board Support**

#### **Economic/Transit Recovery**

- SFMTA, BART, Caltrain Fiscal Challenges and Transportation Recovery Plans
- Bay Area Select Committee on Public Transit


#### **Policy Hearings**

 Held hearings on: Autonomous Vehicles, Regional express lanes/road pricing, Vision Zero

#### **Capital Projects**

- Caltrain Electrification Project
- SFMTA Paratransit Fleet & Facilities
   Electrification, SFMTA Transit Fleet & Facilities
   Modernization & Electrification
- The Portal/Downtown Rail Extension





#### **Regional Support**

- Metropolitan Transportation Commission/Association of Bay Area Governments
- Bay Area Air Quality Management District
- Transbay Joint Powers Authority
- BART
- Caltrain

### Capital Project Delivery in 2023, Look Ahead in 2024

#### **Capital Projects Activities in 2023**

#### **Supported sponsors:**

- The Portal/DTX FTA Capital Investment Grant submittal
- SFMTA Central Subway, Muni Metro Core Capacity
- WETA Bay Ferry \$31 million in FTA electric ferry grants

#### **Delivered:**

- Opened YBI Southgate Road Realignment Project
- Groundbreaking on YBI West Side Bridges
- Treasure Island Loop AV Shuttle Pilot

#### **Conducted oversight on:**

- SFMTA Subway Renewal, Train Control, Muni Metro Core Capacity, Fleet delivery, Potrero Yard Rebuild, Caltrain Railyards
- SF Public Works: Better Market Street,
   19th Avenue Combined project
- Caltrain Electrification/CalMod project
- BART Elevators, Core Capacity and Link21



#### **Capital Projects Activities in 2024**

#### **Deliver:**

- Break ground on Hillcrest Road Improvement
- Commence design YBI Multi-Use Path
- Continue constructing YBI West Side Bridges

#### **Advance/Support sponsors' completion of:**

- Caltrain Electrification
- Muni Potrero & Presidio Yard Rebuild, Subway/Train control
- TJPA project delivery and funding for The Portal
- BART Faregates in San Francisco
- Sloat/Skyline Phase 2 intersection/signal improvements
- SF Public Works Sunset Boulevard re-surfacing

#### **Complete:**

- Treasure Island Ferry Terminal Restrooms and plaza
- I-280N Geneva Off-Ramp Modification Feasibility Study
- TIMMA Program Planning (transit program, toll policy)

## **Capital Project Delivery**

Caltrain Downtown Extension and High-Speed Rail

#### The Portal/Downtown Rail Extension

- Welcomed Labor Sec Julie Soo and supported TJPA in FTA \$4B Capital Investment Grant submittal
- Led Funding, Project Delivery, Governance (MOU extended, Blueprint adopted), and Ridership Forecasting
- Project endorsed for MEGA by MTC

#### Peninsula Rail/CA HSR Program

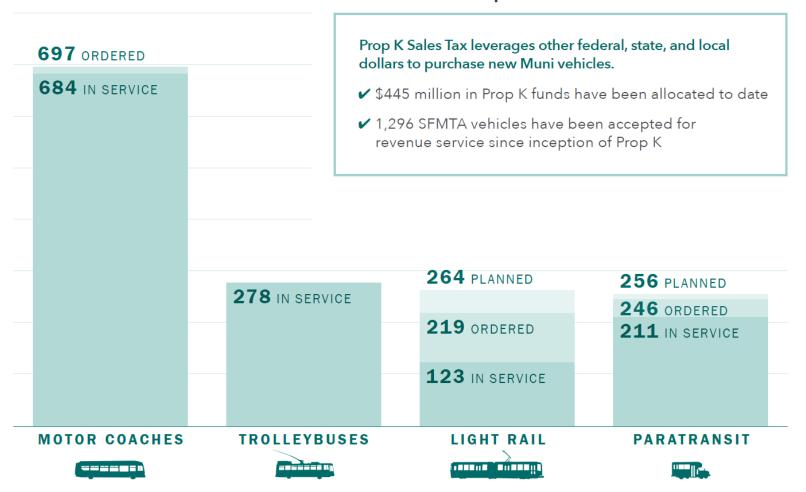
- Celebrated arrival of first Caltrain electric trains to SF
- Supported Caltrain Railyards program development at 4<sup>th</sup>/King
- Advocated for investment in high-speed rail successful federal grant application for \$3 billion







Muni Fleet Rehabilitation, Replacement, and Expansion





In 2023, SFMTA placed 35 new light rail vehicles, 6 new paratransit vehicles, and 1 new hybrid motor coach into service using Sales Tax funds.

Vision Zero Activities, Bicycle and Pedestrian Improvements

- Funded over \$4 million in safety improvements: traffic calming, traffic signal visibility and hardware upgrades, and Phase 3 of the Vision Zero Ramps Intersection study
- Supported delivery of Quick-Build projects on the High Injury Network; Implementation of quick-build safety projects on Battery and Sansome streets and protected bikeways on Bayshore Boulevard
- Installation of more than 1,400 on-street bike racks (TFCA)
- Held 2 Vision Zero hearings; Allocated Prop L funds to SFMTA to support community engagement and planning for the AB 645 speed safety camera pilot





Streets and Traffic Safety, and Transportation System Management





#### **Street Reconstruction**

- Completed: Golden Gate/Laguna Pavement renovation (36 blocks)
- Underway: Mission/Geneva Pavement renovation (55 blocks), Junipero Serra Blvd Pavement renovation (17 blocks), Richmond Residential Streets Pavement renovation (18 blocks)

#### **Curb Ramps**

 258 new curb ramps constructed throughout the city as part of larger street improvement projects including L Taraval Transit Enhancements (104), 19th Avenue (63), Junipero Serra Blvd (26), Golden Gate Avenue/Laguna Street (23), Upper Market (14)

Streets and Traffic Safety, and Transportation System Management

#### **Signals and Signs**

- Activated upgraded traffic signals at 12 intersections mostly along 19th Avenue, installed 42 pedestrian countdown signals and 26 accessible audible pedestrian signals
- SFMTA's Upper Market Street Safety Improvements completed construction and the project installed traffic signal upgrades and new traffic signals at five intersections.





#### **Traffic Calming**

224 traffic calming measures, including:

- 33 bulb-outs
- 22 speed humps
- 154 speed cushions
- 4 speed tables
- 10 striped crosswalks
- 1 raised crosswalk

## **TNC Tax, AV Pilot and Policy**

Traffic Congestion Mitigation Tax, Autonomous Vehicle Deployment







#### **Traffic Congestion Mitigation/TNC Tax (Prop D)**

 Allocated \$14.7 million to Quick-Build projects on the High Injury Network and application-based traffic calming projects

#### **Autonomous Vehicles (AV) Policy**

- With SFMTA, provided input on the California Public Utilities Commission's autonomous vehicle permitting hearings and CPUC and CA DMV rulemakings
- Held SFCTA AV Policy Hearing
- Legislative committee consultations and provided input to Asm Ting re: AB1777 AV spot bill

## **Investing in San Francisco's Transportation Future**

Prop AA Vehicle Registration Fee

#### **Since 2010**

- 28 projects funded from program inception to date are open for use by the public
- 12 more projects are under construction and 5 projects are in the design phase

#### Completed in 2023

- 5<sup>th</sup> Street Quick-Build Improvements (SFMTA)
- Joice Alley Lighting Improvements (Public Works)
- Page Street Neighborway (Webster to Market) (SFMTA)





## **Investing in San Francisco's Transportation Future**

Transportation Fund for Clean Air

#### Funded in 2023

- Short Term Bike Parking (SFMTA)
- Emergency Ride Home (SFE)
- Taxi Electrification Vehicles & EV Infrastructure (SFMTA)

#### **Completed in 2023**

- Short Term Bike Parking (SFMTA)
- PresidiGo Battery Electric Shuttle (Presidio Trust)
- Mixed Use Building Fast Charging (EVgo)
- Emergency Ride Home (SFE)





## **Investing in San Francisco's Transportation Future**

Audits, Reporting, and Capital Financing

#### Financial Reporting/Agency Review

- Clean audit reports for the Transportation Authority and TIMMA for FY23
- Clean audit for YBI Southgate Road Realignment Project
- Certificate of Achievement for Excellence in Financial Reporting Award for FY22 reporting

#### **Capital Financing and Investment Program**

- Fitch Ratings re-affirmed AAA rating of sales tax revenue bonds
- Continue to monitor the need for first drawdown from the revolving loan credit agreement



## **Agency Development**

Organizational Accomplishments for 2023

#### **Racial Equity**

- Continued to publicize DBE program and contracting opportunities at outreach events
- Developed equity-focused requirements in Prop L Expenditure Plan
- Prioritized inclusive outreach and partnerships

#### **Agency Leadership**

- Hosted Annual meetings of Self-Help Counties Coalition, Chair Mandelman welcomed over 800 participants, staff presented at numerous panels
- ED keynoted US DOT ARPI-I workshop and ITS World Congress (virtual), joined FHWA ITS Delegation



## A Big Thank You to...

## Leadership, Partners, Consultants, Community, and Staff

- Chair Mandelman, Transportation Authority Board, and Legislative Aides whose leadership at the local and regional level and partnership with staff makes these accomplishments possible;
- The local agency sponsors and regional agencies who collaborate with us, and the consultants who assist us, year-round, to plan and deliver our projects and programs;
- Our Community Advisory Committees, community organizations, and the public which guide our work with their input, feedback, and inspirational ideas; and
- Our team of Transportation Authority staff for their hard work.

























## Thank you.











