


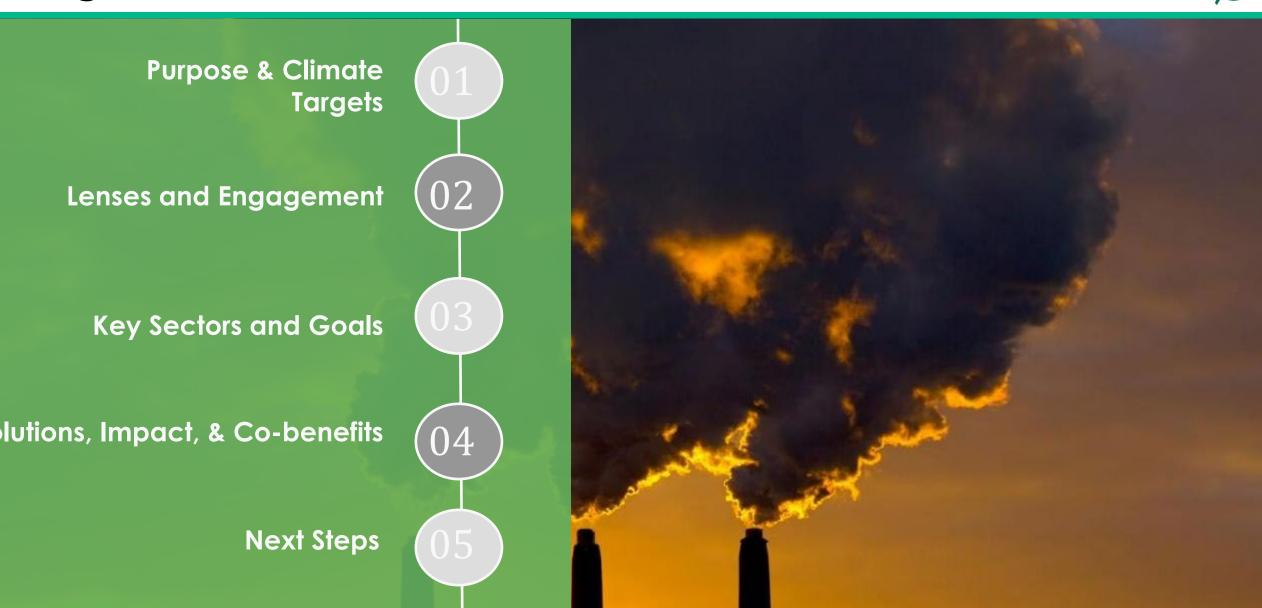
San Francisco's 2021 Climate Action Plan

SFCTA Community Advisory Committee meeting February 23, 2022



Agenda





Purpose



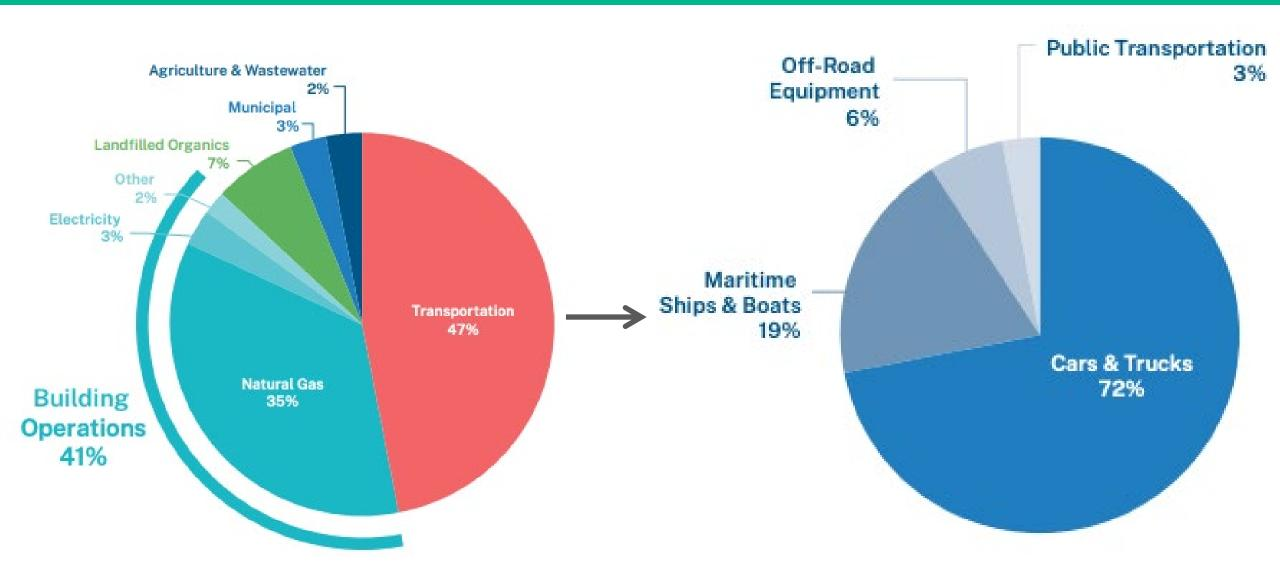


Issue a Paris
Agreementcompliant CAP
that supports
global health.

Demonstrates the City's commitment and leadership at the local level.

San Francisco's Sector-based Inventory (2019)





Climate Action Plan: Lenses







Stakeholder Engagement





City-led Technical Working Groups: 82 staff from 20 departments; targeted engagement efforts (Anchor Partner Network, sector focus groups, etc.)



Public Engagement: kick-off webinar with Mayor Breed; 10 public workshops (English, Chinese, & Spanish); 11 community presentations



238,845 people reached



5,777 actively engaged



800 public survey responses

Climate Action Plan: Sectors





CAP Sector Climate Action Goals



| Energy Supply | 2025: 100% Renewable Electricity 2040: 100% Renewable Energy | | | | |
|--------------------------|---|--|--|--|--|
| Transportation | 2030: 80% Low-Carbon Trips & 25% EVs 2040: 100% EVs | | | | |
| Housing | 5,000 New Housing Units Per Year, 30% Affordable, Emphasis on Rebab | | | | |
| Building Operations | 2021: New Buildings Zero Emissions 2035: All Large, Existing Commercial Buildings Zero Emissions | | | | |
| Production & Consumption | 2030: 15% Solid Waste Reduction & 50% Disposal Reduction | | | | |
| Healthy Ecosystems | Healthy Ecosystems Sequester Carbon Through Nature-Based Solutions | | | | |
| | | | | | |

Transportation & Land Us





Transportation and Land Use Strategies





Public Transit

With community input, build a fast and reliable transit system that is accessible to all and will be travelers' preferred way to get around.



Jobs & Housing Near Transit

Promote job growth, housing, and other development along transit corridors.



Walking, Biking & Low-Carbon Modes

Create a complete and connected active transportation network that shift trips from driving to walking, biking, and other low-carbon modes.



Increase Density Efficiency

Increase density, diversity of land uses, and location efficiency across San Francisco.



Equitable Pricing Levers

Use equitable pricing levers to manage congestion and carbon emissions, while reinvesting revenues to further improve the multimodal transportation network.



Zero Emission Vehicles

Accelerate the adoption of zero-emissions vehicles (ZEV's) and other electric mobility options.

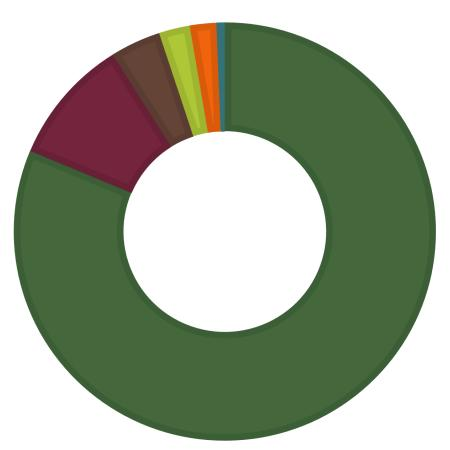


Parking Efficiencies

Use San Francisco's parking resources more efficiently.

Projected Impacts of Strategies





| Strategy | Focus Area | GHG Reduction (MTCO2e) | | |
|----------|----------------------|------------------------|--|--|
| TLU.7 | Clean Vehicles (EVs) | -766,726 | | |
| TLU.3 | Road Pricing | -92,082 | | |
| TLU.4 | Parking Pricing | -36,545 | | |
| TLU.5/6 | Land Use | -22,350 | | |
| TLU.1 | Transit | -19,169 | | |
| TLU.2 | Biking/Walking/TDM | -5,917 | | |

TLU Co-benefits table - Example



| CO-BENEFIT | EMISSIONS | CONGESTION | EQUITY | PUBLIC HEALTH | SAFETY | ECONOMIC VITALITY | | | |
|--|-----------|------------|--------|------------------|----------|----------------------|--|--|--|
| TLU 1: Build a fast and reliable transit system that will be everyone's preferred way to get around. | | | | | | | | | |
| TLU 1.1 | 0 | 0 | 0 | 0 | 0 | 0 | | | |
| TLU 1.2 | 0 | 0 | 0 | 0 | 0 | 0 | | | |
| TLU 1.3 | 0 | 0 | 0 | 0 | 3 | 0 | | | |
| TLU 1.4 | | | 0 | 0 | © | | | | |
| TLU 1.5 | 0 | | 0 | 0 | 0 | 0 | | | |
| TLU 1.6 | • | 0 | • | 0 | © | 0 | | | |
| TLU 1.7 | | | 0 | | | | | | |
| TLU 1.8 | 0 | 0 | 0 | 0 | 0 | • | | | |

Top Climate Solutions to get to Net-Zero Emissions



TRANSPORTATION & LAND
USE

Invest in public and active transportation projects

Accelerate adoption of zero emission vehicles and expansion of public charging infrastructure

Increase density and mixed land use near transit

Implement and reform parking management programs

Utilize pricing levers to reduce private vehicles use & minimize congestion

ENERGY SUPPLY

Use 100% renewable electricity and phase-out all fossil fuels

BUILDING OPERATIONS

Electrify existing buildings

HOUSING

Increase affordable compact infill housing production near transit

RESPONSIBLE PRODUCTION & CONSUMPTION

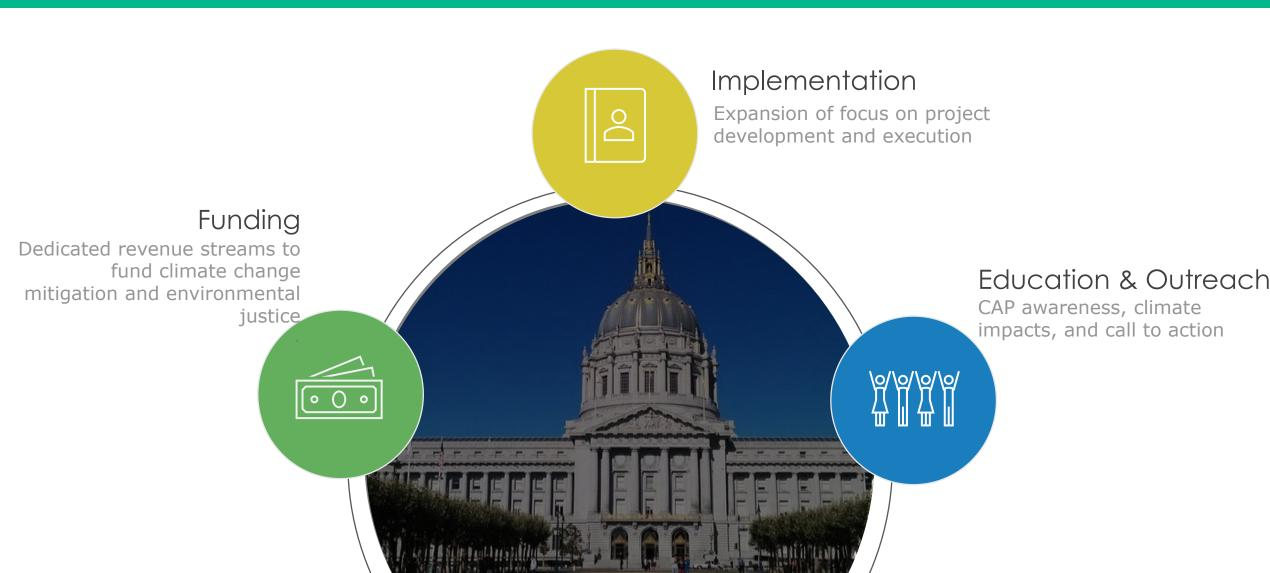
Reduce food waste and embrace a plant-rich diet

HEALTHY ECOSYSTEMS

Enhance and maintain San Francisco's urban forest and open space

Next Steps





Thank You



Rich Chien Senior Environmental Specialist, Climate Program richard.chien@sfgov.org

SF Environment All Rights Reserved

The author of this document has secured the necessary permission to use all the images depicted in this presentation. Permission to reuse or repurpose the graphics in this document should not be assumed nor is it transferable for any other use. Please do not reproduce or broadcast any content from this document without written permission from the holder of copyright.



