

1455 Market Street, 22ND Floor, San Francisco, California 94103 415-522-4800 info@sfcta.org www.sfcta.org

Memorandum

AGENDA ITEM 9

DATE: October 22, 2020

TO: Transportation Authority Board

FROM: Cynthia Fong - Deputy Director for Finance and Administration

SUBJECT: 11/4/20 Board Meeting: Internal Accounting Report, Investment Report, and Debt

Expenditure Report for the Three Months Ending September 30, 2020

RECOMMENDATION ⊠ Information □ Action	☐ Fund Allocation
None. This is an information item.	☐ Fund Programming
None. This is all information item.	\square Policy/Legislation
SUMMARY	□ Plan/Study
The purpose of this memorandum is to provide the quarterly internal accounting report, investment report, and debt	□ Capital Project Oversight/Delivery
expenditure report for the Fiscal Year (FY) 2020/21 period	⊠ Budget/Finance
ending September 30, 2020.	☐ Contract/Agreement
	□ Other:

BACKGROUND

Our Fiscal Policy (Resolution 18-07) establishes an annual audit requirement and directs staff to report to the Board the agency's actual expenditures in comparison to the approved budget, on at least a quarterly basis. The Investment Policy (Resolution 20-23) directs a review of portfolio compliance with the Investment Policy in conjunction with, and in the context of, the quarterly expenditure and budgetary report.

Internal Accounting Report. Using the format of our annual financial statements for governmental funds, the Internal Accounting Report includes a "Balance Sheet" (Attachment 1) and a "Statement of Revenues, Expenditures, and Changes in Fund Balances, with Budget Comparison" (Attachment 2). In Attachment 2, the last two columns show the budget values and the variance of revenues and expenditures as compared to the adopted budget. For the three months ending September 30, 2020, the numbers in the adopted budget column are one-fourth of the total adopted budget for FY 2020/21, including the Treasure Island Mobility Management Agency. Although the sales tax revenue bond is included, the Internal



Agenda Item 9 Page 2 of 5

Accounting Report does not include: 1) the Governmental Accounting Standards Board Statement Number 34 adjustments; 2) revenues accruals for the sales tax (Prop K), vehicle registration fees (Prop AA), Traffic Congestion Mitigation Tax Program; and 3) the other accruals that are done at the end of the FY. The Balance Sheet values, as of September 30, 2020, are used as the basis for the Investment Policy compliance review.

In addition, we are reporting for the second year of revenues for the Traffic Congestion Mitigation Tax Program (TNC Tax) since collections began on January 1, 2020. Back in November 2019, San Francisco voters approved Prop D, known as the TNC Tax, enabling the City to impose a 1.5 percent business tax on shared rides and 3.25 percent business tax on private rides for fares originating in San Francisco and charged by commercial ride-hail and driverless-vehicle companies until November 5, 2045. The SFMTA receives 50 percent of the revenues for Muni capital and operating improvements and we receive 50 percent of the revenues for capital projects that promote users' safety in the public right-of-way in support of the City's Vision Zero policy.

Investment Report. Our investment policies and practices are subject to, and limited by, applicable provisions of state law and prudent money management principles. All investable funds are invested in accordance with the Investment Policy and applicable provisions of California Government Code, *Section 53600 et seq.* Any investment of bond proceeds will be further restricted by the provisions of relevant bond documents.

We observe the "Prudent Investor" standard, as stated in California Government Code, *Section 53600.3*, applied in the context of managing an overall portfolio. Investments are to be made with care, skill, prudence, and diligence, taking into account the prevailing circumstances, including, but not limited to, general economic conditions, our anticipated needs, and other relevant factors that a prudent person of a like character and purpose, acting in a fiduciary capacity and familiar with those matters, would use in the stewardship of funds.

The primary objectives for the investment activities, in order of priority, are:

- 1) Safety. Safety of the principal is the foremost objective of the investment program. Investments will be undertaken in a manner that seeks to ensure preservation of the principal of the funds under its control.
- 2) Liquidity. The investment portfolio will remain sufficiently liquid to enable us to meet its reasonably anticipated cash flow requirements.
- 3) Return on Investment. The investment portfolio will be managed with the objective of attaining a market rate of return throughout budgetary and economic cycles, commensurate with the investment risk parameters and the cash flow characteristics of the portfolio.



Agenda Item 9 Page 3 of 5

Permitted investment instruments are specifically listed in the Investment Policy and include the San Francisco City and County Treasury Pool (Treasury Pool), certificates of deposit, and money market funds.

Balance Sheet Analysis. Attachment 1 presents assets, liabilities, and fund balances, as of September 30, 2020. Cash, deposits, investments, and restricted cash (Bonds Proceeds) total to \$148.4 million. Other assets total to \$23.1 million which mainly includes \$7.1 million of the program receivable, \$7.3 million of sales tax receivable, \$2.0 million vehicle registration fee receivable, \$2.6 million of receivable from the City & County of San Francisco, and \$2.9 million of traffic congestion mitigation tax receivable. Liabilities total \$310.3 million, as of September 30, 2020, and mainly includes \$55.5 million in accounts payable, and sales tax revenue bond par and premium amounts (Series 2017) of \$253.6 million.

There is a negative of \$146.6 million in total fund balances, which is largely the result of how multi-year programming commitments are accounted for. Future sales tax revenues and grant reimbursements collected will fully fund this difference. This amount is obtained as follows: \$19.8 million is restricted for capital projects and \$166.6 million is an unassigned negative fund balance. The unassigned negative fund balance reflects grant-funded capital projects that are scheduled to be implemented over the course of several fiscal years. The commitments are multi-year commitments and funded with non-current (i.e., future) revenues. In addition, we do not hold nor retain title for the projects constructed or for the vehicles and system improvements purchased with sales tax funds, which can result in a negative position.

Statement of Revenues, Expenditures, and Changes in Fund Balances Analysis. Attachment 2 compares budgeted to actual levels for revenues and expenditures for the first three months (one quarter) of the fiscal year. We earned \$24.5 million in revenues, including \$13.6 million in sales tax revenues, \$1.3 million in vehicle registration fee, \$9.4 million in total program revenues and \$0.2 million in investment income for the three months ending September 30, 2020. Total revenue was lower than the budget estimates by \$11.4 million. This variance amount mainly includes \$9.8 million in sales tax revenue, and \$1.8 million in traffic congestion mitigation tax revenue. Below are the following explanations to such variances:

Sales Tax Revenue - According to the California Department of Tax and Fee Administration's (CDTFA's) collections from January through June 2020, San Francisco has experienced the largest decrease at a decline of 26.6 percent as compared to other counties throughout California. Through August 2020, we have received \$13.6 million in sales tax revenue, which is trending 12.8 percent lower than anticipated when compared to two months of budgeted revenue. September revenues are expected to come in lower than the first two months of the fiscal year, similar to June receipts, as the revenues are not distributed to us evenly each quarter and CDTFA trues up sales tax revenues each quarter. Similar to the last two quarters of FY 2019/20, we expect the increase in non-store and internet retail sales will likely continue to help backfill spending categories that are constrained by business closures and stay-at-home orders. The variance of \$9.8 million is mainly due to comparing three months of



Agenda Item 9 Page 4 of 5

budgeted revenue to two months of recorded revenue. We do not expect any delay in the receipt of sales tax revenue for September 2020.

Traffic Congestion Mitigation Tax (TNC Tax) - The variance of \$1.8 million is mainly due to August and September revenues not yet received and recorded compared to three months of revenues budgeted. Based on the discussion and coordination with the City Controller's Office and the SFMTA, we're expecting the first quarter of the fiscal year to be in line with what we experienced in the early days of the stay-at-home order, then a gradual recovery from the impact of COVID-19. The FY 2020/21 adopted budget of \$7.4 million was based on \$245,000 of revenues per month from July to September and \$735,000 per month from October 2020 to June 2021. As of September 30, 2020, there is \$277,794 of Traffic Congestion Mitigation Tax collected by the City but there are no revenues recognized by Transportation Authority due to the timing of any TNC Tax revenue received but not collected as of September 30, 2020.

As of September 30, 2020, we incurred \$25.2 million of expenditures, including \$7.6 million in debt service cost for the Sales Tax Revenue Bond and the revolving credit loan agreement, \$2.4 million for personnel and non-personnel expenditures, and \$15.2 million of capital project costs. Total expenditures were lower than the budgetary estimates by \$32.2 million. This amount mainly includes a net non-favorable variance of \$2.1 million for debt services costs, and a favorable variance of \$33.8 million in capital project costs. The net non-favorable variance of \$2.1 million in debt service costs is due to timing of Sales Tax bond principal and interest payments, the bi-annual interest payments made in August and February. The favorable variance of \$33.9 million in capital project costs includes, \$1.8 million of variance mainly related to the Yerba Buena Island Southgate Road Realignment project. Construction activities started in June 2020; however, we anticipate a higher level of construction costs will be expended in future quarters. The remaining \$31.4 million variances in capital project costs is mainly due to costs from project sponsors that have not yet been received. We anticipate a higher amount of reimbursement requests and expenditures in next quarter.

Investment Compliance. As of September 30, 2020, approximately 79.7 percent of our investable assets, excluding the \$18.9 million of bond proceeds held by US Bank, per the terms of the debt indenture, were invested in the Treasury Pool. These investments are in compliance with both the California Government Code and the adopted Investment Policy and provide sufficient liquidity to meet expenditure requirements for the next six months. Attachment 3 is the most recent investment report furnished by the Office of the Treasurer.

Debt Expenditure Compliance. In June 2018, Transportation Authority entered into a 3-year Revolving Credit (loan) Agreement with State Street Public Lending Corporation and US Bank for a total amount of \$140 million. As of September 30, 2020, the Transportation Authority does not have any outstanding balance in the loan.

As of September 30, 2020, the cumulative total of Prop K capital expenditures paid with bond proceeds is \$188.9 million. The available balance of remaining bond proceeds to be spent is



Agenda Item 9 Page 5 of 5

\$15.1 million. Total earned interest to date from bond proceeds amounts to \$4.2 million. More details on these expenditures are included in Attachment 4.

COVID-19 Financial Impact. We are monitoring revenue streams and coordinating closely with the City and sister agencies to assess short-, medium-, and long-term financial impacts. While we expect our sales tax and other revenues to be significantly affected going forward, our strong financial position ensures that we can continue to support sponsors' cash needs for a multitude of public works and transit projects across the City.

FINANCIAL IMPACT

None. This is an information item.

CAC POSITION

None. This is an information item.

SUPPLEMENTAL MATERIALS

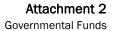
- Attachment 1 Balance Sheet (unaudited)
- Attachment 2 Statement of Revenue, Expenditures, and Changes in Fund Balance with Budget Comparison (unaudited)
- Attachment 3 Investment Report
- Attachment 4 Debt Expenditure Report



Attachment 1

Governmental Funds Balance Sheet (unaudited) September 30, 2020

	Sal	es Tax Program		Congestion agement Agency Programs		portation Fund for an Air Program	Vehicle Registration Fee for Transportation Improvements Program		Treasure Island Mobility Management Agency		Traffic Congestion Mitigation Tax Program		Tota	al Governmental Funds
ASSETS														
Cash in bank Deposits and investment with the City	\$	25,923,720	\$	-	\$	2,015,260	\$	17,317,415	\$	-	\$	-	\$	45,256,395
Treasurer		103,155,437		_		_		-		_		_		103,155,437
Sales tax receivable		7,304,644		_		_		_		_		-		7,304,644
Vehicle registration fee receivable		-						1,953,890				_		1,953,890
Traffic congestion mitigation tax receivable		_						_,,,,,,,,,,,,,,,,,,,,,,,,,,,,,,,,,,,,,,				2,860,976		2,860,976
Interest receivable from the City & County												_,,		_,,,,,,,,
of San Francisco		318,373		_		_		_		_		-		318.373
Program receivables		-		6,998,910		_		_		141,346		-		7,140,256
Receivable from the City & County of				-,,-						,				, -,
San Francisco		_		1,232,098		_		-		1,335,159		_		2,567,257
Other receivables		5,931		-,,				-		_,		_		5,931
Due from other funds		292,049		595,110				-				_		887,159
Prepaid costs and deposits		81,580		-		-		-		-		_		81,580
Total Assets	\$	137,081,734	\$	8,826,118	\$	2,015,260	\$	19,271,305	\$	1,476,505	\$	2,860,976	\$	171,531,898
	<u> </u>		<u> </u>	-,,	<u> </u>	_,,,	<u> </u>		<u> </u>	_,,	<u> </u>		<u> </u>	
Liabilities Accounts payable	\$	8,961,647	\$	5,652,043	\$	-	\$	_	\$	119,427	\$	-	\$	14,733,117
Accounts payable to the City & County of														
San Francisco		37,952,424		-		525,454		2,289,879		-		-		40,767,757
Accrued salaries and taxes		297,134		-		-		-		-		-		297,134
Sales tax revenue bond (series 2017)		253,565,836		-		-		-		-		-		253,565,836
Due to other funds		-		-		431,373		207,672		162,034		86,080		887,159
Total Liabilities	\$	300,777,041	\$	5,652,043	\$	956,827	\$	2,497,551	\$	281,461	\$	86,080	\$	310,251,003
Deferred Inflows of Resources														
Unavailable revenues	\$	2,000	\$	3,174,075	\$		\$	684,581	\$	1,195,044	\$	2,860,976	\$	7,916,676
Total deferred inflows of resources	\$	2,000	\$	3,174,075	\$		\$	684,581	\$	1,195,044	\$	2,860,976	\$	7,916,676
Fund Balances														
Nonspendable	\$	81,580	\$	-	\$	-	\$	-	\$	-	\$	-	\$	81,580
Restricted		2,693,783		-		1,058,433		16,089,173		-		-		19,841,389
Unassigned		(166,472,670)		-		-		-		-		(86,080)		(166,558,750)
Total Fund Balances (Deficit)	\$	(163,697,307)	\$	-	\$	1,058,433	\$	16,089,173	\$	-	\$	(86,080)	\$	(146,635,781)
Total Liabilities, Deferred Inflows of Resources, and Fund Balances	\$	137,081,734	\$	8,826,118	\$	2,015,260	\$	19,271,305	\$	1,476,505	\$	2,860,976	\$	171,531,898





Statement of Revenues, Expenditures, and Changes in Fund Balances with Budget Comparison (unaudited)
For the Three Months Ending September 30, 2020

REVENUES Sales tax	Sale:	s Tax Program 13,563,401	N	Congestion lanagement ency Programs	Fur	insportation nd for Clean ir Program	Tr	Vehicle gistration Fee for ransportation nprovements Program	Ma	asure Island Mobility anagement Agency	Co Mit	Traffic ongestion igation Tax Program	\$	Total Governmental Funds 13,563,401	Prorated Adopted Budget Fiscal Year 2020/21 \$ 23,337,426	Ac	/ariance With Prorated dopted Budget sitive (Negative) (9,774,025)
Vehicle registration fee	Ψ	-	Ψ	-	Ψ	-	Ψ	1,269,309	Ψ	-	Ψ	-	Ψ	1,269,309	1,087,661	Ψ	181,648
Traffic congestion mitigation tax Investment income		228,863		-		- 780		- 444		-		-		230.087	1,845,987 193,763		(1,845,987) 36,324
Program revenues		-		9,107,684		-		-		281,462		-		9,389,146	9,339,487		49,659
Other revenues		-										-		<u> </u>	11,325		(11,325)
Total Revenues	\$	13,792,264	\$	9,107,684	\$	780	\$	1,269,753	\$	281,462	\$	-	\$	24,451,943	\$ 35,815,649	\$	(11,363,706)
EXPENDITURES																	
Current - transportation improvement Personnel expenditures Non-personnel expenditures Capital project costs Debt service	\$	630,869 492,209 7,527,433	\$	1,069,071 38,659 6,845,491	\$	9,862 - -	\$	57,272 222 626,894	\$	118,750 5,899 156,813	\$	38,110 - -	\$	1,923,934 536,989 15,156,631	\$ 2,183,604 737,173 48,993,103	\$	259,670 200,184 33,836,472
Principal		-		-		-		-		-		-		- 7.504.000	3,327,500		3,327,500
Interest and fiscal charges	_	7,561,888	_		_		_		_		_		_	7,561,888	2,160,554	_	(5,401,334)
Total Expenditures	\$	16,212,399	\$	7,953,221	\$	9,862	\$	684,388	\$	281,462	\$	38,110	\$	25,179,442	\$ 57,401,934	\$	32,222,492
Excess (Deficiency) of Revenues Over (Under) Expenditures	\$	(2,420,135)	\$	1,154,463	\$	(9,082)	\$	585,365	\$		\$	(38,110)	\$	(727,499)	\$ (21,586,285)	\$	20,858,786
OTHER FINANCING SOURCES (USES) Transfer in Transfer out	\$	1,154,463	\$	- (1,154,463)	\$	-	\$	-	\$	-	\$	-	\$	1,154,463 (1,154,463)	\$ 1,210,349 (1,210,349)	\$	(55,886) 55,886
Draw on revolving credit agreement Total Other Financing Sources (Uses)	\$	1,154,463	\$	(1,154,463)	\$	<u>-</u>	\$		\$	-	\$	-	\$	<u>-</u>	25,000,000 \$ 25,000,000	\$	(25,000,000)
Total Other Fillanding Sources (USES)	Φ	1,104,403	φ	(1,104,403)	Φ		φ	-	φ	-	Φ		φ	<u> </u>	φ 25,000,000	φ	(23,000,000)
NET CHANGE IN FUND BALANCES Fund Balances - Beginning Sales tax revenue bond (series 2017)	\$	(1,265,672) 91,134,201 (253,565,836)	\$	- - -	\$	(9,082) 1,067,515	\$	585,365 15,503,808 -	\$	-	\$	(38,110) (47,970)		(727,499) 107,657,554 (253,565,836)	\$ 3,413,715	\$	(4,141,214)
Fund Balances (Deficit) - End	\$ (163,697,307)	\$		\$	1,058,433	\$	16,089,173	\$	-	\$	(86,080)	\$	(146,635,781)			

Office of the Treasurer & Tax Collector City and County of San Francisco

Tajel Shah, Chief Assistant Treasurer Robert L. Shaw, CFA, Chief Investment Officer



José Cisneros, Treasurer

Investment Report for the month of September 2020

October 15, 2020

The Honorable London N. Breed Mayor of San Francisco City Hall, Room 200 1 Dr. Carlton B. Goodlett Place San Francisco, CA 94102-4638 The Honorable Board of Supervisors City and County of San Franicsco City Hall, Room 244 1 Dr. Carlton B. Goodlett Place San Francisco, CA 94102-4638

Colleagues,

In accordance with the provisions of California State Government Code, Section 53646, we forward this report detailing the City's pooled fund portfolio as of September 30, 2020. These investments provide sufficient liquidity to meet expenditure requirements for the next six months and are in compliance with our statement of investment policy and California Code.

This correspondence and its attachments show the investment activity for the month of September 2020 for the portfolios under the Treasurer's management. All pricing and valuation data is obtained from Interactive Data Corporation.

CCSF Pooled Fund Investment Earnings Statistics *

	Cu	rrent Month		Prior Month
(in \$ million)	Fiscal YTD Sept	tember 2020	Fiscal YTD	August 2020
Average Daily Balance	\$ 11,169	\$ 11,162	\$ 11,172	\$ 11,092
Net Earnings	26.82	8.37	18.45	8.87
Earned Income Yield	0.95%	0.91%	0.97%	0.94%

CCSF Pooled Fund Statistics *

(in \$ million)	% of	Book	Market	Wtd. Avg.	Wtd. Avg.	
Investment Type	<u>Portfolio</u>	Value	Value	Coupon	YTM	WAM
U.S. Treasuries	48.81%	\$ 5,524.4	\$ 5,542.6	0.57%	0.58%	150
Federal Agencies	27.67%	3,096.2	3,141.5	1.49%	1.52%	372
State & Local Government						
Agency Obligations	0.50%	56.4	57.3	2.35%	2.56%	196
Public Time Deposits	0.40%	45.0	45.0	0.19%	0.19%	117
Negotiable CDs	6.44%	730.0	731.5	0.87%	0.87%	86
Medium Term Notes	0.04%	5.0	5.0	3.05%	3.08%	100
Money Market Funds	11.86%	1,346.9	1,346.9	0.05%	0.05%	1
Supranationals	4.28%	480.5	485.5	0.68%	2.03%	435
Totals	100.0%	\$ 11,284.4	\$ 11,355.3	0.85%	0.87%	202

In the remainder of this report, we provide additional information and analytics at the security-level and portfolio-level, as recommended by the California Debt and Investment Advisory Commission.

Respectfully,



cc: Treasury Oversight Committee: Aimee Brown, Kevin Kone, Brenda Kwee McNulty, Eric Sandler, Meghan Wallace

Ben Rosenfield - Controller, Office of the Controller

Mark de la Rosa - Acting Audits Director, Office of the Controller

Mayor's Office of Public Policy and Finance

San Francisco County Transportation Authority

San Francisco Public Library

San Francisco Health Service System

City Hall - Room 140 • 1 Dr Carlton B. Goodlett Place • San Francisco, CA 94102-4638

Telephones: 415-554-4487 & 415-554-5210 • Facsimile: 415-554-4672

Portfolio Summary Pooled Fund

As of September 30, 2020

(in \$ million)		Book	Market	Market/Book	Current %	Max. Policy	
Security Type	Par Value	Value	Value	Price	Allocation	Allocation	Compliant?
U.S. Treasuries	\$ 5,521.0	\$ 5,524.4	\$ 5,542.6	100.33	48.81%	100%	Yes
Federal Agencies	3,096.5	3,096.2	3,141.5	101.46	27.67%	100%	Yes
State & Local Government							
Agency Obligations	56.7	56.4	57.3	101.63	0.50%	20%	Yes
Public Time Deposits	45.0	45.0	45.0	100.00	0.40%	100%	Yes
Negotiable CDs	730.0	730.0	731.5	100.20	6.44%	30%	Yes
Bankers Acceptances	-	-	-	-	0.00%	40%	Yes
Commercial Paper	-	-	=	-	0.00%	25%	Yes
Medium Term Notes	5.0	5.0	5.0	100.81	0.04%	25%	Yes
Repurchase Agreements	-	-	-	-	0.00%	10%	Yes
Reverse Repurchase/							
Securities Lending Agreements	-	-	-	-	0.00%	\$75mm	Yes
Money Market Funds - Government	1,346.9	1,346.9	1,346.9	100.00	11.86%	20%	Yes
LAIF	-	-	-	-	0.00%	\$50mm	Yes
Supranationals	482.1	480.5	485.5	101.03	4.28%	30%	Yes
TOTAL	\$ 11,283.3	\$ 11,284.4	\$ 11,355.3	100.63	100.00%	-	Yes

The City and County of San Francisco uses the following methodology to determine compliance: Compliance is pre-trade and calculated on both a par and market value basis, using the result with the lowest percentage of the overall portfolio value. Cash balances are included in the City's compliance calculations.

Please note the information in this report does not include cash balances. Due to fluctuations in the market value of the securities held in the Pooled Fund and changes in the City's cash position, the allocation limits may be exceeded on a post-trade compliance basis. In these instances, no compliance violation has occurred, as the policy limits were not exceeded prior to trade execution.

The full Investment Policy can be found at https://sftreasurer.org/banking-investments/investments

Totals may not add due to rounding.

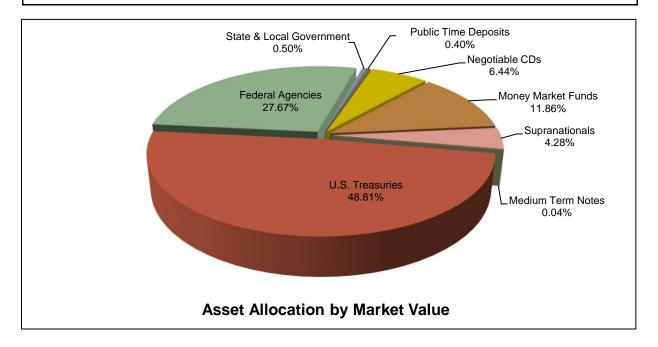
City and County of San Francisco

Pooled Fund Portfolio Statistics

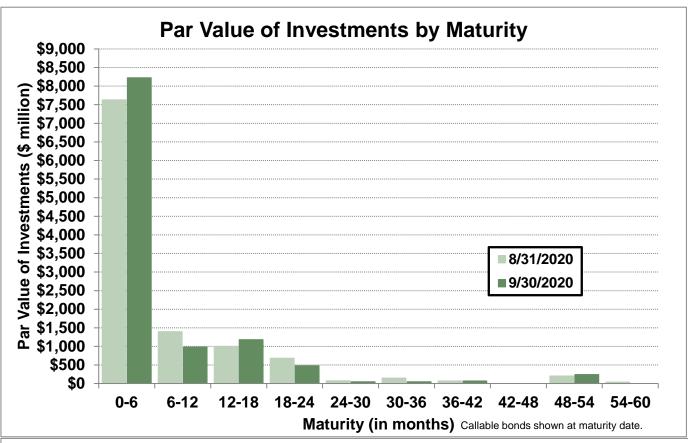
For the month ended September 30, 2020

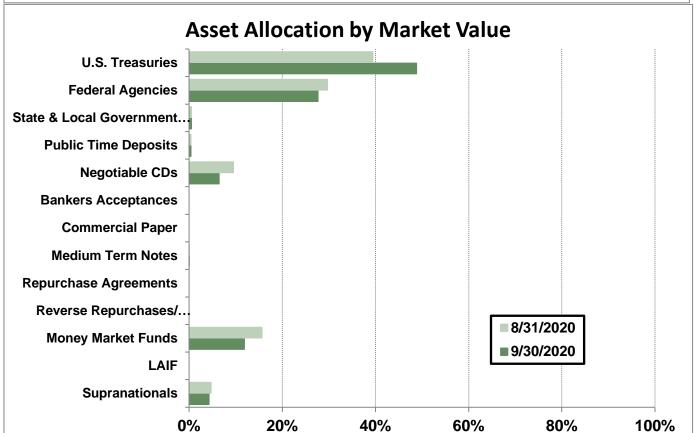
\$11,162,201,688
\$8,366,959
0.91%
202 days

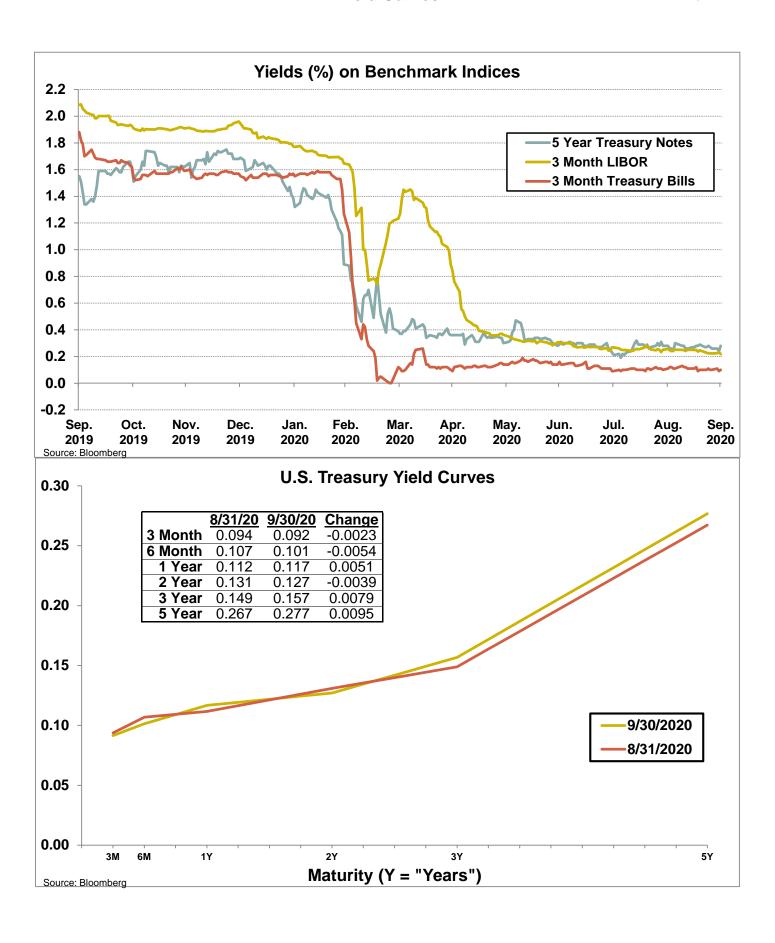
Investment Type	(\$ million)	Par Value	Book Value	Market Value
U.S. Treasuries		\$ 5,521.0	\$ 5,524.4	\$ 5,542.6
Federal Agencies		3,096.5	3,096.2	3,141.5
State & Local Government Agency Obligations		56.7	56.4	57.3
Public Time Deposits		45.0	45.0	45.0
Negotiable CDs		730.0	730.0	731.5
Commercial Paper		-	-	-
Medium Term Notes		5.0	5.0	5.0
Money Market Funds		1,346.9	1,346.9	1,346.9
Supranationals		482.1	480.5	485.5
Total		\$ 11,283.3	\$ 11,284.4	\$ 11,355.3



Portfolio Analysis Pooled Fund







As of September 30, 2020

As of September 30,	2020								
				<u>Maturity</u>				<u>Amortized</u>	
Type of Investment	CUSIP	Issuer Name	Settle Date	<u>Date</u>	Coupon	Par Value	Book Value	Book Value	Market Value
U.S. Treasuries	9127962J7	TREASURY BILL	6/8/2020	10/1/2020	0.00 \$	25,000,000 \$	24,986,655 \$	25,000,000 \$	25,000,000
U.S. Treasuries	9127962J7	TREASURY BILL	9/22/2020	10/1/2020	0.00	25,000,000	24,999,581	25,000,000	25,000,000
U.S. Treasuries	9127962J7	TREASURY BILL	7/6/2020	10/1/2020	0.00	50,000,000	49,983,083	50,000,000	50,000,000
U.S. Treasuries	9127964G1	TREASURY BILL	9/22/2020	10/6/2020	0.00	25,000,000	24,999,388	24,999,781	24,999,750
U.S. Treasuries	9127964G1	TREASURY BILL	9/23/2020	10/6/2020	0.00	50,000,000	49,998,989	49,999,611	49,999,500
U.S. Treasuries	9127964H9	TREASURY BILL	8/18/2020	10/13/2020	0.00	25,000,000	24,996,387	24,999,226	24,999,500
U.S. Treasuries	9127964H9	TREASURY BILL	9/25/2020	10/13/2020	0.00	50,000,000	49,998,183	49,998,788	49,999,000
U.S. Treasuries	9127962R9	TREASURY BILL	7/16/2020	10/15/2020	0.00	50,000,000	49,981,674	49,997,181	49,998,500
U.S. Treasuries	9128282Z2	US TREASURY	11/20/2019	10/15/2020	1.63	50,000,000	50,000,000	50,000,000	50,029,000
U.S. Treasuries	9127964J5	TREASURY BILL	6/11/2020	10/20/2020	0.00	30,000,000	29,980,678	29,997,198	29,998,800
U.S. Treasuries	9127964J5	TREASURY BILL	5/28/2020	10/20/2020	0.00	50,000,000	49,969,540	49,996,009	49,998,000
U.S. Treasuries	9127964J5	TREASURY BILL	6/8/2020	10/20/2020	0.00	50,000,000	49,969,292	49,995,646	49,998,000
U.S. Treasuries	9127964J5	TREASURY BILL	9/23/2020	10/20/2020	0.00	50,000,000	49,997,375	49,998,153	49,998,000
U.S. Treasuries	9127962S7	TREASURY BILL	7/24/2020	10/22/2020	0.00	25,000,000	24,993,263	24,998,428	24,998,750
U.S. Treasuries	9127964K2	TREASURY BILL	5/28/2020	10/27/2020	0.00	50,000,000	49,965,694	49,994,132	49,997,000
U.S. Treasuries	9127964K2	TREASURY BILL	9/29/2020		0.00	50,000,000	49,997,628	49,997,797	49,997,000
U.S. Treasuries	9127962T5	TREASURY BILL		10/29/2020	0.00	50,000,000	49,986,839	49,995,994	49,996,500
U.S. Treasuries	9127964Q9	TREASURY BILL	6/11/2020	11/3/2020	0.00	50,000,000	49,963,750	49,991,750	49,995,750
U.S. Treasuries	9127964Q9	TREASURY BILL	6/15/2020	11/3/2020	0.00	50,000,000	49,966,066	49,992,058	49,995,750
U.S. Treasuries	912796TP4	TREASURY BILL	8/4/2020	11/5/2020	0.00	25,000,000	24,994,188	24,997,813	24,998,000
U.S. Treasuries	912796TP4	TREASURY BILL	8/6/2020	11/5/2020	0.00	25,000,000	24,994,313	24,997,813	24,998,000
U.S. Treasuries	912796TP4	TREASURY BILL	6/9/2020	11/5/2020	0.00	50,000,000	49,963,733	49,991,481	49,996,000
U.S. Treasuries	912796TP4	TREASURY BILL	9/23/2020	11/5/2020	0.00	50,000,000	49,995,222	49,996,111	49,996,000
U.S. Treasuries	9127964R7	TREASURY BILL		11/10/2020	0.00	25,000,000	24,997,402	24,997,583	24,997,750
U.S. Treasuries	9127964R7	TREASURY BILL		11/10/2020	0.00	55,000,000	54,960,782	54,989,611	54,995,050
U.S. Treasuries	9127962Z1	TREASURY BILL		11/12/2020	0.00	50,000,000	49,986,729	49,993,875	49,994,500
U.S. Treasuries	9127964S5	TREASURY BILL		11/17/2020	0.00	50,000,000	49,961,500	49,988,250	49,994,100
U.S. Treasuries	9127964S5	TREASURY BILL		11/17/2020	0.00	50,000,000	49,961,286	49,988,185	49,994,100
U.S. Treasuries	9127963A5	TREASURY BILL		11/19/2020	0.00	25,000,000	24,990,337	24,996,087	24,996,925
U.S. Treasuries	9127963A5	TREASURY BILL		11/19/2020	0.00	25,000,000	24,990,816	24,996,087	24,996,925
U.S. Treasuries	9127963A5	TREASURY BILL		11/19/2020	0.00	50,000,000	49,986,729	49,992,854	49,993,850
U.S. Treasuries	9127963A5	TREASURY BILL		11/19/2020	0.00	50,000,000	49,994,757	49,994,862	49,993,850
U.S. Treasuries	9127964T3	TREASURY BILL		11/24/2020	0.00	25,000,000	24,983,375	24,994,094	24,996,750
U.S. Treasuries	9127964T3	TREASURY BILL		11/24/2020	0.00	25,000,000	24,992,970	24,996,419	24,996,750
U.S. Treasuries	9127964T3	TREASURY BILL		11/24/2020	0.00	50,000,000	49,970,625	49,988,750	49,993,500
U.S. Treasuries	912796TU3	TREASURY BILL		12/3/2020	0.00	50,000,000	49,986,729	49,990,812	49,991,500
U.S. Treasuries	9127963J6	TREASURY BILL		12/10/2020	0.00	25,000,000	24,978,739	24,991,639	24,995,375
U.S. Treasuries	9127963J6	TREASURY BILL		12/10/2020	0.00	25,000,000	24,978,739	24,991,639	24,995,375
U.S. Treasuries	9127963J6	TREASURY BILL		12/10/2020	0.00	50,000,000	49,955,500	49,982,500	49,990,750
U.S. Treasuries	9128283L2	US TREASURY	11/18/2019		1.88	50,000,000	50,128,906	50,024,600	50,179,500
U.S. Treasuries	9128283L2	US TREASURY	11/26/2019		1.88	50,000,000	50,119,141	50,023,209	50,179,500
U.S. Treasuries	9127963K3	TREASURY BILL		12/17/2020	0.00	50,000,000	49,959,149	49,982,622	49,990,100
U.S. Treasuries	9127963L1	TREASURY BILL		12/24/2020	0.00	25,000,000	24,979,913	24,990,521	24,994,175
U.S. Treasuries	9127963L1	TREASURY BILL		12/24/2020	0.00	50,000,000	49,964,028	49,982,733	49,988,350
U.S. Treasuries	9127963L1	TREASURY BILL		12/24/2020	0.00	50,000,000	49,982,646	49,987,750	49,988,350
U.S. Treasuries	9127965F2	TREASURY BILL		12/29/2020	0.00	25,000,000	24,986,354	24,992,114	24,994,500
U.S. Treasuries	9127965F2	TREASURY BILL		12/29/2020	0.00	50,000,000	49,972,194	49,983,931	49,989,000
U.S. Treasuries	912796TY5	TREASURY BILL		12/23/2020	0.00	36,000,000	35,980,440	35,989,080	35,991,000
U.S. Treasuries	912828N48	US TREASURY	11/22/2019		1.75	50,000,000	50,058,594	50,013,166	50,201,500
5.5. 110d0d1100	3.232014-0	55 11(E/1001(1	,, _ 0 10	, 0 ., 2020	0	30,000,000	30,000,00	30,010,100	33,231,000

				Maturity				<u>Amortized</u>	
Type of Investment	CUSIP	Issuer Name	Settle Date	Date	Coupon	Par Value	Book Value	Book Value	Market Value
U.S. Treasuries	912796A58	TREASURY BILL	8/4/2020	1/5/2021	0.00	50,000,000	49,979,039	49,986,933	49,987,500
U.S. Treasuries	912796A58	TREASURY BILL	8/4/2020	1/5/2021	0.00	50,000,000	49,978,397	49,986,533	49,987,500
U.S. Treasuries	912796A66	TREASURY BILL	8/11/2020	1/12/2021	0.00	25,000,000	24,988,717	24,992,454	24,994,750
U.S. Treasuries	912796A66	TREASURY BILL	8/11/2020	1/12/2021	0.00	25,000,000	24,988,343	24,992,203	24,994,750
U.S. Treasuries	912796A66	TREASURY BILL	9/29/2020	1/12/2021	0.00	25,000,000	24,993,438	24,993,563	24,994,750
U.S. Treasuries	912796A66	TREASURY BILL	8/27/2020	1/12/2021	0.00	50,000,000	49,980,450	49,985,408	49,989,500
U.S. Treasuries	9127963U1	TREASURY BILL	8/31/2020	1/14/2021	0.00	25,000,000	24,990,408	24,992,594	24,992,625
U.S. Treasuries	9127963U1	TREASURY BILL	7/16/2020	1/14/2021	0.00	50,000,000	49,963,347	49,978,854	49,985,250
U.S. Treasuries	9128283Q1	US TREASURY	3/4/2019	1/15/2021	2.00	50,000,000	49,486,328	49,920,279	50,273,500
U.S. Treasuries	9128283Q1	US TREASURY	11/18/2019	1/15/2021	2.00	50,000,000	50,210,938	50,052,734	50,273,500
U.S. Treasuries	9128283Q1	US TREASURY	11/22/2019	1/15/2021	2.00	50,000,000	50,208,984	50,052,744	50,273,500
U.S. Treasuries	9128283Q1	US TREASURY	12/3/2019	1/15/2021	2.00	50,000,000	50,175,781	50,045,557	50,273,500
U.S. Treasuries	912796A74	TREASURY BILL	8/18/2020	1/19/2021	0.00	25,000,000	24,987,618	24,991,156	24,992,000
U.S. Treasuries	912796A74	TREASURY BILL	8/26/2020	1/19/2021	0.00	25,000,000	24,989,703	24,992,242	24,992,000
U.S. Treasuries	912796A74	TREASURY BILL	8/27/2020	1/19/2021	0.00	50,000,000	49,979,458	49,984,417	49,984,000
U.S. Treasuries	9127963V9	TREASURY BILL	7/24/2020	1/21/2021	0.00	25,000,000	24,984,163	24,990,200	24,992,025
U.S. Treasuries	9127963V9	TREASURY BILL	7/27/2020	1/21/2021	0.00	25,000,000	24,984,425	24,990,200	24,992,025
U.S. Treasuries	9127963V9	TREASURY BILL	7/28/2020	1/21/2021	0.00	25,000,000	24,985,127	24,990,589	24,992,025
U.S. Treasuries	912796A82	TREASURY BILL	8/25/2020	1/26/2021	0.00	50,000,000	49,975,403	49,981,313	49,979,500
U.S. Treasuries	912796A82	TREASURY BILL	8/25/2020	1/26/2021	0.00	50,000,000	49,975,938	49,981,719	49,979,500
U.S. Treasuries	912796B65	TREASURY BILL	9/1/2020	2/2/2021	0.00	50,000,000	49,976,258	49,980,883	49,983,650
U.S. Treasuries	912796B65	TREASURY BILL	9/4/2020	2/2/2021	0.00	50,000,000	49,975,882	49,980,194	49,983,650
U.S. Treasuries	9127963W7	TREASURY BILL	8/10/2020	2/4/2021	0.00	25,000,000	24,986,279	24,990,288	24,991,000
U.S. Treasuries	9127963W7	TREASURY BILL	8/18/2020	2/4/2021	0.00	25,000,000	24,986,424	24,989,938	24,991,000
U.S. Treasuries	9127963W7	TREASURY BILL	8/6/2020	2/4/2021	0.00	50,000,000	49,973,458	49,981,625	49,982,000
U.S. Treasuries	912796B73	TREASURY BILL	9/8/2020	2/9/2021	0.00	50,000,000	49,974,868	49,978,622	49,979,100
U.S. Treasuries	912796B73	TREASURY BILL	9/29/2020	2/9/2021	0.00	50,000,000	49,982,451	49,982,715	49,979,100
U.S. Treasuries	9127964C0	TREASURY BILL	8/24/2020	2/11/2021	0.00	25,000,000	24,987,531	24,990,302	24,990,300
U.S. Treasuries	9127964C0	TREASURY BILL	9/28/2020	2/11/2021	0.00	25,000,000	24,991,406	24,991,595	24,990,300
U.S. Treasuries	9127964C0	TREASURY BILL	8/13/2020	2/11/2021	0.00	50,000,000	49,969,667	49,977,833	49,980,600
U.S. Treasuries	9127964D8	TREASURY BILL	8/24/2020	2/18/2021	0.00	25,000,000	24,986,156	24,989,111	24,990,250
U.S. Treasuries	9127964D8	TREASURY BILL	8/31/2020	2/18/2021	0.00	25,000,000	24,987,591	24,989,840	24,990,250
U.S. Treasuries	9127964D8	TREASURY BILL	8/20/2020	2/18/2021	0.00	50,000,000	49,969,667	49,976,667	49,980,500
U.S. Treasuries	912796B99	TREASURY BILL	9/22/2020	2/23/2021	0.00	50,000,000	49,977,007	49,978,351	49,980,000
U.S. Treasuries	912796B99	TREASURY BILL	9/22/2020	2/23/2021	0.00	50,000,000	49,979,445	49,980,647	49,980,000
U.S. Treasuries	912796B99	TREASURY BILL	9/30/2020	2/23/2021	0.00	50,000,000	49,980,635	49,980,767	49,980,000
U.S. Treasuries	912796XE4	TREASURY BILL	8/27/2020	2/25/2021	0.00	50,000,000	49,971,942	49,977,338	49,979,500
U.S. Treasuries	912796XE4 912796XE4	TREASURY BILL	9/21/2020	2/25/2021	0.00	50.000.000	49,977,854	49,977,336	49,979,500
U.S. Treasuries	912796XE4 912796XE4	TREASURY BILL	8/27/2020	2/25/2021	0.00	100,000,000	99,939,333	99,951,000	99,959,000
	912796C23	TREASURY BILL	9/30/2020	3/2/2021	0.00	25,000,000	24,989,853	24,989,919	24,989,450
U.S. Treasuries	912796C23 912796C23		9/30/2020						
U.S. Treasuries	912796C23 912796C23	TREASURY BILL TREASURY BILL	9/30/2020	3/2/2021	0.00	25,000,000 50,000,000	24,989,641	24,989,708 49,978,678	24,989,450 49,978,900
U.S. Treasuries				3/2/2021	0.00		49,978,397		
U.S. Treasuries	912796C23	TREASURY BILL	9/29/2020	3/2/2021	0.00	50,000,000	49,977,542	49,977,833	49,978,900
U.S. Treasuries	9127964F3	TREASURY BILL	9/4/2020	3/4/2021	0.00	25,000,000	24,986,048	24,988,129	24,989,300
U.S. Treasuries	9127964F3	TREASURY BILL	9/3/2020	3/4/2021	0.00	150,000,000	149,912,792	149,926,208	149,935,800
U.S. Treasuries	9127964M8	TREASURY BILL	9/10/2020	3/11/2021	0.00	100,000,000	99,936,806	99,944,098	99,954,200
U.S. Treasuries	9128284B3	US TREASURY	11/22/2019	3/15/2021	2.38	50,000,000	50,472,656	50,162,815	50,515,500
U.S. Treasuries	9128284B3	US TREASURY	12/6/2019	3/15/2021	2.38	50,000,000	50,449,219	50,159,400	50,515,500
U.S. Treasuries	9127964N6	TREASURY BILL	9/17/2020	3/18/2021	0.00	50,000,000	49,972,194	49,974,333	49,975,500
U.S. Treasuries	9127964N6	TREASURY BILL	9/17/2020	3/18/2021	0.00	100,000,000	99,939,333	99,944,000	99,951,000

				Maturity				A use a utiliza al	
True of large states and	CHCID	Januar Nama	Cattle Date	<u>Maturity</u>	C	Day Value	Daals Value	<u>Amortized</u>	Mauliet Value
Type of Investment	CUSIP 9127962F5	Issuer Name	<u>Settle Date</u> 9/24/2020	<u>Date</u>	Coupon	Par Value	Book Value	Book Value	Market Value
U.S. Treasuries		TREASURY BILL		3/25/2021	0.00	25,000,000	24,987,108	24,987,604	24,987,000
U.S. Treasuries	9127962F5	TREASURY BILL	9/24/2020	3/25/2021	0.00	25,000,000	24,987,159	24,987,653	24,987,000
U.S. Treasuries U.S. Treasuries	9127962F5 912828C57	TREASURY BILL US TREASURY	9/24/2020 4/15/2019	3/25/2021 3/31/2021	0.00 2.25	100,000,000	99,946,917	99,948,958	99,948,000
U.S. Treasuries	9128284G2	US TREASURY	4/15/2019	4/15/2021	2.25	50,000,000 50,000,000	49,863,281 50,013,672	49,965,438 50,003,636	50,533,000 50,611,500
U.S. Treasuries	9128284G2 9128284G2	US TREASURY	12/9/2019	4/15/2021	2.38	50,000,000	50,462,891		50,611,500
U.S. Treasuries	9128284G2	US TREASURY	12/9/2019	4/15/2021	2.38	50,000,000	50,462,691	50,184,030 50,182,440	50,611,500
U.S. Treasuries	9128284T4	US TREASURY	11/26/2019	6/15/2021	2.56	50,000,000	50,732,422	50,762,440	50,883,000
U.S. Treasuries	9128284T4	US TREASURY	11/27/2019	6/15/2021	2.63	50,000,000	50,744,141	50,337,887	50,883,000
U.S. Treasuries	9128284T4 9128284T4	US TREASURY	12/11/2019	6/15/2021	2.63	50,000,000	50,697,266	50,324,633	50,883,000
U.S. Treasuries	9128284T4 9128284T4	US TREASURY	12/11/2019	6/15/2021	2.63	50,000,000	50,714,844	50,324,633	50,883,000
U.S. Treasuries	9128287A2	US TREASURY	11/8/2019	6/30/2021	1.63	50,000,000	49,933,594	49,969,896	50,558,500
U.S. Treasuries	9128287A2 9128287A2	US TREASURY	12/3/2019	6/30/2021	1.63	50,000,000	49,968,750	49,985,217	50,558,500
U.S. Treasuries	9128287A2 9128287A2	US TREASURY	12/9/2019	6/30/2021	1.63	50,000,000	49,988,750	49,989,730	50,558,500
U.S. Treasuries	912828S27	US TREASURY	8/15/2017	6/30/2021	1.13	25,000,000	24,519,531	24,907,641	25,187,500
U.S. Treasuries	912828Y20	US TREASURY	12/12/2019	7/15/2021	2.63	50,000,000	50,728,516	50,359,869	50,984,500
U.S. Treasuries	912828YC8	US TREASURY	12/9/2019	8/31/2021	2.63 1.50	50,000,000	49,865,234	49,928,666	50,625,000
U.S. Treasuries	912828T34	US TREASURY	12/11/2019	9/30/2021	1.13	50,000,000	49,498,047	49,722,745	50,488,500
U.S. Treasuries	912828T67	US TREASURY	11/10/2016		1.13	50,000,000	49,496,047	49,722,745	50,605,500
U.S. Treasuries	912828U65	US TREASURY	12/13/2016		1.75	100,000,000	99,312,500	99,838,838	101,883,000
U.S. Treasuries	912828U81	US TREASURY	11/22/2019		2.00	50,000,000	50,402,344	50,238,271	51,160,000
U.S. Treasuries	912828XW5	US TREASURY	8/15/2017	6/30/2022	1.75	25,000,000	24,977,539	24,991,962	25,708,000
U.S. Treasuries	912828S35	US TREASURY	1/9/2020	6/30/2023	1.73	50,000,000	49,605,469	49,688,233	51,691,500
U.S. Treasuries	912828WE6	US TREASURY	12/17/2019				51,960,938	51,564,359	54,019,500
	012020VVL0	00 INLACONI	12/11/2019	11/13/2023	2.75 0.57 \$	50,000,000 5.521,000,000			
Subtotals	0120201120	OF TREADORT	12/11/2019	11/15/2025	0.57 \$	5,521,000,000 5,521,000,000	\$ 5,524,406,162	\$ 5,523,025,898 \$	5,542,616,725
Subtotals					0.57 \$	5,521,000,000	\$ 5,524,406,162	\$ 5,523,025,898 \$	5,542,616,725
Subtotals Federal Agencies	3130ACK52 313384J75	FEDERAL HOME LOAN BANK FED HOME LN DISCOUNT NT	3/12/2018 7/9/2020	10/5/2020 10/7/2020		5,521,000,000 25,530,000	\$ 5,524,406,162 \$ 25,035,101	\$ 5,523,025,898 \$ \$ 25,527,890 \$	5,542,616,725 25,534,340
Subtotals Federal Agencies Federal Agencies	3130ACK52 313384J75	FEDERAL HOME LOAN BANK	3/12/2018	10/5/2020	0.57 \$ 1.70 \$	5,521,000,000 25,530,000 50,000,000	\$ 5,524,406,162 \$ 25,035,101 49,981,875	\$ 5,523,025,898 \$ \$ 25,527,890 \$ 49,998,792	5,542,616,725 25,534,340 49,999,500
Subtotals Federal Agencies Federal Agencies Federal Agencies	3130ACK52	FEDERAL HOME LOAN BANK FED HOME LN DISCOUNT NT	3/12/2018 7/9/2020 7/13/2020	10/5/2020 10/7/2020	0.57 \$ 1.70 \$ 0.00	5,521,000,000 25,530,000 50,000,000 13,500,000	\$ 5,524,406,162 \$ 25,035,101 49,981,875 13,495,380	\$ 5,523,025,898 \$ \$ 25,527,890 \$ 49,998,792 13,499,580	5,542,616,725 25,534,340 49,999,500 13,499,865
Federal Agencies Federal Agencies Federal Agencies Federal Agencies Federal Agencies	3130ACK52 313384J75 313384J91	FEDERAL HOME LOAN BANK FED HOME LN DISCOUNT NT FED HOME LN DISCOUNT NT	3/12/2018 7/9/2020 7/13/2020 7/7/2020	10/5/2020 10/7/2020 10/9/2020	0.57 \$ 1.70 \$ 0.00 0.00	5,521,000,000 25,530,000 50,000,000	\$ 5,524,406,162 \$ 25,035,101 49,981,875 13,495,380 31,806,007	\$ 5,523,025,898 \$ \$ 25,527,890 \$ 49,998,792 13,499,580 31,817,409	5,542,616,725 25,534,340 49,999,500 13,499,865 31,818,364
Federal Agencies Federal Agencies Federal Agencies Federal Agencies Federal Agencies	3130ACK52 313384J75 313384J91 313396K51	FEDERAL HOME LOAN BANK FED HOME LN DISCOUNT NT FED HOME LN DISCOUNT NT FREDDIE MAC DISCOUNT NT	3/12/2018 7/9/2020 7/13/2020 7/7/2020 6/8/2020	10/5/2020 10/7/2020 10/9/2020 10/13/2020	0.57 \$ 1.70 \$ 0.00 0.00 0.00	5,521,000,000 25,530,000 50,000,000 13,500,000 31,819,000	\$ 5,524,406,162 \$ 25,035,101 49,981,875 13,495,380 31,806,007 24,985,333	\$ 5,523,025,898 \$ \$ 25,527,890 \$ 49,998,792 13,499,580 31,817,409 24,998,510	5,542,616,725 25,534,340 49,999,500 13,499,865 31,818,364 24,999,500
Federal Agencies	3130ACK52 313384J75 313384J91 313396K51 313384K65	FEDERAL HOME LOAN BANK FED HOME LN DISCOUNT NT FED HOME LN DISCOUNT NT FREDDIE MAC DISCOUNT NT FED HOME LN DISCOUNT NT	3/12/2018 7/9/2020 7/13/2020 7/7/2020 6/8/2020	10/5/2020 10/7/2020 10/9/2020 10/13/2020 10/14/2020 10/14/2020	0.57 \$ 1.70 \$ 0.00 0.00 0.00 0.00 0.00	5,521,000,000 25,530,000 50,000,000 13,500,000 31,819,000 25,000,000	\$ 5,524,406,162 \$ 25,035,101 49,981,875 13,495,380 31,806,007	\$ 5,523,025,898 \$ \$ 25,527,890 \$ 49,998,792 13,499,580 31,817,409	5,542,616,725 25,534,340 49,999,500 13,499,865 31,818,364
Federal Agencies	3130ACK52 313384J75 313384J91 313396K51 313384K65 313384K65	FEDERAL HOME LOAN BANK FED HOME LN DISCOUNT NT FED HOME LN DISCOUNT NT FREDDIE MAC DISCOUNT NT FED HOME LN DISCOUNT NT FED HOME LN DISCOUNT NT	3/12/2018 7/9/2020 7/13/2020 7/7/2020 6/8/2020 6/8/2020	10/5/2020 10/7/2020 10/9/2020 10/13/2020 10/14/2020 10/14/2020 10/20/2020	0.57 \$ 1.70 \$ 0.00 0.00 0.00 0.00 0.00 0.00	5,521,000,000 25,530,000 50,000,000 13,500,000 31,819,000 25,000,000 25,000,000 112,500,000	\$ 5,524,406,162 \$ 25,035,101 49,981,875 13,495,380 31,806,007 24,985,333 24,985,333 112,450,838	\$ 5,523,025,898 \$ \$ 25,527,890 \$ 49,998,792 13,499,580 31,817,409 24,998,510 24,998,510 112,497,611	5,542,616,725 25,534,340 49,999,500 13,499,865 31,818,364 24,999,500 24,999,500 112,503,375
Federal Agencies	3130ACK52 313384J75 313384J91 313396K51 313384K65 313384K65 3133EKR57	FEDERAL HOME LOAN BANK FED HOME LN DISCOUNT NT FED HOME LN DISCOUNT NT FREDDIE MAC DISCOUNT NT FED HOME LN DISCOUNT NT FED HOME LN DISCOUNT NT FED HOME LN DISCOUNT NT FEDERAL FARM CREDIT BANK	3/12/2018 7/9/2020 7/13/2020 7/7/2020 6/8/2020 6/8/2020 9/25/2019	10/5/2020 10/7/2020 10/9/2020 10/13/2020 10/14/2020 10/14/2020 10/20/2020 10/21/2020	0.57 \$ 1.70 \$ 0.00 0.00 0.00 0.00 0.00 0.00 0.20	5,521,000,000 25,530,000 50,000,000 13,500,000 31,819,000 25,000,000 25,000,000	\$ 5,524,406,162 \$ 25,035,101 49,981,875 13,495,380 31,806,007 24,985,333 24,985,333	\$ 5,523,025,898 \$ \$ 25,527,890 \$ 49,998,792 13,499,580 31,817,409 24,998,510 24,998,510	5,542,616,725 25,534,340 49,999,500 13,499,865 31,818,364 24,999,500 24,999,500
Federal Agencies	3130ACK52 313384J75 313384J91 313396K51 313384K65 313384K65 3133EKR57 3130AHDF7	FEDERAL HOME LOAN BANK FED HOME LN DISCOUNT NT FED HOME LN DISCOUNT NT FREDDIE MAC DISCOUNT NT FED HOME LN DISCOUNT NT FED HOME LN DISCOUNT NT FEDERAL FARM CREDIT BANK FEDERAL HOME LOAN BANK	3/12/2018 7/9/2020 7/13/2020 7/7/2020 6/8/2020 6/8/2020 9/25/2019 2/12/2020	10/5/2020 10/7/2020 10/9/2020 10/13/2020 10/14/2020 10/14/2020 10/20/2020 10/21/2020 10/21/2020	0.57 \$ 1.70 \$ 0.00 0.00 0.00 0.00 0.00 0.00 0.20 1.63	5,521,000,000 25,530,000 50,000,000 13,500,000 31,819,000 25,000,000 25,000,000 112,500,000 50,000,000	\$ 5,524,406,162 \$ 25,035,101 49,981,875 13,495,380 31,806,007 24,985,333 24,985,333 112,450,838 50,019,700	\$ 5,523,025,898 \$ \$ 25,527,890 \$ 49,998,792 13,499,580 31,817,409 24,998,510 24,998,510 112,497,611 50,001,563	5,542,616,725 25,534,340 49,999,500 13,499,865 31,818,364 24,999,500 24,999,500 112,503,375 50,041,000
Federal Agencies	3130ACK52 313384J75 313384J91 313396K51 313384K65 313384K65 3133EKR57 3130AHDF7 313384L56	FEDERAL HOME LOAN BANK FED HOME LN DISCOUNT NT FED HOME LN DISCOUNT NT FREDDIE MAC DISCOUNT NT FED HOME LN DISCOUNT NT FED HOME LN DISCOUNT NT FEDERAL FARM CREDIT BANK FEDERAL HOME LOAN BANK FED HOME LN DISCOUNT NT	3/12/2018 7/9/2020 7/13/2020 7/7/2020 6/8/2020 6/8/2020 9/25/2019 2/12/2020 7/15/2020	10/5/2020 10/7/2020 10/9/2020 10/13/2020 10/14/2020 10/14/2020 10/20/2020 10/21/2020 10/21/2020 11/2/2020	0.57 \$ 1.70 \$ 0.00 0.00 0.00 0.00 0.00 0.00 0.20 1.63 0.00	5,521,000,000 25,530,000 50,000,000 13,500,000 31,819,000 25,000,000 25,000,000 112,500,000 50,000,000 50,000,000	\$ 5,524,406,162 \$ 25,035,101 49,981,875 13,495,380 31,806,007 24,985,333 24,985,333 112,450,838 50,019,700 49,980,944	\$ 5,523,025,898 \$ \$ 25,527,890 \$ 49,998,792 13,499,580 31,817,409 24,998,510 24,998,510 112,497,611 50,001,563 49,996,111 25,000,000	5,542,616,725 25,534,340 49,999,500 13,499,865 31,818,364 24,999,500 24,999,500 112,503,375 50,041,000 49,998,500
Federal Agencies	3130ACK52 313384J75 313384J91 313396K51 313384K65 313384K65 3133EKR57 3130AHDF7 313384L56 3132X0KR1	FEDERAL HOME LOAN BANK FED HOME LN DISCOUNT NT FED HOME LN DISCOUNT NT FREDDIE MAC DISCOUNT NT FED HOME LN DISCOUNT NT FED HOME LN DISCOUNT NT FEDERAL FARM CREDIT BANK FEDERAL HOME LOAN BANK FED HOME LN DISCOUNT NT FARMER MAC	3/12/2018 7/9/2020 7/13/2020 7/7/2020 6/8/2020 6/8/2020 9/25/2019 2/12/2020 7/15/2020 11/2/2016	10/5/2020 10/7/2020 10/9/2020 10/13/2020 10/14/2020 10/14/2020 10/20/2020 10/21/2020 10/21/2020 11/2/2020 11/16/2020	0.57 \$ 1.70 \$ 0.00 0.00 0.00 0.00 0.00 0.00 0.20 1.63 0.00 0.36	5,521,000,000 25,530,000 50,000,000 13,500,000 31,819,000 25,000,000 25,000,000 50,000,000 50,000,000 25,000,000	\$ 5,524,406,162 \$ 25,035,101 49,981,875 13,495,380 31,806,007 24,985,333 24,985,333 112,450,838 50,019,700 49,980,944 25,000,000	\$ 5,523,025,898 \$ \$ 25,527,890 \$ 49,998,792 13,499,580 31,817,409 24,998,510 24,998,510 112,497,611 50,001,563 49,996,111	5,542,616,725 25,534,340 49,999,500 13,499,865 31,818,364 24,999,500 24,999,500 112,503,375 50,041,000 49,998,500 25,004,500
Federal Agencies	3130ACK52 313384J75 313384J91 313396K51 313384K65 313384K65 3133EKR57 3130AHDF7 313384L56 3132X0KR1 3133EJT90	FEDERAL HOME LOAN BANK FED HOME LN DISCOUNT NT FED HOME LN DISCOUNT NT FREDDIE MAC DISCOUNT NT FED HOME LN DISCOUNT NT FED HOME LN DISCOUNT NT FEDERAL FARM CREDIT BANK FEDERAL HOME LOAN BANK FED HOME LN DISCOUNT NT FARMER MAC FEDERAL FARM CREDIT BANK	3/12/2018 7/9/2020 7/13/2020 7/7/2020 6/8/2020 6/8/2020 9/25/2019 2/12/2020 7/15/2020 11/2/2016 11/16/2018	10/5/2020 10/7/2020 10/9/2020 10/13/2020 10/14/2020 10/14/2020 10/20/2020 10/21/2020 10/21/2020 11/2/2020 11/16/2020 11/17/2020	0.57 \$ 1.70 \$ 0.00 0.00 0.00 0.00 0.00 0.20 1.63 0.00 0.36 2.95	5,521,000,000 25,530,000 50,000,000 13,500,000 31,819,000 25,000,000 112,500,000 50,000,000 50,000,000 50,000,00	\$ 5,524,406,162 \$ 25,035,101 49,981,875 13,495,380 31,806,007 24,985,333 24,985,333 112,450,838 50,019,700 49,980,944 25,000,000 49,947,835 49,952,000	\$ 5,523,025,898 \$ \$ 25,527,890 \$ 49,998,792 13,499,580 31,817,409 24,998,510 24,998,510 112,497,611 50,001,563 49,996,111 25,000,000 49,996,717 49,997,945	5,542,616,725 25,534,340 49,999,500 13,499,865 31,818,364 24,999,500 24,999,500 112,503,375 50,041,000 49,998,500 25,004,500 50,180,500 50,114,500
Federal Agencies	3130ACK52 313384J75 313384J91 313396K51 313384K65 313384K65 3133EKR57 3130AHDF7 313384L56 3132X0KR1 3133EJT90 3137EAEK1	FEDERAL HOME LOAN BANK FED HOME LN DISCOUNT NT FED HOME LN DISCOUNT NT FREDDIE MAC DISCOUNT NT FED HOME LN DISCOUNT NT FED HOME LN DISCOUNT NT FEDERAL FARM CREDIT BANK FEDERAL HOME LOAN BANK FED HOME LN DISCOUNT NT FARMER MAC FEDERAL FARM CREDIT BANK FREDDIE MAC	3/12/2018 7/9/2020 7/13/2020 7/7/2020 6/8/2020 6/8/2020 9/25/2019 2/12/2020 7/15/2020 11/2/2016 11/16/2018 11/15/2017	10/5/2020 10/7/2020 10/9/2020 10/13/2020 10/14/2020 10/14/2020 10/21/2020 10/21/2020 11/2/2020 11/16/2020 11/17/2020 11/17/2020 11/17/2020	0.57 \$ 1.70 \$ 0.00 0.00 0.00 0.00 0.00 0.20 1.63 0.00 0.36 2.95 1.88	5,521,000,000 25,530,000 50,000,000 13,500,000 31,819,000 25,000,000 25,000,000 112,500,000 50,000,000 25,000,000 50,000,000 50,000,000	\$ 5,524,406,162 \$ 25,035,101 49,981,875 13,495,380 31,806,007 24,985,333 24,985,333 112,450,838 50,019,700 49,980,944 25,000,000 49,947,835	\$ 5,523,025,898 \$ \$ 25,527,890 \$ 49,998,792 13,499,580 31,817,409 24,998,510 24,998,510 112,497,611 50,001,563 49,996,111 25,000,000 49,996,717	5,542,616,725 25,534,340 49,999,500 13,499,865 31,818,364 24,999,500 24,999,500 112,503,375 50,041,000 49,998,500 25,004,500 50,180,500
Federal Agencies	3130ACK52 313384J75 313384J91 313396K51 313384K65 313384K65 3133EKR57 3130AHDF7 313384L56 3132X0KR1 3132X0KR1 3134GBX56 3134GBX56 3134GBLR1	FEDERAL HOME LOAN BANK FED HOME LN DISCOUNT NT FED HOME LN DISCOUNT NT FREDDIE MAC DISCOUNT NT FED HOME LN DISCOUNT NT FED HOME LN DISCOUNT NT FEDERAL FARM CREDIT BANK FEDERAL HOME LOAN BANK FED HOME LN DISCOUNT NT FARMER MAC FEDERAL FARM CREDIT BANK FREDDIE MAC FREDDIE MAC FREDDIE MAC	3/12/2018 7/9/2020 7/13/2020 7/7/2020 6/8/2020 6/8/2020 9/25/2019 2/12/2020 7/15/2020 11/2/2016 11/16/2018 11/15/2017 11/24/2017	10/5/2020 10/7/2020 10/9/2020 10/13/2020 10/14/2020 10/14/2020 10/21/2020 10/21/2020 11/2/2020 11/16/2020 11/17/2020 11/17/2020 11/24/2020 11/25/2020	0.57 \$ 1.70 \$ 0.00 0.00 0.00 0.00 0.00 0.20 1.63 0.00 0.36 2.95 1.88 2.25	5,521,000,000 25,530,000 50,000,000 13,500,000 31,819,000 25,000,000 112,500,000 50,000,000 50,000,000 50,000,00	\$ 5,524,406,162 \$ 25,035,101 49,981,875 13,495,380 31,806,007 24,985,333 24,985,333 112,450,838 50,019,700 49,980,944 25,000,000 49,947,835 49,952,000 60,223,200	\$ 5,523,025,898 \$ \$ 25,527,890 \$ 49,998,792 13,499,580 31,817,409 24,998,510 24,998,510 112,497,611 50,001,563 49,996,111 25,000,000 49,996,717 49,997,945 60,010,997	5,542,616,725 25,534,340 49,999,500 13,499,865 31,818,364 24,999,500 24,999,500 112,503,375 50,041,000 49,998,500 25,004,500 50,180,500 50,114,500 60,186,600
Federal Agencies	3130ACK52 313384J75 313384J91 313396K51 313384K65 313384K65 3133EKR57 3130AHDF7 313384L56 3132X0KR1 3132X0KR1 3134GBX56 3134GBX56 3134GBLR1	FEDERAL HOME LOAN BANK FED HOME LN DISCOUNT NT FED HOME LN DISCOUNT NT FREDDIE MAC DISCOUNT NT FED HOME LN DISCOUNT NT FED HOME LN DISCOUNT NT FEDERAL FARM CREDIT BANK FEDERAL HOME LOAN BANK FEDERAL HOME LOAN BANK FED HOME LN DISCOUNT NT FARMER MAC FEDERAL FARM CREDIT BANK FREDDIE MAC FREDDIE MAC FREDDIE MAC	3/12/2018 7/9/2020 7/13/2020 7/13/2020 6/8/2020 6/8/2020 9/25/2019 2/12/2020 7/15/2020 11/2/2016 11/16/2018 11/15/2017 11/24/2017 5/25/2017	10/5/2020 10/7/2020 10/9/2020 10/13/2020 10/14/2020 10/20/2020 10/21/2020 10/21/2020 11/2/2020 11/16/2020 11/17/2020 11/25/2020 11/25/2020 11/25/2020	0.57 \$ 1.70 \$ 0.00 0.00 0.00 0.00 0.20 1.63 0.00 0.36 2.95 1.88 2.25 1.75	5,521,000,000 25,530,000 50,000,000 13,500,000 31,819,000 25,000,000 112,500,000 50,000,000 50,000,000 50,000,00	\$ 5,524,406,162 \$ 25,035,101 49,981,875 13,495,380 31,806,007 24,985,333 24,985,333 112,450,838 50,019,700 49,980,944 25,000,000 49,947,835 49,952,000 60,223,200 24,712,529	\$ 5,523,025,898 \$ \$ 25,527,890 \$ 49,998,792 13,499,580 31,817,409 24,998,510 24,998,510 112,497,611 50,001,563 49,996,111 25,000,000 49,996,717 49,997,945 60,010,997 24,714,894	5,542,616,725 25,534,340 49,999,500 13,499,865 31,818,364 24,999,500 24,999,500 112,503,375 50,041,000 49,998,500 25,004,500 50,180,500 50,114,500 60,186,600 24,774,069
Federal Agencies	3130ACK52 313384J75 313384J91 313396K51 313384K65 3133EKR57 3130AHDF7 313384L56 3132X0KR1 3137EAEK1 3134GBX56 3134GBLR1 3133EHW58	FEDERAL HOME LOAN BANK FED HOME LN DISCOUNT NT FED HOME LN DISCOUNT NT FREDDIE MAC DISCOUNT NT FED HOME LN DISCOUNT NT FED HOME LN DISCOUNT NT FEDERAL FARM CREDIT BANK FEDERAL HOME LOAN BANK FED HOME LN DISCOUNT NT FARMER MAC FEDERAL FARM CREDIT BANK FREDDIE MAC FREDDIE MAC FREDDIE MAC FEDERAL FARM CREDIT BANK	3/12/2018 7/9/2020 7/13/2020 7/7/2020 6/8/2020 6/8/2020 9/25/2019 2/12/2020 7/15/2020 11/2/2016 11/16/2018 11/15/2017 11/24/2017 5/25/2017	10/5/2020 10/7/2020 10/9/2020 10/13/2020 10/14/2020 10/20/2020 10/21/2020 10/21/2020 11/2/2020 11/16/2020 11/17/2020 11/25/2020 11/25/2020 11/27/2020 11/27/2020	0.57 \$ 1.70 \$ 0.00 0.00 0.00 0.00 0.20 1.63 0.00 0.36 2.95 1.88 2.25 1.75 1.90	5,521,000,000 25,530,000 50,000,000 13,500,000 25,000,000 112,500,000 50,000,000 25,000,000 50,000,000 50,000,000 50,000,00	\$ 5,524,406,162 \$ 25,035,101 49,981,875 13,495,380 31,806,007 24,985,333 24,985,333 112,450,838 50,019,700 49,980,944 25,000,000 49,947,835 49,952,000 60,223,200 24,712,529 24,992,629	\$ 5,523,025,898 \$ \$ 25,527,890 \$ 49,998,792 13,499,580 31,817,409 24,998,510 24,998,510 112,497,611 50,001,563 49,996,111 25,000,000 49,996,717 49,997,945 60,010,997 24,714,894 24,999,617	5,542,616,725 25,534,340 49,999,500 13,499,865 31,818,364 24,999,500 112,503,375 50,041,000 49,998,500 25,004,500 50,180,500 50,114,500 60,186,600 24,774,069 25,068,500
Federal Agencies	3130ACK52 313384J75 313384J91 313396K51 313384K65 3133EKR57 3130AHDF7 313384L56 3132X0KR1 3133EJT90 3137EAEK1 3134GBX56 3134GBLR1 3133EHW58	FEDERAL HOME LOAN BANK FED HOME LN DISCOUNT NT FED HOME LN DISCOUNT NT FREDDIE MAC DISCOUNT NT FED HOME LN DISCOUNT NT FED HOME LN DISCOUNT NT FEDERAL FARM CREDIT BANK FEDERAL HOME LOAN BANK FED HOME LN DISCOUNT NT FARMER MAC FEDERAL FARM CREDIT BANK FREDDIE MAC FREDDIE MAC FREDDIE MAC FEDERAL FARM CREDIT BANK FEDERAL FARM CREDIT BANK FEDERAL FARM CREDIT BANK	3/12/2018 7/9/2020 7/13/2020 7/13/2020 7/7/2020 6/8/2020 9/25/2019 2/12/2020 7/15/2020 11/2/2016 11/16/2018 11/15/2017 11/24/2017 5/25/2017 11/27/2017	10/5/2020 10/7/2020 10/9/2020 10/13/2020 10/14/2020 10/20/2020 10/21/2020 11/2/2020 11/2/2020 11/17/2020 11/24/2020 11/25/2020 11/25/2020 11/27/2020 11/27/2020 11/27/2020	0.57 \$ 1.70 \$ 0.00 0.00 0.00 0.00 0.20 1.63 0.00 0.36 2.95 1.88 2.25 1.75 1.90 1.90	5,521,000,000 25,530,000 50,000,000 13,500,000 31,819,000 25,000,000 50,000,000 50,000,000 50,000,00	\$ 5,524,406,162 \$ 25,035,101 49,981,875 13,495,380 31,806,007 24,985,333 24,985,333 112,450,838 50,019,700 49,980,944 25,000,000 49,947,835 49,952,000 60,223,200 24,712,529 24,992,629 24,992,629	\$ 5,523,025,898 \$ \$ 25,527,890 \$ 49,998,792 13,499,580 31,817,409 24,998,510 24,998,510 112,497,611 50,001,563 49,996,111 25,000,000 49,996,717 49,997,945 60,010,997 24,714,894 24,999,617 24,999,617	5,542,616,725 25,534,340 49,999,500 13,499,865 31,818,364 24,999,500 112,503,375 50,041,000 49,998,500 25,004,500 50,180,500 50,114,500 60,186,600 24,774,069 25,068,500 25,068,500
Federal Agencies	3130ACK52 313384J75 313384J91 313396K51 313384K65 3133EKR57 3130AHDF7 313384L56 3132X0KR1 3133EJT90 3137EAEK1 3134GBLR1 3134GBLR1 3133EHW58 3133EHW58 3130A3UQ5	FEDERAL HOME LOAN BANK FED HOME LN DISCOUNT NT FED HOME LN DISCOUNT NT FREDDIE MAC DISCOUNT NT FED HOME LN DISCOUNT NT FED HOME LN DISCOUNT NT FEDERAL FARM CREDIT BANK FEDERAL HOME LOAN BANK FED HOME LN DISCOUNT NT FARMER MAC FEDERAL FARM CREDIT BANK FREDDIE MAC FREDDIE MAC FREDDIE MAC FEDERAL FARM CREDIT BANK	3/12/2018 7/9/2020 7/13/2020 7/77/2020 6/8/2020 9/25/2019 2/12/2020 7/15/2020 11/2/2016 11/16/2018 11/15/2017 11/24/2017 11/27/2017 11/27/2017	10/5/2020 10/7/2020 10/9/2020 10/13/2020 10/14/2020 10/20/2020 10/21/2020 11/2/2020 11/2/2020 11/16/2020 11/17/2020 11/25/2020 11/27/2020 11/27/2020 11/27/2020 11/27/2020 12/11/2020	1.70 \$ 0.00 0.00 0.00 0.00 0.00 0.20 1.63 0.00 0.36 2.95 1.88 2.25 1.75 1.90 1.90 1.88	5,521,000,000 25,530,000 50,000,000 13,500,000 31,819,000 25,000,000 112,500,000 50,000,000 50,000,000 50,000,00	\$ 5,524,406,162 \$ 25,035,101 49,981,875 13,495,380 31,806,007 24,985,333 24,985,333 112,450,838 50,019,700 49,980,944 25,000,000 49,947,835 49,952,000 60,223,200 24,712,529 24,992,629 24,992,629 9,957,600	\$ 5,523,025,898 \$ \$ 25,527,890 \$ 49,998,792 13,499,580 31,817,409 24,998,510 112,497,611 50,001,563 49,996,111 25,000,000 49,996,717 49,997,945 60,010,997 24,714,894 24,999,617 24,999,617 9,997,248	5,542,616,725 25,534,340 49,999,500 13,499,865 31,818,364 24,999,500 24,999,500 112,503,375 50,041,000 49,998,500 25,004,500 50,180,500 50,114,500 60,186,600 24,774,069 25,068,500 10,034,300
Federal Agencies	3130ACK52 313384J75 313384J91 313396K51 313384K65 313384K65 3133EKR57 3130AHDF7 313384L56 3132X0KR1 3133EJT90 3137EAEK1 3134GBLR1 3134GBLR1 3133EHW58 3133EHW58 3133EHW58 3130A3UQ5 3132X0ZY0	FEDERAL HOME LOAN BANK FED HOME LN DISCOUNT NT FED HOME LN DISCOUNT NT FREDDIE MAC DISCOUNT NT FED HOME LN DISCOUNT NT FED HOME LN DISCOUNT NT FEDERAL FARM CREDIT BANK FEDERAL HOME LOAN BANK FED HOME LN DISCOUNT NT FARMER MAC FEDERAL FARM CREDIT BANK FREDDIE MAC FREDDIE MAC FREDDIE MAC FREDDIE MAC FEDERAL FARM CREDIT BANK FEDERAL HOME LOAN BANK FARMER MAC	3/12/2018 7/9/2020 7/13/2020 7/77/2020 6/8/2020 9/25/2019 2/12/2020 7/15/2020 11/2/2016 11/16/2018 11/15/2017 11/24/2017 11/27/2017 11/27/2017 11/27/2017 12/13/2017	10/5/2020 10/7/2020 10/9/2020 10/13/2020 10/14/2020 10/20/2020 10/21/2020 11/2/2020 11/2/2020 11/16/2020 11/17/2020 11/25/2020 11/27/2020 11/27/2020 11/27/2020 11/27/2020 11/27/2020 12/11/2020 12/15/2020 12/15/2020	0.57 \$ 1.70 \$ 0.00 0.00 0.00 0.00 0.00 0.20 1.63 0.00 0.36 2.95 1.88 2.25 1.75 1.90 1.90 1.88 2.05	5,521,000,000 25,530,000 50,000,000 13,500,000 31,819,000 25,000,000 112,500,000 50,000,000 50,000,000 50,000,00	\$ 5,524,406,162 \$ 25,035,101 49,981,875 13,495,380 31,806,007 24,985,333 24,985,333 112,450,838 50,019,700 49,980,944 25,000,000 49,947,835 49,952,000 60,223,200 24,712,529 24,992,629 24,992,629 9,957,600 12,741,458	\$ 5,523,025,898 \$ \$ 25,527,890 \$ 49,998,792 \$ 13,499,580 \$ 31,817,409 \$ 24,998,510 \$ 112,497,611 \$ 50,001,563 \$ 49,996,111 \$ 25,000,000 \$ 49,996,717 \$ 49,997,945 \$ 60,010,997 \$ 24,714,894 \$ 24,999,617 \$ 24,999,617 \$ 9,997,248 \$ 12,749,415	5,542,616,725 25,534,340 49,999,500 13,499,865 31,818,364 24,999,500 212,503,375 50,041,000 49,998,500 25,004,500 50,180,500 50,114,500 60,186,600 24,774,069 25,068,500 25,068,500 10,034,300 12,800,873
Federal Agencies	3130ACK52 313384J75 313384J91 313396K51 313384K65 313384K65 3133EKR57 3130AHDF7 313384L56 3132X0KR1 3133EJT90 3137EAEK1 3134GBX56 3134GBLR1 3133EHW58 3133EHW58 3133EHW58 3133EHW58 3130A3UQ5 3132X0ZY0 313384T74	FEDERAL HOME LOAN BANK FED HOME LN DISCOUNT NT FED HOME LN DISCOUNT NT FREDDIE MAC DISCOUNT NT FED HOME LN DISCOUNT NT FED HOME LN DISCOUNT NT FEDERAL FARM CREDIT BANK FEDERAL HOME LOAN BANK FED HOME LN DISCOUNT NT FARMER MAC FEDERAL FARM CREDIT BANK FREDDIE MAC FREDDIE MAC FREDDIE MAC FEDERAL FARM CREDIT BANK FEDERAL HOME LOAN BANK FARMER MAC FED HOME LN DISCOUNT NT	3/12/2018 7/9/2020 7/13/2020 7/7/2020 6/8/2020 9/25/2019 2/12/2020 7/15/2020 11/2/2016 11/16/2018 11/15/2017 11/24/2017 5/25/2017 11/27/2017 11/27/2017 12/13/2017 12/13/2017 6/19/2020	10/5/2020 10/7/2020 10/9/2020 10/13/2020 10/14/2020 10/20/2020 10/21/2020 11/2/2020 11/2/2020 11/16/2020 11/17/2020 11/25/2020 11/27/2020 11/27/2020 11/27/2020 12/11/2020 12/15/2020 12/15/2020 12/18/2020	0.57 \$ 1.70 \$ 0.00 0.00 0.00 0.00 0.00 0.20 1.63 0.00 0.36 2.95 1.88 2.25 1.75 1.90 1.90 1.88 2.05 0.00	5,521,000,000 25,530,000 50,000,000 13,500,000 31,819,000 25,000,000 25,000,000 50,000,000 50,000,000 50,000,00	\$ 5,524,406,162 \$ 25,035,101 49,981,875 13,495,380 31,806,007 24,985,333 24,985,333 112,450,838 50,019,700 49,980,944 25,000,000 49,947,835 49,952,000 60,223,200 24,712,529 24,992,629 24,992,629 9,957,600 12,741,458 24,978,514	\$ 5,523,025,898 \$ \$ 25,527,890 \$ 49,998,792 \$ 13,499,580 \$ 31,817,409 \$ 24,998,510 \$ 24,998,510 \$ 112,497,611 \$ 50,001,563 \$ 49,996,111 \$ 25,000,000 \$ 49,996,717 \$ 49,997,945 \$ 60,010,997 \$ 24,714,894 \$ 24,999,617 \$ 9,997,248 \$ 12,749,415 \$ 24,990,792	5,542,616,725 25,534,340 49,999,500 13,499,865 31,818,364 24,999,500 24,999,500 112,503,375 50,041,000 49,998,500 25,004,500 50,180,500 50,114,500 60,186,600 24,774,069 25,068,500 10,034,300 12,800,873 24,995,250
Federal Agencies	3130ACK52 313384J75 313384J91 313396K51 313384K65 313384K65 3133EKR57 3130AHDF7 313384L56 3132X0KR1 3133EJT90 3137EAEK1 3134GBX56 3134GBLR1 3133EHW58 3133EHW58 3133EHW58 3130A3UQ5 3132X0ZY0 313384T74 313384T74	FEDERAL HOME LOAN BANK FED HOME LN DISCOUNT NT FED HOME LN DISCOUNT NT FREDDIE MAC DISCOUNT NT FED HOME LN DISCOUNT NT FED HOME LN DISCOUNT NT FEDERAL FARM CREDIT BANK FEDERAL HOME LOAN BANK FED HOME LN DISCOUNT NT FARMER MAC FEDERAL FARM CREDIT BANK FREDDIE MAC FREDDIE MAC FREDDIE MAC FEDERAL FARM CREDIT BANK FEDERAL HOME LOAN BANK FARMER MAC FED HOME LN DISCOUNT NT	3/12/2018 7/9/2020 7/13/2020 7/7/2020 6/8/2020 6/8/2020 9/25/2019 2/12/2020 7/15/2020 11/2/2016 11/16/2018 11/15/2017 11/24/2017 5/25/2017 11/27/2017 11/27/2017 12/13/2017 12/15/2017 6/19/2020 6/19/2020	10/5/2020 10/7/2020 10/9/2020 10/13/2020 10/14/2020 10/20/2020 10/21/2020 11/2/2020 11/2/2020 11/16/2020 11/17/2020 11/25/2020 11/27/2020 11/27/2020 11/27/2020 12/11/2020 12/11/2020 12/18/2020 12/18/2020 12/18/2020	1.70 \$ 0.00 0.00 0.00 0.00 0.00 0.20 1.63 0.00 0.36 2.95 1.88 2.25 1.75 1.90 1.90 1.88 2.05 0.00 0.00	5,521,000,000 25,530,000 50,000,000 13,500,000 31,819,000 25,000,000 25,000,000 50,000,000 50,000,000 50,000,00	\$ 5,524,406,162 \$ 25,035,101 49,981,875 13,495,380 31,806,007 24,985,333 24,985,333 112,450,838 50,019,700 49,980,944 25,000,000 49,947,835 49,952,000 60,223,200 24,712,529 24,992,629 24,992,629 24,992,629 9,957,600 12,741,458 24,978,514 24,978,514	\$ 5,523,025,898 \$ \$ 25,527,890 \$ 49,998,792 \$ 13,499,580 \$ 31,817,409 \$ 24,998,510 \$ 112,497,611 \$ 50,001,563 \$ 49,996,111 \$ 25,000,000 \$ 49,996,717 \$ 49,997,945 \$ 60,010,997 \$ 24,714,894 \$ 24,999,617 \$ 24,999,617 \$ 24,999,617 \$ 24,999,617 \$ 24,999,617 \$ 24,999,617 \$ 24,999,617 \$ 24,999,617 \$ 24,999,617 \$ 24,999,617 \$ 24,999,617 \$ 24,999,617 \$ 24,990,792 \$ 24,990,792 \$ 24,990,792	5,542,616,725 25,534,340 49,999,500 13,499,865 31,818,364 24,999,500 24,999,500 112,503,375 50,041,000 49,998,500 25,004,500 50,114,500 60,186,600 24,774,069 25,068,500 25,068,500 10,034,300 12,800,873 24,995,250 24,995,250
Federal Agencies	3130ACK52 313384J75 313384J91 313396K51 313384K65 313384K65 3133EKR57 3130AHDF7 3133EJT90 3137EAEK1 3133EJT90 3137EAEK1 3134GBX56 3134GBLR1 3133EHW58 3133EHW58 3133EHW58 3133EHW58 3133EHW58 3132X0ZY0 313384T74 3133EGX75	FEDERAL HOME LOAN BANK FED HOME LN DISCOUNT NT FED HOME LN DISCOUNT NT FREDDIE MAC DISCOUNT NT FED HOME LN DISCOUNT NT FED HOME LN DISCOUNT NT FEDERAL FARM CREDIT BANK FEDERAL HOME LOAN BANK FED HOME LN DISCOUNT NT FARMER MAC FEDERAL FARM CREDIT BANK FREDDIE MAC FREDDIE MAC FREDDIE MAC FEDERAL FARM CREDIT BANK FEDERAL FARM CREDIT BANK FEDERAL FARM CREDIT BANK FEDERAL HOME LOAN BANK FARMER MAC FED HOME LN DISCOUNT NT FED HOME LN DISCOUNT NT	3/12/2018 7/9/2020 7/13/2020 7/7/2020 6/8/2020 6/8/2020 9/25/2019 2/12/2020 7/15/2020 11/2/2016 11/16/2018 11/15/2017 11/24/2017 5/25/2017 11/27/2017 11/27/2017 11/27/2017 12/13/2017 12/13/2017 6/19/2020 6/19/2020 12/21/2016 12/24/2015	10/5/2020 10/7/2020 10/9/2020 10/13/2020 10/14/2020 10/20/2020 10/21/2020 11/2/2020 11/2/2020 11/16/2020 11/17/2020 11/25/2020 11/27/2020 11/27/2020 11/27/2020 12/11/2020 12/11/2020 12/18/2020 12/18/2020 12/18/2020	1.70 \$ 0.00 0.00 0.00 0.00 0.00 0.20 1.63 0.00 0.36 2.95 1.88 2.25 1.75 1.90 1.90 1.88 2.05 0.00 0.35	5,521,000,000 25,530,000 50,000,000 13,500,000 31,819,000 25,000,000 112,500,000 50,000,000 50,000,000 50,000,00	\$ 5,524,406,162 \$ 25,035,101 49,981,875 13,495,380 31,806,007 24,985,333 24,985,333 112,450,838 50,019,700 49,980,944 25,000,000 49,947,835 49,952,000 60,223,200 24,712,529 24,992,629 24,992,629 24,992,629 9,957,600 12,741,458 24,978,514 24,978,514 50,000,000	\$ 5,523,025,898 \$ \$ 25,527,890 \$ 49,998,792 \$ 13,499,580 \$ 31,817,409 \$ 24,998,510 \$ 112,497,611 \$ 50,001,563 \$ 49,996,111 \$ 25,000,000 \$ 49,996,717 \$ 49,997,945 \$ 60,010,997 \$ 24,714,894 \$ 24,999,617 \$ 24,999,617 \$ 9,997,248 \$ 12,749,415 \$ 24,990,792 \$ 24,990,792 \$ 50,000,000	5,542,616,725 25,534,340 49,999,500 13,499,865 31,818,364 24,999,500 24,999,500 112,503,375 50,041,000 49,998,500 25,004,500 50,180,500 50,114,500 60,186,600 24,774,069 25,068,500 25,068,500 10,034,300 12,800,873 24,995,250 24,995,250 50,023,000

				Maturity				Amortized	
Type of Investment	CUSIP	Issuer Name	Settle Date	Date	Coupon	Par Value	Book Value	Book Value	Market Value
Federal Agencies	3133EJCE7	FEDERAL FARM CREDIT BANK	4/16/2018	2/12/2021	2.35	50,000,000	49,673,710	49,957,674	50,402,000
Federal Agencies	3137EAEL9	FREDDIE MAC	2/16/2018	2/16/2021	2.38	22,000,000	21,941,920	21,992,687	22,184,360
Federal Agencies	313385CJ3	FED HOME LN DISCOUNT NT	8/28/2020	2/26/2021	0.00	47,000,000	46,972,675	46,977,779	46,980,730
Federal Agencies	3133EKCS3	FEDERAL FARM CREDIT BANK	3/11/2019	3/11/2021	2.55	50,000,000	49,975,000	49,994,494	50,535,000
Federal Agencies	3133EKCS3	FEDERAL FARM CREDIT BANK	3/11/2019	3/11/2021	2.55	50,000,000	49,975,000	49,994,494	50,535,000
Federal Agencies	3133EKR99	FEDERAL FARM CREDIT BANK	10/3/2019	3/25/2021	0.26	90,000,000	89,982,000	89,994,156	90,052,200
Federal Agencies	3132X0Q53	FARMER MAC	3/29/2018	3/29/2021	2.60	6,350,000	6,343,079	6,348,870	6,427,470
Federal Agencies	3132X0Q53	FARMER MAC	3/29/2018	3/29/2021	2.60	20,450,000	20,427,710	20,446,359	20,699,490
Federal Agencies	3133EKFP6	FEDERAL FARM CREDIT BANK	4/5/2019	4/5/2021	2.23	25,000,000	24,916,500	24,978,754	25,267,000
Federal Agencies	3133EKFP6	FEDERAL FARM CREDIT BANK	4/5/2019	4/5/2021	2.23	25,000,000	24,917,500	24,979,008	25,267,000
Federal Agencies	3133EJNS4	FEDERAL FARM CREDIT BANK	5/22/2018	5/10/2021	2.70	17,700,000	17,653,095	17,690,437	17,973,819
Federal Agencies	3135G0U35	FANNIE MAE	6/25/2018	6/22/2021	2.75	25,000,000	24,994,250	24,998,611	25,472,000
Federal Agencies	3135G0Q89	FANNIE MAE	10/21/2016		1.38	25,000,000	25,000,000	25,000,000	25,309,250
Federal Agencies	3133EJK24	FEDERAL FARM CREDIT BANK	10/19/2018		3.00	25,000,000	24,980,900	24,993,325	25,738,750
Federal Agencies	3133EGZJ7	FEDERAL FARM CREDIT BANK	10/25/2016		1.38	14,500,000	14,500,000	14,500,000	14,687,775
Federal Agencies	3133EGZJ7	FEDERAL FARM CREDIT BANK	10/25/2016		1.38	15,000,000	15,000,000	15,000,000	15,194,250
Federal Agencies	3133ELWS9	FEDERAL FARM CREDIT BANK		10/25/2021	0.40	50,000,000	49,992,387	49,994,693	50,123,500
Federal Agencies	3133ELWS9			10/25/2021	0.40	50,000,000	49,992,387	49,994,693	50,123,500
Federal Agencies	3133EJT74	FEDERAL FARM CREDIT BANK	11/15/2018		3.05	50,000,000	49,950,000	49,981,296	51,630,500
Federal Agencies	3130AHJY0	FEDERAL HOME LOAN BANK		11/19/2021	1.63	17,000,000	16,970,930	16,983,780	17,282,880
Federal Agencies	3130AHJY0	FEDERAL HOME LOAN BANK		11/19/2021	1.63	25,000,000	24,957,250	24,976,148	25,416,000
Federal Agencies	3130AHJY0	FEDERAL HOME LOAN BANK		11/19/2021	1.63	25,000,000	24,957,250	24,976,148	25,416,000
Federal Agencies	3130AHJY0	FEDERAL HOME LOAN BANK		11/19/2021	1.63	45,000,000	44,923,050	44,957,066	45,748,800
Federal Agencies	3130AHJY0	FEDERAL HOME LOAN BANK		11/19/2021	1.63	50,000,000	49,914,500	49,952,295	50,832,000
Federal Agencies	3133EJ3B3	FEDERAL FARM CREDIT BANK		12/17/2021	2.80	19,000,000	19,677,730	19,469,525	19,610,090
Federal Agencies	3133EJ3B3	FEDERAL FARM CREDIT BANK	12/17/2018		2.80	25,000,000	24,974,250	24,989,615	25,802,750
Federal Agencies	3133EJ3B3	FEDERAL FARM CREDIT BANK	12/17/2018		2.80	25,000,000	24,974,250	24,989,615	25,802,750
Federal Agencies	3133EJ3B3	FEDERAL FARM CREDIT BANK	12/17/2018		2.80	25,000,000	24,964,250	24,985,583	25,802,750
Federal Agencies	3130AHSR5	FEDERAL HOME LOAN BANK	12/20/2019		1.63	22,500,000	22,475,700	22,485,207	22,911,525
Federal Agencies	3133ELTN4	FEDERAL FARM CREDIT BANK	3/18/2020		0.53	50,000,000	49,886,500	49,919,823	50,233,000
Federal Agencies	3133ELTN4	FEDERAL FARM CREDIT BANK	3/23/2020		0.53	63,450,000	63,289,472	63,335,750	63,745,677
Federal Agencies	3133ELKN3	FEDERAL FARM CREDIT BANK	1/28/2020	1/18/2022	1.55	100,000,000	99,992,000	99,994,703	101,845,000
Federal Agencies	3133EKAK2	FEDERAL FARM CREDIT BANK	2/19/2019	2/14/2022	2.53	20,700,000	20,682,612	20,692,015	21,378,339
Federal Agencies	3133EKBV7	FEDERAL FARM CREDIT BANK	3/1/2019	3/1/2022	2.55	10,000,000	9,997,186	9,998,675	
Federal Agencies	313378WG2		4/5/2019	3/11/2022	2.50	17,780,000	17,848,986	17,813,881	10,337,100 18,383,453
<u> </u>	313378WG2	FEDERAL HOME LOAN BANK	4/5/2019	3/11/2022	2.50	40,000,000		40,077,775	
Federal Agencies Federal Agencies	313376WG2 3133EKDC7		4/8/2019	3/11/2022	2.30	26,145,000	40,158,360 26,226,050		41,357,600
	3133EKDC7		4/8/2019		2.47	, ,		26,185,033	27,021,380
Federal Agencies	3133ELUQ5	FEDERAL FARM CREDIT BANK FEDERAL FARM CREDIT BANK	3/25/2020	3/14/2022 3/25/2022	0.70	45,500,000	45,634,680	45,566,523	47,025,160
Federal Agencies						25,000,000	24,999,000	24,999,260	25,198,500
Federal Agencies	3133ELUQ5	FEDERAL FARM CREDIT BANK	3/25/2020	3/25/2022	0.70	25,000,000	24,993,000	24,994,822	25,198,500
Federal Agencies	3133ELUQ5	FEDERAL FARM CREDIT BANK	3/25/2020	3/25/2022	0.70	25,000,000	24,996,000	24,997,041	25,198,500
Federal Agencies	3133ELUQ5	FEDERAL FARM CREDIT BANK	3/25/2020	3/25/2022	0.70	25,000,000	24,983,250	24,987,610	25,198,500
Federal Agencies	3135G0T45	FANNIE MAE	6/6/2017	4/5/2022	1.88	25,000,000	25,072,250	25,022,568	25,658,250
Federal Agencies	3135G0V59	FANNIE MAE	4/12/2019	4/12/2022	2.25	25,000,000	24,918,000	24,958,252	25,809,500
Federal Agencies	3135G0V59	FANNIE MAE	4/12/2019	4/12/2022	2.25	50,000,000	49,836,000	49,916,504	51,619,000
Federal Agencies	3135G0V59	FANNIE MAE	4/12/2019	4/12/2022	2.25	50,000,000	49,836,000	49,916,504	51,619,000
Federal Agencies	3133EKHB5	FEDERAL FARM CREDIT BANK	4/18/2019	4/18/2022	2.35	50,000,000	49,969,500	49,984,305	51,688,500
Federal Agencies	3133EKLR5	FEDERAL FARM CREDIT BANK	5/16/2019	5/16/2022	2.25	25,000,000	24,949,250	24,972,588	25,844,750
Federal Agencies	3133EKLR5	FEDERAL FARM CREDIT BANK	5/16/2019	5/16/2022	2.25	35,000,000	34,928,950	34,961,623	36,182,650
Federal Agencies	3133EHLY7	FEDERAL FARM CREDIT BANK	6/6/2017	6/2/2022	1.88	50,000,000	50,059,250	50,019,804	51,421,000

				<u>Maturity</u>					<u>Amortized</u>		
Type of Investment	CUSIP	Issuer Name	Settle Date	<u>Date</u>	Coupon	Par Value	Book Value	<u>e</u>	Book Value		Market Value
Federal Agencies	3133EHLY7	FEDERAL FARM CREDIT BANK	6/9/2017	6/2/2022	1.88	50,000,000	49,997,500)	49,999,163		51,421,000
Federal Agencies	3133ELDK7	FEDERAL FARM CREDIT BANK	12/16/2019	6/15/2022	1.63	20,000,000	19,998,940		19,999,277		20,496,600
Federal Agencies	3133ELDK7	FEDERAL FARM CREDIT BANK	12/16/2019	6/15/2022	1.63	25,000,000	24,998,676		24,999,097		25,620,750
Federal Agencies	3133ELDK7	FEDERAL FARM CREDIT BANK	12/16/2019	6/15/2022	1.63	25,000,000	24,998,676		24,999,097		25,620,750
Federal Agencies	3133EHZP1	FEDERAL FARM CREDIT BANK	3/18/2020	9/20/2022	1.85	25,000,000	25,718,750		25,564,172		25,824,750
Federal Agencies	3133ELVL5	FEDERAL FARM CREDIT BANK	4/3/2020	10/3/2022	0.70	40,000,000	39,990,000		39,991,982		40,422,000
Federal Agencies	3133ELJH8	FEDERAL FARM CREDIT BANK	3/25/2020	1/23/2023	1.60	10,140,000	10,384,141		10,339,279		10,467,421
Federal Agencies	3133ELNE0	FEDERAL FARM CREDIT BANK	3/18/2020	2/14/2024	1.43	20,495,000	20,950,604		20,887,751		21,302,298
Federal Agencies	3133ELCP7	FEDERAL FARM CREDIT BANK	12/3/2019	12/3/2024	1.63	25,000,000	24,960,000		24,966,634		26,342,250
Federal Agencies	3137EAEP0	FREDDIE MAC	2/14/2020	2/12/2025	1.50	5,000,000	4,996,150		4,996,635		5,247,900
Federal Agencies	3137EAEP0	FREDDIE MAC	2/14/2020	2/12/2025	1.50	5,000,000	4,996,150		4,996,635		5,247,900
Federal Agencies	3137EAEP0	FREDDIE MAC	2/14/2020	2/12/2025	1.50	5,000,000	4,996,150)	4,996,635		5,247,900
Federal Agencies	3137EAEP0	FREDDIE MAC	2/14/2020	2/12/2025	1.50	15,000,000	14,988,450)	14,989,906		15,743,700
Federal Agencies	3137EAEP0	FREDDIE MAC	2/14/2020	2/12/2025	1.50	50,000,000	49,961,500)	49,966,352		52,479,000
Federal Agencies	3133ELQY3	FEDERAL FARM CREDIT BANK	3/23/2020	3/3/2025	1.21	16,000,000	15,990,720)	15,991,707		16,592,160
Federal Agencies	3133ELQY3	FEDERAL FARM CREDIT BANK	3/23/2020	3/3/2025	1.21	24,000,000	23,964,240)	23,968,042		24,888,240
Subtotals					1.49 \$	3,096,524,000	\$ 3,096,235,542	\$	3,097,304,033	\$	3,141,536,902
State/Local Agencies	13063DGA0	CALIFORNIA ST	4/25/2018	4/1/2021	2.80 \$	33,000,000			33,000,224	\$	33,394,680
State/Local Agencies	13066YTY5	CALIFORNIA ST DEPT OF WTR RES	2/6/2017	5/1/2021	1.71	21,967,414	21,595,725	,	21,916,412		22,154,357
State/Local Agencies	91412GF59	UNIV OF CALIFORNIA CA REVENUE	8/9/2016	5/15/2021	1.91	1,769,000	1,810,695	,	1,774,416		1,779,366
Subtotals					2.35 \$	56,736,414	\$ 56,407,741	\$	56,691,052	\$	57,328,403
			_,,,,							_	
Public Time Deposits		SAN FRANCISCO CREDIT UNION	6/4/2020	12/1/2020	0.20 \$	10,000,000			10,000,000	\$	10,000,000
Public Time Deposits	PPE505CM0		6/8/2020	12/7/2020	0.20	5,000,000	5,000,000		5,000,000		5,000,000
Public Time Deposits	PPE808900	BRIDGE BANK		12/23/2020	0.22	10,000,000	10,000,000		10,000,000		10,000,000
Public Time Deposits	PPE20ZJV4	BANK OF SAN FRANCISCO	9/21/2020	3/22/2021	0.16	10,000,000	10,000,000		10,000,000		10,000,000
Public Time Deposits	PPEF10AD0	BRIDGE BANK	9/21/2020	3/22/2021	0.16	10,000,000	10,000,000		10,000,000		10,000,000
Subtotals					0.19 \$	45,000,000	\$ 45,000,000	\$	45,000,000	\$	45,000,000
Name Calda ODa	0044714050	DANIK OF NOVA COOTIA HOUG	40/0/0040	40/0/0000	0.40 Ф	50,000,000	f 50,000,000		50 000 000	•	50 005 005
Negotiable CDs	06417MDE2	BANK OF NOVA SCOTIA HOUS	10/3/2019	10/9/2020	0.49 \$	50,000,000			50,000,000	\$	50,005,695
Negotiable CDs	89114N6E0	TORONTO DOMINION BANK NY	10/1/2019	10/9/2020	0.49	50,000,000	50,000,000		50,000,000		50,005,695
Negotiable CDs	06370R6W4	BANK OF MONTREAL CHICAGO	11/13/2019		0.40	50,000,000	50,000,000		50,000,000		50,014,598
Negotiable CDs	96130ADY1	WESTPAC BANKING CORP NY	10/30/2019		0.42	50,000,000	50,000,000		50,000,000		50,015,804
Negotiable CDs	78012URS6	ROYAL BANK OF CANADA NY	12/3/2019	12/3/2020	0.36	35,000,000	35,000,000		35,000,000		35,020,602
Negotiable CDs	06367BBD0	BANK OF MONTREAL CHICAGO	12/3/2019	12/4/2020	1.85	50,000,000	50,000,000		50,000,000		50,164,255
Negotiable CDs	96130AEP9	WESTPAC BANKING CORP NY	12/6/2019	12/9/2020	0.39	50,000,000	50,000,000		50,000,000		50,035,168
Negotiable CDs	96130AET1	WESTPAC BANKING CORP NY	12/13/2019		1.86	75,000,000	75,000,000		75,000,000		75,285,849
Negotiable CDs	89114NFY6	TORONTO DOMINION BANK NY	1/23/2020	1/6/2021	1.73	70,000,000	70,000,000		70,000,000		70,312,228
Negotiable CDs	06367BFR5	BANK OF MONTREAL CHICAGO	1/29/2020	1/28/2021	0.30	50,000,000	50,000,000		50,000,000		50,034,448
Negotiable CDs	06367BJF7	BANK OF MONTREAL CHICAGO	3/10/2020	3/1/2021	0.54	100,000,000	100,000,000		100,000,000		100,187,901
Negotiable CDs	78012UTJ4	ROYAL BANK OF CANADA NY	3/12/2020	3/15/2021	0.90	100,000,000	100,000,000		100,000,000	_	100,378,884
Subtotals					0.87 \$	730,000,000	\$ 730,000,000	\$	730,000,000	\$	731,461,125
Madium Tarm Nata	9000CTFO0	TOYOTA MOTOR CREDIT CORR	1/0/2012	1/0/0004	2 OF #	E 000 000	ф 400 7 000		4 000 504	æ	E 027 E00
Medium Term Notes Subtotals	89236TFQ3	TOYOTA MOTOR CREDIT CORP	1/8/2019	1/8/2021	3.05 \$	5,000,000 5,000,000	\$ 4,997,000 \$ 4,997,000		4,999,594 4,999,594		5,037,500 5,037,500
Jubiciais					ა.სა ֆ	3,000,000	Ψ 4,337,000	Ψ	4,333,334	Ð	3,037,300

				Maturity					Amortized		
Type of Investment	CUSIP	Issuer Name	Settle Date	Date	Coupon	Par Value		Book Value	Book Value		Market Value
Money Market Funds	262006208	DREYFUS GOVERN CASH MGMT-I	9/30/2020	10/1/2020	0.03 \$	10,603,343	\$	10,603,343	\$ 10,603,343	\$	10,603,343
Money Market Funds	608919718	FEDERATED GOVERNMENT OBL-PI	9/30/2020	10/1/2020	0.05	951,019,123		951,019,123	951,019,123		951,019,123
Money Market Funds	09248U718	BLACKROCK LIQ INST GOV FUND	9/30/2020	10/1/2020	0.06	10,544,422		10,544,422	10,544,422		10,544,422
Money Market Funds	31607A703	FIDELITY INST GOV FUND	9/30/2020	10/1/2020	0.04	363,314,299		363,314,299	363,314,299		363,314,299
Money Market Funds	61747C707	MORGAN STANLEY INST GOVT FUN	9/30/2020	10/1/2020	0.02	11,384,403		11,384,403	11,384,403		11,384,403
Subtotals					0.05 \$	1,346,865,590	\$	1,346,865,590	\$ 1,346,865,590	\$	1,346,865,590
										_	
Supranationals	45905UQ80	INTL BK RECON & DEVELOP	11/9/2017	11/9/2020	1.95 \$		\$	49,965,000	\$ 49,998,755	\$	50,097,500
Supranationals	45905UQ80	INTL BK RECON & DEVELOP	12/20/2017	11/9/2020	1.95	50,000,000		49,718,500	49,989,594		50,097,500
Supranationals	459052Q66	INTL BK RECON & DEVELOP DISCO	8/25/2020	11/23/2020	0.00	25,000,000		24,993,750	24,996,319		24,997,500
Supranationals	459052R57	IBRD DISCOUNT NOTE	8/7/2020	11/30/2020	0.00	50,000,000		49,984,028	49,991,667		49,994,000
Supranationals	45950KCM0	INTERNATIONAL FINANCE CORP	1/25/2018	1/25/2021	2.25	50,000,000		49,853,000	49,984,442		50,319,500
Supranationals	4581X0DB1	INTER-AMERICAN DEVEL BK	4/19/2018	4/19/2021	2.63	45,000,000		44,901,000	44,981,934		45,589,950
Supranationals	4581X0DB1	INTER-AMERICAN DEVEL BK	5/16/2018	4/19/2021	2.63	50,000,000		49,693,972	49,942,745		50,655,500
Supranationals	45950KCJ7	INTERNATIONAL FINANCE CORP	5/23/2018	7/20/2021	1.13	12,135,000		11,496,942	11,973,550		12,223,828
Supranationals	459058GH0	INTL BK RECON & DEVELOP	7/25/2018	7/23/2021	2.75	50,000,000		49,883,000	49,968,451		51,030,000
Supranationals	459058HV8	INTL BK RECON & DEVELOP	1/28/2020	1/28/2025	2.05	25,000,000		25,000,000	25,000,000		25,112,500
Supranationals	459058HV8	INTL BK RECON & DEVELOP	1/28/2020	1/28/2025	2.05	25,000,000		25,000,000	25,000,000		25,112,500
Supranationals	459058HV8	INTL BK RECON & DEVELOP	1/28/2020	1/28/2025	2.05	50,000,000		50,000,000	50,000,000		50,225,000
Subtotals	_				1.90 \$	482,135,000	\$	480,489,191	\$ 481,827,456	\$	485,455,278
			•								
Grand Totals					0.83 \$	11,283,261,004	\$ 1	11,284,401,225	\$ 11,285,713,624	\$	11,355,301,524

For month ended September 30, 2020

For month ended Se	ptember 30, 2	020									
							<u>Maturity</u>		<u>Amort.</u>	<u>Realized</u>	Earned Income
Type of Investment	CUSIP	Issuer Name	Par Value C	oupon	YTM ¹	Settle Date	Date I	Earned Interest	Expense	Gain/(Loss)	/Net Earnings
U.S. Treasuries	9127963R8	TREASURY BILL	\$ -	0.00	0.15	6/15/20	9/1/20	\$ - \$	-	\$ - 9	-
U.S. Treasuries	912796XH7	TREASURY BILL	-	0.00	80.0	9/2/20	9/3/20	-	44	-	44
U.S. Treasuries	912796XH7	TREASURY BILL	-	0.00	0.07	9/2/20	9/3/20	-	97	-	97
U.S. Treasuries	9127963X5	TREASURY BILL	-	0.00	0.16	6/12/20	9/8/20	-	778	-	778
U.S. Treasuries	9127963X5	TREASURY BILL	-	0.00	0.16	6/12/20	9/8/20	-	778	-	778
U.S. Treasuries	912796TJ8	TREASURY BILL	-	0.00	0.16	6/15/20	9/10/20	-	1,956	-	1,956
U.S. Treasuries	912796TJ8	TREASURY BILL	-	0.00	0.17	6/15/20	9/10/20	-	2,063	-	2,063
U.S. Treasuries	9127963Y3	TREASURY BILL	-	0.00	0.15	5/28/20	9/15/20	-	5,979	-	5,979
U.S. Treasuries	9127963Y3	TREASURY BILL	-	0.00	0.15	6/2/20	9/15/20	-	2,372	-	2,372
U.S. Treasuries	9127963Y3	TREASURY BILL	_	0.00	0.08	9/11/20	9/15/20	-	222	_	222
U.S. Treasuries	9127963Y3	TREASURY BILL	_	0.00	0.08	9/14/20	9/15/20	-	56	_	56
U.S. Treasuries	9127962G3	TREASURY BILL	-	0.00	0.18	6/18/20	9/17/20	-	7,778	_	7,778
U.S. Treasuries	9127963Z0	TREASURY BILL	_	0.00	0.07	9/9/20	9/22/20	_	1,354	_	1,354
U.S. Treasuries	9127963Z0	TREASURY BILL	_	0.00	0.07	9/10/20	9/22/20	_	1,167	_	1,167
U.S. Treasuries	9127963Z0	TREASURY BILL	_	0.00	0.08	9/15/20	9/22/20	_	729	_	729
U.S. Treasuries	9127962H1	TREASURY BILL	_	0.00	0.09	8/17/20	9/24/20	_	1,438	_	1,438
U.S. Treasuries	9127962H1	TREASURY BILL	_	0.00	0.08	9/14/20	9/24/20	_	1,083	_	1,083
U.S. Treasuries	9127964A4	TREASURY BILL	_	0.00	0.08	9/15/20	9/29/20	_	1,458	_	1,458
U.S. Treasuries	9127964A4	TREASURY BILL		0.00	0.08	9/15/20	9/29/20		1,478		1,478
U.S. Treasuries	9127964A4	TREASURY BILL	_	0.00	0.05	9/28/20	9/29/20	_	70	_	70
	9128285B2		-					120 720		-	
U.S. Treasuries U.S. Treasuries		US TREASURY TREASURY BILL	25 000 000	2.75 0.00	1.81	10/1/19	9/30/20 10/1/20	130,738	(43,947) 3,481	-	86,791
	9127962J7 9127962J7	TREASURY BILL	25,000,000		0.17	6/8/20	10/1/20	-	3,461 419	-	3,481
U.S. Treasuries			25,000,000	0.00	0.07	9/22/20		-		-	419
U.S. Treasuries	9127962J7	TREASURY BILL	50,000,000	0.00	0.14	7/6/20	10/1/20	-	5,833	-	5,833
U.S. Treasuries	9127964G1	TREASURY BILL	25,000,000	0.00	0.06	9/22/20	10/6/20	-	394	-	394
U.S. Treasuries	9127964G1	TREASURY BILL	50,000,000	0.00	0.06	9/23/20	10/6/20	-	622	-	622
U.S. Treasuries	9127964H9	TREASURY BILL	25,000,000	0.00	0.09	8/18/20	10/13/20	-	1,935	-	1,935
U.S. Treasuries	9127964H9	TREASURY BILL	50,000,000	0.00	0.07	9/25/20	10/13/20	-	606	-	606
U.S. Treasuries	9127962R9	TREASURY BILL	50,000,000	0.00	0.15	7/16/20	10/15/20		6,042	-	6,042
U.S. Treasuries	9128282Z2	US TREASURY	, ,	1.63	1.63	11/20/19	10/15/20	66,598		-	66,598
U.S. Treasuries	9127964J5	TREASURY BILL	30,000,000	0.00	0.18	6/11/20	10/20/20	-	4,425	-	4,425
U.S. Treasuries	9127964J5	TREASURY BILL	50,000,000	0.00	0.15	5/28/20	10/20/20	-	6,302	-	6,302
U.S. Treasuries	9127964J5	TREASURY BILL	50,000,000	0.00	0.17	6/8/20	10/20/20	-	6,875	-	6,875
U.S. Treasuries	9127964J5	TREASURY BILL	50,000,000	0.00	0.07	9/23/20	10/20/20	-	778	-	778
U.S. Treasuries	9127962S7	TREASURY BILL	25,000,000	0.00	0.11	7/24/20	10/22/20	-	2,246	-	2,246
U.S. Treasuries	9127964K2	TREASURY BILL	50,000,000	0.00	0.16	5/28/20	10/27/20	-	6,771	-	6,771
U.S. Treasuries	9127964K2	TREASURY BILL	50,000,000	0.00	0.06	9/29/20	10/27/20	-	169	-	169
U.S. Treasuries	9127962T5	TREASURY BILL	50,000,000	0.00	0.10	7/29/20	10/29/20	-	4,292	-	4,292
U.S. Treasuries	9127964Q9	TREASURY BILL	50,000,000	0.00	0.18	6/11/20	11/3/20	-	7,500	-	7,500
U.S. Treasuries	9127964Q9	TREASURY BILL	50,000,000	0.00	0.17	6/15/20	11/3/20	-	7,220	-	7,220
U.S. Treasuries	912796TP4	TREASURY BILL	25,000,000	0.00	0.09	8/4/20	11/5/20	-	1,875	-	1,875
U.S. Treasuries	912796TP4	TREASURY BILL	25,000,000	0.00	0.09	8/6/20	11/5/20	-	1,875	-	1,875
U.S. Treasuries	912796TP4	TREASURY BILL	50,000,000	0.00	0.18	6/9/20	11/5/20	-	7,302	-	7,302
U.S. Treasuries	912796TP4	TREASURY BILL	50,000,000	0.00	0.08	9/23/20	11/5/20	-	889	-	889
U.S. Treasuries	9127964R7	TREASURY BILL	25,000,000	0.00	0.09	9/28/20	11/10/20	-	181	-	181
U.S. Treasuries	9127964R7	TREASURY BILL	55,000,000	0.00	0.17	6/12/20	11/10/20	-	7,792	-	7,792
U.S. Treasuries	9127962Z1	TREASURY BILL	50,000,000	0.00	0.11	8/13/20	11/12/20	-	4,375	-	4,375
U.S. Treasuries	9127964S5	TREASURY BILL	50,000,000	0.00	0.18	6/16/20	11/17/20	-	7,500	-	7,500
U.S. Treasuries	9127964S5	TREASURY BILL	50,000,000	0.00	0.18	6/16/20	11/17/20	_	7,542	_	7,542
U.S. Treasuries	9127963A5	TREASURY BILL	25,000,000	0.00	0.12	7/21/20	11/19/20	_	2,396	_	2,396
U.S. Treasuries	9127963A5	TREASURY BILL	25,000,000	0.00	0.12	7/27/20	11/19/20	-	2,396	-	2,396
U.S. Treasuries	9127963A5	TREASURY BILL	50,000,000	0.00	0.11	8/20/20	11/19/20	_	4,375	_	4,375
U.S. Treasuries	9127963A5	TREASURY BILL	50,000,000	0.00	0.08	9/30/20	11/19/20	_	105	_	105
	2 . 2 . 0 0 0 . 10		- 3,000,000	00	0.00	0,00,20	,, _0				. 30

13

							Maturity		Amort.	Realized	Earned Income
Type of Investment	CUSIP	Issuer Name	Par Value	Coupon	YTM ¹	Settle Date		Earned Interest	Expense	Gain/(Loss)	/Net Earnings
U.S. Treasuries	9127964T3	TREASURY BILL	25,000,000	0.00	0.16	6/25/20	11/24/20	-	3,281	<u>Gam/(E033)</u>	3,281
U.S. Treasuries	9127964T3	TREASURY BILL	25,000,000	0.00	0.10	8/10/20	11/24/20	_	1,990	_	1,990
U.S. Treasuries	9127964T3	TREASURY BILL	50,000,000	0.00	0.15	7/6/20	11/24/20	_	6,250	_	6,250
U.S. Treasuries	912796TU3	TREASURY BILL	50,000,000	0.00	0.11	9/3/20	12/3/20	_	4,083	_	4,083
U.S. Treasuries	9127963J6	TREASURY BILL	25,000,000	0.00	0.17	6/15/20	12/10/20	_	3,583	_	3,583
U.S. Treasuries	9127963J6	TREASURY BILL	25,000,000	0.00	0.17	6/15/20	12/10/20	_	3,583	_	3,583
U.S. Treasuries	9127963J6	TREASURY BILL	50,000,000	0.00	0.18	6/15/20	12/10/20	_	7,500	_	7,500
U.S. Treasuries	9128283L2	US TREASURY	50,000,000	1.88	1.63	11/18/19	12/15/20	76,844	(9,840)	_	67,004
U.S. Treasuries	9128283L2	US TREASURY	50,000,000	1.88	1.65	11/26/19	12/15/20	76,844	(9,284)	_	67,561
U.S. Treasuries	9127963K3	TREASURY BILL	50,000,000	0.00	0.16	6/19/20	12/17/20	70,044	6,771	_	6,771
U.S. Treasuries	9127963L1	TREASURY BILL	25,000,000	0.00	0.16	6/29/20	12/11/20	_	3,385	_	3,385
U.S. Treasuries	9127963L1	TREASURY BILL	50,000,000	0.00	0.15	7/2/20	12/24/20	_	6,167	_	6,167
U.S. Treasuries	9127963L1	TREASURY BILL	50,000,000	0.00	0.13	8/27/20	12/24/20		4,375		4,375
U.S. Treasuries	9127965F2	TREASURY BILL	25,000,000	0.00	0.11	7/28/20	12/29/20		2,658	_	2,658
U.S. Treasuries	9127965F2	TREASURY BILL	50,000,000	0.00	0.13	7/28/20	12/29/20		5,417		5,417
U.S. Treasuries	912796TY5	TREASURY BILL	36,000,000	0.00	0.13	7/20/20	12/23/20	_	3,600	_	3,600
U.S. Treasuries	912790113 912828N48	US TREASURY	50,000,000	1.75	1.64	11/22/19	12/31/20	71,332	(4,340)	-	66,991
	912020N40 912796A58	TREASURY BILL				8/4/20		71,332	4,083	-	
U.S. Treasuries	912796A58	TREASURY BILL	50,000,000 50,000,000	0.00 0.00	0.10 0.10	8/4/20	1/5/21 1/5/21	-	4,063	-	4,083 4,208
U.S. Treasuries								-		-	
U.S. Treasuries	912796A66	TREASURY BILL	25,000,000	0.00	0.11	8/11/20	1/12/21	-	2,198	-	2,198
U.S. Treasuries	912796A66	TREASURY BILL	25,000,000	0.00	0.11	8/11/20	1/12/21	-	2,271	-	2,271
U.S. Treasuries	912796A66	TREASURY BILL	25,000,000	0.00	0.09	9/29/20	1/12/21	-	125	-	125
U.S. Treasuries	912796A66	TREASURY BILL	50,000,000	0.00	0.10	8/27/20	1/12/21	-	4,250	-	4,250
U.S. Treasuries	9127963U1	TREASURY BILL	25,000,000	0.00	0.10	8/31/20	1/14/21	-	2,116	-	2,116
U.S. Treasuries	9127963U1	TREASURY BILL	50,000,000	0.00	0.15	7/16/20	1/14/21	- 04 500	6,042	-	6,042
U.S. Treasuries	9128283Q1	US TREASURY	50,000,000	2.00	2.57	3/4/19	1/15/21	81,522	22,562	-	104,084
U.S. Treasuries	9128283Q1	US TREASURY	50,000,000	2.00	1.63	11/18/19	1/15/21	81,522	(14,925)	-	66,597
U.S. Treasuries	9128283Q1	US TREASURY	50,000,000	2.00	1.63	11/22/19	1/15/21	81,522	(14,927)	-	66,594
U.S. Treasuries	9128283Q1	US TREASURY	50,000,000	2.00	1.68	12/3/19	1/15/21	81,522	(12,893)	-	68,628
U.S. Treasuries	912796A74	TREASURY BILL	25,000,000	0.00	0.12	8/18/20	1/19/21	-	2,412	-	2,412
U.S. Treasuries	912796A74	TREASURY BILL	25,000,000	0.00	0.10	8/26/20	1/19/21	-	2,116	-	2,116
U.S. Treasuries	912796A74	TREASURY BILL	50,000,000	0.00	0.10	8/27/20	1/19/21	-	4,250	-	4,250
U.S. Treasuries	9127963V9	TREASURY BILL	25,000,000	0.00	0.13	7/24/20	1/21/21	-	2,625	-	2,625
U.S. Treasuries	9127963V9	TREASURY BILL	25,000,000	0.00	0.13	7/27/20	1/21/21	-	2,625	-	2,625
U.S. Treasuries	9127963V9	TREASURY BILL	25,000,000	0.00	0.12	7/28/20	1/21/21	-	2,521	-	2,521
U.S. Treasuries	912796A82	TREASURY BILL	50,000,000	0.00	0.12	8/25/20	1/26/21	-	4,792	-	4,792
U.S. Treasuries	912796A82	TREASURY BILL	50,000,000	0.00	0.11	8/25/20	1/26/21	-	4,688	-	4,688
U.S. Treasuries	912796B65	TREASURY BILL	50,000,000	0.00	0.11	9/1/20	2/2/21	-	4,625	-	4,625
U.S. Treasuries	912796B65	TREASURY BILL	50,000,000	0.00	0.12	9/4/20	2/2/21	-	4,312	-	4,312
U.S. Treasuries	9127963W7	TREASURY BILL	25,000,000	0.00	0.11	8/10/20	2/4/21	-	2,313	-	2,313
U.S. Treasuries	9127963W7	TREASURY BILL	25,000,000	0.00	0.12	8/18/20	2/4/21	-	2,396	-	2,396
U.S. Treasuries	9127963W7	TREASURY BILL	50,000,000	0.00	0.11	8/6/20	2/4/21	-	4,375	-	4,375
U.S. Treasuries	912796B73	TREASURY BILL	50,000,000	0.00	0.12	9/8/20	2/9/21	-	3,753	-	3,753
U.S. Treasuries	912796B73	TREASURY BILL	50,000,000	0.00	0.10	9/29/20	2/9/21	-	264	-	264
U.S. Treasuries	9127964C0	TREASURY BILL	25,000,000	0.00	0.11	8/24/20	2/11/21	-	2,188	-	2,188
U.S. Treasuries	9127964C0	TREASURY BILL	25,000,000	0.00	0.09	9/28/20	2/11/21	-	190	-	190
U.S. Treasuries	9127964C0	TREASURY BILL	50,000,000	0.00	0.12	8/13/20	2/11/21	-	5,000	-	5,000
U.S. Treasuries	9127964D8	TREASURY BILL	25,000,000	0.00	0.11	8/24/20	2/18/21	-	2,333	-	2,333
U.S. Treasuries	9127964D8	TREASURY BILL	25,000,000	0.00	0.10	8/31/20	2/18/21	-	2,177	-	2,177
U.S. Treasuries	9127964D8	TREASURY BILL	50,000,000	0.00	0.12	8/20/20	2/18/21	-	5,000	-	5,000
U.S. Treasuries	912796B99	TREASURY BILL	50,000,000	0.00	0.11	9/22/20	2/23/21	-	1,344	-	1,344
U.S. Treasuries	912796B99	TREASURY BILL	50,000,000	0.00	0.10	9/22/20	2/23/21	-	1,201	-	1,201
U.S. Treasuries	912796B99	TREASURY BILL	50,000,000	0.00	0.10	9/30/20	2/23/21	-	133	-	133
U.S. Treasuries	912796XE4	TREASURY BILL	50,000,000	0.00	0.11	8/27/20	2/25/21	_	4,625	-	4,625
			, ,						,		/

							Matrovitor		Amant	Dealized	Carred Income
	OLIGIB		5 V.		V-===1	0 (1) 5 (<u>Maturity</u>		Amort.	Realized	Earned Income
Type of Investment	CUSIP	Issuer Name	Par Value			Settle Date		arned Interest	<u>Expense</u>	<u>Gain/(Loss)</u>	/Net Earnings
U.S. Treasuries	912796XE4	TREASURY BILL	50,000,000	0.00	0.10	9/21/20	2/25/21	-	1,411	-	1,411
U.S. Treasuries	912796XE4	TREASURY BILL	100,000,000	0.00	0.12	8/27/20	2/25/21	-	10,000	-	10,000
U.S. Treasuries	912796C23	TREASURY BILL	25,000,000	0.00	0.10	9/30/20	3/2/21	-	66	-	66
U.S. Treasuries	912796C23	TREASURY BILL	25,000,000	0.00	0.10	9/30/20	3/2/21	-	68	-	68
U.S. Treasuries	912796C23	TREASURY BILL	50,000,000	0.00	0.10	9/29/20	3/2/21	-	281	-	281
U.S. Treasuries	912796C23	TREASURY BILL	50,000,000	0.00	0.11	9/29/20	3/2/21	-	292	-	292
U.S. Treasuries	9127964F3	TREASURY BILL	25,000,000	0.00	0.11	9/4/20	3/4/21	-	2,081	-	2,081
U.S. Treasuries	9127964F3	TREASURY BILL	150,000,000	0.00	0.12	9/3/20	3/4/21	-	13,417	-	13,417
U.S. Treasuries	9127964M8	TREASURY BILL	100,000,000	0.00	0.13	9/10/20	3/11/21	-	7,292	-	7,292
U.S. Treasuries	9128284B3	US TREASURY	50,000,000	2.38	1.64	11/22/19	3/15/21	97,663	(29,603)	-	68,060
U.S. Treasuries	9128284B3	US TREASURY	50,000,000	2.38	1.66	12/6/19	3/15/21	97,663	(28,982)	-	68,681
U.S. Treasuries	9127964N6	TREASURY BILL	50,000,000	0.00	0.11	9/17/20	3/18/21	-	2,139	-	2,139
U.S. Treasuries	9127964N6	TREASURY BILL	100,000,000	0.00	0.12	9/17/20	3/18/21	-	4,667	-	4,667
U.S. Treasuries	9127962F5	TREASURY BILL	25,000,000	0.00	0.10	9/24/20	3/25/21	-	496	-	496
U.S. Treasuries	9127962F5	TREASURY BILL	25,000,000	0.00	0.10	9/24/20	3/25/21	-	494	-	494
U.S. Treasuries	9127962F5	TREASURY BILL	100,000,000	0.00	0.11	9/24/20	3/25/21	-	2,042	-	2,042
U.S. Treasuries	912828C57	US TREASURY	50,000,000	2.25	2.39	4/15/19	3/31/21	92,230	5,728	-	97,958
U.S. Treasuries	9128284G2	US TREASURY	50,000,000	2.38	2.36	4/9/19	4/15/21	97,336	(557)	-	96,780
U.S. Treasuries	9128284G2	US TREASURY	50,000,000	2.38	1.68	12/9/19	4/15/21	97,336	(28,168)	-	69,168
U.S. Treasuries	9128284G2	US TREASURY	50,000,000	2.38	1.68	12/11/19	4/15/21	97,336	(27,925)	-	69,412
U.S. Treasuries	9128284T4	US TREASURY	50,000,000	2.63	1.66	11/26/19	6/15/21	107,582	(38,752)	_	68,829
U.S. Treasuries	9128284T4	US TREASURY	50,000,000	2.63	1.65	11/27/19	6/15/21	107,582	(39,442)	_	68,140
U.S. Treasuries	9128284T4	US TREASURY	50,000,000	2.63	1.69	12/11/19	6/15/21	107,582	(37,895)	_	69,687
U.S. Treasuries	9128284T4	US TREASURY	50,000,000	2.63	1.65	12/18/19	6/15/21	107,582	(39,349)	_	68,233
U.S. Treasuries	9128287A2	US TREASURY	50,000,000	1.63	1.71	11/8/19	6/30/21	66,236	3,320	_	69,557
U.S. Treasuries	9128287A2	US TREASURY	50,000,000	1.63	1.67	12/3/19	6/30/21	66,236	1,630	_	67,867
U.S. Treasuries	9128287A2	US TREASURY	50,000,000	1.63	1.65	12/9/19	6/30/21	66,236	1,133	_	67,369
U.S. Treasuries	912828S27	US TREASURY	25,000,000	1.13	1.64	8/15/17	6/30/21	22,928	10,187	_	33,115
U.S. Treasuries	912828Y20	US TREASURY	50,000,000	2.63	1.69	12/12/19	7/15/21	106,997	(37,617)	_	69,380
U.S. Treasuries	912828YC8	US TREASURY	50,000,000	1.50	1.66	12/9/19	8/31/21	62,155	6,407	_	68,562
U.S. Treasuries	912828T34	US TREASURY	50,000,000	1.13	1.69	12/11/19	9/30/21	46,115	22,851		68,966
U.S. Treasuries	912828T67	US TREASURY	50,000,000	1.15	1.43	11/10/16	10/31/21	50,951	7,034	_	57,985
U.S. Treasuries	912828U65	US TREASURY	100,000,000	1.75	1.43	12/13/16	11/30/21	143,443	11,376	-	154,819
U.S. Treasuries	912828U81	US TREASURY	50,000,000	2.00	1.61	11/22/19	12/31/21	81,522	(15,676)	-	65,846
					1.77					-	
U.S. Treasuries	912828XW5	US TREASURY	25,000,000	1.75		8/15/17	6/30/22	35,666	379	-	36,044
U.S. Treasuries	912828S35	US TREASURY	50,000,000	1.38	1.61	1/9/20	6/30/23	56,046	9,334	-	65,381
U.S. Treasuries	912828WE6	US TREASURY	50,000,000	2.75	1.71	12/17/19	11/15/23	112,092	(41,167)	-	70,925
Subtotals			\$ 5,521,000,000				a a	2,674,959	(22,999)	\$ - :	\$ 2,651,960
Federal Agencies	3130ADT93	FEDERAL HOME LOAN BANK	\$ -	2.40	2.43	3/14/18	9/14/20 \$	21,667 \$	221	\$ - :	\$ 21,887
Federal Agencies	313384G29	FED HOME LN DISCOUNT NT	ψ -	0.00	0.06	9/15/20	9/14/20 \$ 9/16/20	21,00 <i>1</i> \$	60	Ψ - ,	5 21,007 60
Federal Agencies	3133EJ3N7	FEDERAL FARM CREDIT BANK	-	2.77	2.79	12/21/18	9/21/20	38,472	289	-	38,761
	313384H36	FED HOME LN DISCOUNT NT	-	0.00	0.15	6/26/20	9/25/20	30,472	2,175	-	
Federal Agencies			-					20.020		-	2,175
Federal Agencies	3130ACE26	FEDERAL HOME LOAN BANK	-	1.38	1.48	9/8/17	9/28/20	30,938	2,330	-	33,267
Federal Agencies	3130ACE26	FEDERAL HOME LOAN BANK	-	1.38	1.48	9/8/17	9/28/20	18,563	1,398 28	-	19,960
Federal Agencies	313384H77	FED HOME LN DISCOUNT NT	-	0.00	0.04	9/28/20	9/29/20	-		-	28
Federal Agencies	313384H77	FED HOME LN DISCOUNT NT	-	0.00	0.04	9/28/20	9/29/20	-	28	-	28
Federal Agencies	3130ACK52	FEDERAL HOME LOAN BANK	25,530,000	1.70	2.48	3/12/18	10/5/20	36,168	15,828	-	51,996
Federal Agencies	313384J75	FED HOME LN DISCOUNT NT	50,000,000	0.00	0.15	7/9/20	10/7/20	-	6,042	-	6,042
Federal Agencies	313384J91	FED HOME LN DISCOUNT NT	13,500,000	0.00	0.14	7/13/20	10/9/20	-	1,575	-	1,575
Federal Agencies	313396K51	FREDDIE MAC DISCOUNT NT	31,819,000	0.00	0.15	7/7/20	10/13/20	-	3,977	-	3,977
Federal Agencies	313384K65	FED HOME LN DISCOUNT NT	25,000,000	0.00	0.17	6/8/20	10/14/20	-	3,438	-	3,438
Federal Agencies	313384K65	FED HOME LN DISCOUNT NT	25,000,000	0.00	0.17	6/8/20	10/14/20	<u>-</u>	3,438	-	3,438
Federal Agencies	3133EKR57	FEDERAL FARM CREDIT BANK	112,500,000	0.20	0.72	9/25/19	10/20/20	18,502	3,772	-	22,274

							Maturity		Amort.	Realized	Earned Income
Type of Investment	CUSIP	Issuer Name	Par Value	Coupon	YTM ¹	Settle Date		Farnad Interest		Gain/(Loss)	
Type of Investment Federal Agencies	3130AHDF7	FEDERAL HOME LOAN BANK	50,000,000	1.63	1.57	2/12/20	10/21/20	Earned Interest 67,708	(2,345)		/Net Earnings 65,363
Federal Agencies	313384L56	FED HOME LN DISCOUNT NT	50,000,000	0.00	0.14	7/15/20	10/21/20	07,700	5,833	-	5,833
Federal Agencies	3132X0KR1	FARMER MAC	25,000,000	0.36	0.14	11/2/16	11/2/20	7,432	5,055		7,432
Federal Agencies	3133EJT90	FEDERAL FARM CREDIT BANK	50,000,000	2.95	3.00	11/16/18	11/16/20	122,917	2,141		125,058
Federal Agencies	3137EAEK1	FREDDIE MAC	50,000,000	1.88	1.91	11/15/17	11/17/20	78,125	1,311	_	79,436
Federal Agencies	3134GBX56	FREDDIE MAC	60,000,000	2.25	2.12	11/13/17	11/24/20	112,500	(6,109)	_	106,391
Federal Agencies	3134GBLR1	FREDDIE MAC	24,715,000	1.75	1.75	5/25/17	11/25/20	36,043	58	_	36,101
Federal Agencies		FEDERAL FARM CREDIT BANK	25,000,000	1.90	1.91	11/27/17	11/27/20	39,583	202	_	39,785
Federal Agencies	3133EHW58		25,000,000	1.90	1.91	11/27/17	11/27/20	39,583	202	_	39,785
Federal Agencies	3130A3UQ5	FEDERAL HOME LOAN BANK	10,000,000	1.88	2.02	12/13/17	12/11/20	15,625	1,163	_	16,788
Federal Agencies	3132X0ZY0	FARMER MAC	12.750.000	2.05	2.07	12/15/17	12/15/20	21,781	234	_	22,015
Federal Agencies	313384T74	FED HOME LN DISCOUNT NT	25,000,000	0.00	0.17	6/19/20	12/18/20		3,542	-	3,542
Federal Agencies	313384T74	FED HOME LN DISCOUNT NT	25,000,000	0.00	0.17	6/19/20	12/18/20	-	3,542	-	3,542
Federal Agencies	3133EGX75	FEDERAL FARM CREDIT BANK	50,000,000	0.35	0.35	12/21/16	12/21/20	14,833	· -	-	14,833
Federal Agencies	3133EFTX5	FEDERAL FARM CREDIT BANK	100,000,000	0.48	0.48	12/24/15	12/24/20	42,146	-	-	42,146
Federal Agencies	313384V30	FED HOME LN DISCOUNT NT	50,000,000	0.00	0.16	7/7/20	12/30/20		6,833	-	6,833
Federal Agencies	3133EJ4Q9	FEDERAL FARM CREDIT BANK	100,000,000	2.55	2.58	1/11/19	1/11/21	212,500	2,709	-	215,209
Federal Agencies	3133EJCE7	FEDERAL FARM CREDIT BANK	50,000,000	2.35	2.59	4/16/18	2/12/21	97,917	9,476	-	107,393
Federal Agencies	3137EAEL9	FREDDIE MAC	22,000,000	2.38	2.47	2/16/18	2/16/21	43,542	1,590	-	45,131
Federal Agencies	313385CJ3	FED HOME LN DISCOUNT NT	47,000,000	0.00	0.12	8/28/20	2/26/21	-	4,504	-	4,504
Federal Agencies	3133EKCS3	FEDERAL FARM CREDIT BANK	50,000,000	2.55	2.58	3/11/19	3/11/21	106,250	1,026	-	107,276
Federal Agencies	3133EKCS3	FEDERAL FARM CREDIT BANK	50,000,000	2.55	2.58	3/11/19	3/11/21	106,250	1,026	-	107,276
Federal Agencies	3133EKR99	FEDERAL FARM CREDIT BANK	90,000,000	0.26	0.30	10/3/19	3/25/21	20,980	1,002	-	21,982
Federal Agencies	3132X0Q53	FARMER MAC	6,350,000	2.60	2.64	3/29/18	3/29/21	13,758	189	-	13,948
Federal Agencies	3132X0Q53	FARMER MAC	20,450,000	2.60	2.64	3/29/18	3/29/21	44,308	610	-	44,918
Federal Agencies	3133EKFP6	FEDERAL FARM CREDIT BANK	25,000,000	2.23	2.40	4/5/19	4/5/21	46,458	3,427	-	49,885
Federal Agencies	3133EKFP6	FEDERAL FARM CREDIT BANK	25,000,000	2.23	2.40	4/5/19	4/5/21	46,458	3,386	-	49,844
Federal Agencies	3133EJNS4	FEDERAL FARM CREDIT BANK	17,700,000	2.70	2.79	5/22/18	5/10/21	39,825	1,298	-	41,123
Federal Agencies	3135G0U35	FANNIE MAE	25,000,000	2.75	2.76	6/25/18	6/22/21	57,292	158	-	57,449
Federal Agencies	3135G0Q89	FANNIE MAE	25,000,000	1.38	1.38	10/21/16	10/7/21	28,646	-	-	28,646
Federal Agencies	3133EJK24	FEDERAL FARM CREDIT BANK	25,000,000	3.00	3.03	10/19/18	10/19/21	62,500	523	-	63,023
Federal Agencies	3133EGZJ7	FEDERAL FARM CREDIT BANK	14,500,000	1.38	1.38	10/25/16	10/25/21	16,615	-	-	16,615
Federal Agencies	3133EGZJ7	FEDERAL FARM CREDIT BANK	15,000,000	1.38	1.38	10/25/16	10/25/21	17,188	-	-	17,188
Federal Agencies	3133ELWS9		50,000,000	0.40	0.41	4/15/20	10/25/21	16,667	409	-	17,076
Federal Agencies	3133ELWS9	FEDERAL FARM CREDIT BANK	50,000,000	0.40	0.41	4/15/20	10/25/21	16,667	409	-	17,076
Federal Agencies	3133EJT74	FEDERAL FARM CREDIT BANK	50,000,000	3.05	3.09	11/15/18	11/15/21	127,083	1,369	-	128,452
Federal Agencies	3130AHJY0	FEDERAL HOME LOAN BANK	17,000,000	1.63	1.71	11/8/19	11/19/21	23,021	1,175	-	24,196
Federal Agencies	3130AHJY0	FEDERAL HOME LOAN BANK	25,000,000	1.63	1.71	11/8/19	11/19/21	33,854	1,728	-	35,583
Federal Agencies	3130AHJY0	FEDERAL HOME LOAN BANK	25,000,000	1.63	1.71	11/8/19	11/19/21	33,854	1,728	-	35,583
Federal Agencies	3130AHJY0	FEDERAL HOME LOAN BANK	45,000,000	1.63	1.71	11/8/19	11/19/21	60,938	3,111	-	64,049
Federal Agencies	3130AHJY0	FEDERAL HOME LOAN BANK	50,000,000	1.63	1.71	11/8/19	11/19/21	67,708	3,457	-	71,165
Federal Agencies	3133EJ3B3	FEDERAL FARM CREDIT BANK	19,000,000	2.80	0.74	3/19/20	12/17/21	44,333	(31,868)	-	12,465
Federal Agencies	3133EJ3B3	FEDERAL FARM CREDIT BANK FEDERAL FARM CREDIT BANK	25,000,000	2.80 2.80	2.84 2.84	12/17/18 12/17/18	12/17/21 12/17/21	58,333 58,333	705 705	-	59,038 59,038
Federal Agencies	3133EJ3B3	FEDERAL FARM CREDIT BANK	25,000,000	2.80	2.85	12/17/18	12/17/21	58,333	979	-	
Federal Agencies	3133EJ3B3		25,000,000							-	59,312
Federal Agencies Federal Agencies	3130AHSR5 3133ELTN4	FEDERAL HOME LOAN BANK FEDERAL FARM CREDIT BANK	22,500,000 50,000,000	1.63 0.53	1.68 0.69	12/20/19 3/18/20	12/20/21 1/18/22	30,469 22,083	997 5,075	-	31,466 27,158
Federal Agencies Federal Agencies	3133ELTN4	FEDERAL FARM CREDIT BANK	63,450,000	0.53	0.69	3/18/20	1/18/22	22,083 28,024	5,075 7,231	-	27,158 35,255
Federal Agencies	3133ELKN3	FEDERAL FARM CREDIT BANK	100,000,000	1.55	1.55	3/23/20 1/28/20	1/16/22	129,167	328	<u>-</u>	129,495
Federal Agencies	3133EKAK2	FEDERAL FARM CREDIT BANK	20,700,000	2.53	2.56	2/19/19	2/14/22	43,643	478	-	44,121
Federal Agencies	3133EKBV7	FEDERAL FARM CREDIT BANK	10,000,000	2.55	2.56	3/1/19	3/1/22	21,250	476 77	-	21,327
Federal Agencies		FEDERAL HOME LOAN BANK	17,780,000	2.50	2.36	4/5/19	3/11/22	37,042	(1,932)	-	35,109
Federal Agencies		FEDERAL HOME LOAN BANK	40,000,000	2.50	2.36	4/5/19	3/11/22	83,333	(4,436)	_	78,897
Federal Agencies		FEDERAL FARM CREDIT BANK	26,145,000	2.47	2.36	4/8/19	3/14/22	53,815	(2,270)	_	51,545
. odorar / igorioloo	3.0021001	ONE I / NAME ON LOTTE DANS	20,140,000		2.00	170/13	O, 17122	30,010	(2,210)		31,040

											- " .	
								<u>Maturity</u>		Amort.		Earned Income
Type of Investment	<u>CUSIP</u>	Issuer Name		ar Value		YTM ¹	Settle Date		Earned Interest		<u>Gain/(Loss)</u>	/Net Earnings
Federal Agencies	3133EKDC7			500,000	2.47	2.36	4/8/19	3/14/22	93,654	(3,773)	-	89,882
Federal Agencies	3133ELUQ5	FEDERAL FARM CREDIT BANK		000,000	0.70	0.70	3/25/20	3/25/22	14,583	41	-	14,624
Federal Agencies	3133ELUQ5	FEDERAL FARM CREDIT BANK		000,000	0.70	0.71	3/25/20	3/25/22	14,583	288	-	14,871
Federal Agencies	3133ELUQ5	FEDERAL FARM CREDIT BANK		000,000	0.70	0.71	3/25/20	3/25/22	14,583	164	-	14,748
Federal Agencies	3133ELUQ5	FEDERAL FARM CREDIT BANK		000,000	0.70	0.73	3/25/20	3/25/22	14,583	688	-	15,272
Federal Agencies	3135G0T45	FANNIE MAE		000,000	1.88	1.81	6/6/17	4/5/22	39,063	(1,229)	-	37,834
Federal Agencies	3135G0V59	FANNIE MAE		000,000	2.25	2.36	4/12/19	4/12/22	46,875	2,245	-	49,120
Federal Agencies	3135G0V59	FANNIE MAE		000,000	2.25	2.36	4/12/19	4/12/22	93,750	4,489	-	98,239
Federal Agencies	3135G0V59	FANNIE MAE		000,000	2.25	2.36	4/12/19	4/12/22	93,750	4,489	-	98,239
Federal Agencies	3133EKHB5	FEDERAL FARM CREDIT BANK		000,000	2.35	2.37	4/18/19	4/18/22	97,917	835	-	98,752
Federal Agencies	3133EKLR5	FEDERAL FARM CREDIT BANK		000,000	2.25	2.32	5/16/19	5/16/22	46,875	1,389	-	48,264
Federal Agencies	3133EKLR5	FEDERAL FARM CREDIT BANK	35	,000,000	2.25	2.32	5/16/19	5/16/22	65,625	1,945	-	67,570
Federal Agencies	3133EHLY7	FEDERAL FARM CREDIT BANK		000,000	1.88	1.85	6/6/17	6/2/22	78,125	(976)	-	77,149
Federal Agencies	3133EHLY7	FEDERAL FARM CREDIT BANK	50	000,000	1.88	1.88	6/9/17	6/2/22	78,125	41	-	78,166
Federal Agencies	3133ELDK7	FEDERAL FARM CREDIT BANK	20	000,000	1.63	1.63	12/16/19	6/15/22	27,167	35	-	27,202
Federal Agencies	3133ELDK7	FEDERAL FARM CREDIT BANK	25	000,000	1.63	1.63	12/16/19	6/15/22	33,958	44	-	34,002
Federal Agencies	3133ELDK7	FEDERAL FARM CREDIT BANK	25	000,000	1.63	1.63	12/16/19	6/15/22	33,958	44	-	34,002
Federal Agencies	3133EHZP1	FEDERAL FARM CREDIT BANK	25	000,000	1.85	0.69	3/18/20	9/20/22	38,542	(23,540)	-	15,002
Federal Agencies	3133ELVL5	FEDERAL FARM CREDIT BANK	40	000,000	0.70	0.71	4/3/20	10/3/22	23,333	329	-	23,662
Federal Agencies	3133ELJH8	FEDERAL FARM CREDIT BANK	10.	140,000	1.60	0.74	3/25/20	1/23/23	13,520	(7,083)	-	6,437
Federal Agencies	3134GVHA9	FREDDIE MAC		-	1.00	1.00	3/30/20	3/30/23	20,139	-	-	20,139
Federal Agencies	3134GVHA9	FREDDIE MAC		_	1.00	1.00	3/30/20	3/30/23	20,139	_	_	20,139
Federal Agencies	3134GVHA9	FREDDIE MAC		-	1.00	1.00	3/30/20	3/30/23	20,139	-	-	20,139
Federal Agencies	3134GVHA9			_	1.00	1.00	3/30/20	3/30/23	20,139	-	-	20,139
Federal Agencies	3133ELNE0	FEDERAL FARM CREDIT BANK	20.	495,000	1.43	0.85	3/18/20	2/14/24	24,423	(9,572)	_	14,852
Federal Agencies	3133ELCP7	FEDERAL FARM CREDIT BANK		000,000	1.63	1.66	12/3/19	12/3/24	33,854	657	-	34,511
Federal Agencies	3137EAEP0	FREDDIE MAC		000,000	1.50	1.52	2/14/20	2/12/25	6,250	63	_	6,313
Federal Agencies	3137EAEP0	FREDDIE MAC		000,000	1.50	1.52	2/14/20	2/12/25	6,250	63	_	6,313
Federal Agencies	3137EAEP0	FREDDIE MAC		000,000	1.50	1.52	2/14/20	2/12/25	6,250	63	_	6,313
Federal Agencies	3137EAEP0	FREDDIE MAC		000,000	1.50	1.52	2/14/20	2/12/25	18,750	190	_	18,940
Federal Agencies	3137EAEP0	FREDDIE MAC		000,000	1.50	1.52	2/14/20	2/12/25	62,500	633	_	63,133
Federal Agencies	3133ELQY3	FEDERAL FARM CREDIT BANK		000,000	1.21	1.22	3/23/20	3/3/25	16,133	154	_	16,287
Federal Agencies	3133ELQY3	FEDERAL FARM CREDIT BANK		000,000	1.21	1.24	3/23/20	3/3/25	24,200	594	_	24,794
Subtotals	OICCLEGIC	TEBEROLE TARKIN ORLEBIT BARRIO		524,000	1.2.		0/20/20	0/0/20	\$ 4,012,758	\$ 54,892	\$ -	\$ 4,067,650
			· - ,	,					, , , , , , , , , , , , , , , , , , , ,	· /	*	, , , , , , , , , , , , , , , , , , , ,
State/Local Agencies	13063DGA0	CALIFORNIA ST	\$ 33	000,000	2.80	2.80	4/25/18	4/1/21	\$ 77,000	\$ (37)	\$ -	\$ 76,963
State/Local Agencies	13066YTY5	CALIFORNIA ST DEPT OF WTR RESO	21	967,414	1.71	2.30	2/6/17	5/1/21	31,358	7,217	-	38,576
State/Local Agencies	91412GF59	UNIV OF CALIFORNIA CA REVENUES		769,000	1.91	1.40	8/9/16	5/15/21	2,816	(719)	-	2,097
Subtotals			\$ 56	736,414					\$ 111,174	\$ 6,461	\$ -	\$ 117,636
D 1 1 T D 1	DD0110051/2	DANK OF CAN EDANGIOCO	Φ.		0.40	0.46	0/05/63	0/04/63	Φ 0611	•	•	Φ 0.611
Public Time Deposits		BANK OF SAN FRANCISCO	\$	-	0.40	0.40	3/25/20	9/21/20		> -	*	\$ 2,211
Public Time Deposits	PPEQ54334		40	-	0.42	0.42	3/24/20	9/21/20	2,313	-	-	2,313
Public Time Deposits				000,000	0.20	0.20	6/4/20	12/1/20	1,644	-	-	1,644
Public Time Deposits	PPE505CM0			000,000	0.20	0.20	6/8/20	12/7/20	819	-	-	819
Public Time Deposits	PPE808900	BRIDGE BANK		000,000	0.22	0.22	6/23/20	12/23/20	1,808	-	-	1,808
Public Time Deposits		BANK OF SAN FRANCISCO		000,000	0.16	0.16	9/21/20	3/22/21	438	-	-	438
Public Time Deposits	PPEF10AD0	BRIDGE BANK		000,000	0.16	0.16	9/21/20	3/22/21	438	-	-	438
Subtotals			\$ 45	000,000					\$ 9,672	\$ -	\$ -	\$ 9,672
Negotiable CDs	06367BAC3	BANK OF MONTREAL CHICAGO	\$		0.43	0.43	11/25/19	9/2/20	\$ 603	¢	\$ -	\$ 603
Negotiable CDs		BANK OF MONTREAL CHICAGO	Ψ	-	1.01		3/11/20	9/14/20	36,472	Ψ -	Ф -	36,472
Negotiable CDs	06367BJM2 89114N5H4	TORONTO DOMINION BANK NY		-	0.48	1.01 0.48	3/11/20 9/25/19	9/14/20	30,472	-	-	30,472 30,874
ineguliable CDS	03114N3N4	TOTOTATO DOMINION BAINT INT		-	0.40	0.40	9/20/19	3/24/20	30,074	-	-	30,074
Negotiable CDs	06/17/10/1/2	BANK OF NOVA SCOTIA HOUS			0.40	0.40	0/27/10	0/20/20	10 220			10 220
Negotiable CDs Negotiable CDs	06417MCW3 89114N5M3	BANK OF NOVA SCOTIA HOUS TORONTO DOMINION BANK NY		-	0.49 0.50	0.49 0.50	9/27/19 9/27/19	9/28/20 9/28/20	18,239 18,759	-	-	18,239 18,759

							<u>Maturity</u>		Amort.	<u>Realized</u>	Earned Income
Type of Investment	<u>CUSIP</u>	Issuer Name	<u>Par Value</u>		YTM ¹	Settle Date		arned Interest	<u>Expense</u>	Gain/(Loss)	/Net Earnings
Negotiable CDs	06417MDE2	BANK OF NOVA SCOTIA HOUS	50,000,000	0.49	0.49	10/3/19	10/9/20	20,232	-	-	20,232
Negotiable CDs	89114N6E0	TORONTO DOMINION BANK NY	50,000,000	0.49	0.49	10/1/19	10/9/20	20,232	-	-	20,232
Negotiable CDs	06370R6W4	BANK OF MONTREAL CHICAGO	50,000,000	0.40	0.40	11/13/19	10/26/20	17,971	-	-	17,971
Negotiable CDs	96130ADY1	WESTPAC BANKING CORP NY	50,000,000	0.42	0.42	10/30/19	10/28/20	18,134	-	-	18,134
Negotiable CDs	78012URS6	ROYAL BANK OF CANADA NY	35,000,000	0.36	0.36	12/3/19	12/3/20	10,700	-	-	10,700
Negotiable CDs	06367BBD0	BANK OF MONTREAL CHICAGO	50,000,000	1.85	1.85	12/3/19	12/4/20	77,083	-	-	77,083
Negotiable CDs	96130AEP9	WESTPAC BANKING CORP NY	50,000,000	0.39	0.39	12/6/19	12/9/20	17,113	-	-	17,113
Negotiable CDs	96130AET1	WESTPAC BANKING CORP NY	75,000,000	1.86	1.86	12/13/19	12/14/20	116,250	-	-	116,250
Negotiable CDs	89114NFY6	TORONTO DOMINION BANK NY	70,000,000	1.73	1.73	1/23/20	1/6/21	100,917	-	-	100,917
Negotiable CDs	06367BFR5	BANK OF MONTREAL CHICAGO	50,000,000	0.30	0.30	1/29/20	1/28/21	12,365	-	-	12,365
Negotiable CDs	06367BJF7	BANK OF MONTREAL CHICAGO	100,000,000	0.54	0.54	3/10/20	3/1/21	44,594	-	-	44,594
Negotiable CDs	78012UTJ4	ROYAL BANK OF CANADA NY	100,000,000	0.90	0.90	3/12/20	3/15/21	75,568	-	-	75,568
Subtotals		\$	730,000,000				\$	636,106	\$ -	\$ -	\$ 636,106
Medium Term Notes	89236TFQ3	TOYOTA MOTOR CREDIT CORP \$	5,000,000	3.05	3.08	1/8/19	1/8/21 \$	12,708	\$ 123	\$ -	\$ 12,831
Subtotals		\$	5,000,000				\$	12,708	\$ 123	\$ -	
		<u> </u>	,				·	•	•		•
Money Market Funds	262006208	DREYFUS GOVERN CASH MGMT-I \$		0.03	0.03	9/30/20	10/1/20 \$		\$ -	\$ -	\$ 293
Money Market Funds	608919718	FEDERATED GOVERNMENT OBL-PRM	951,019,123	0.05	0.05	9/30/20	10/1/20	40,979	-	-	40,979
Money Market Funds	09248U718	BLACKROCK LIQ INST GOV FUND	10,544,422	0.06	0.06	9/30/20	10/1/20	500	-	-	500
	31607A703	FIDELITY INST GOV FUND	363,314,299	0.04	0.04	9/30/20	10/1/20	11,144	-	-	11,144
	61747C707	MORGAN STANLEY INST GOVT FUND	11,384,403	0.02	0.02	9/30/20	10/1/20	187	-	-	187
Subtotals		\$	1,346,865,590				\$	53,103	\$ -	\$ -	\$ 53,103
Supranationals	459058GA5	INTL BK RECON & DEVELOP \$	_	1.63	1.64	8/29/17	9/4/20 \$	6.775	\$ 29	\$ -	\$ 6.804
Supranationals	45905UQ80	INTL BK RECON & DEVELOP	50.000.000	1.95	1.97	11/9/17	11/9/20 U	81,250	958	Ψ -	82,208
Supranationals	45905UQ80	INTL BK RECON & DEVELOP	50.000.000	1.95	2.15	12/20/17	11/9/20	81,250	8,005	_	89,255
Supranationals	459052Q66	INTL BK RECON & DEVELOP DISCOUN	25,000,000	0.00	0.10	8/25/20	11/23/20		2,083	_	2,083
Supranationals	459052R57	IBRD DISCOUNT NOTE	50,000,000	0.00	0.10	8/7/20	11/30/20	-	4,167	-	4,167
Supranationals	45950KCM0	INTERNATIONAL FINANCE CORP	50,000,000	2.25	2.35	1/25/18	1/25/21	93,750	4,024	-	97,774
Supranationals	4581X0DB1	INTER-AMERICAN DEVEL BK	45,000,000	2.63	2.70	4/19/18	4/19/21	98,438	2,710	-	101,147
Supranationals	4581X0DB1	INTER-AMERICAN DEVEL BK	50,000,000	2.63	2.84	5/16/18	4/19/21	109,375	8,588	-	117,963
Supranationals	45950KCJ7	INTERNATIONAL FINANCE CORP	12,135,000	1.13	2.97	5/23/18	7/20/21	11,387	16,587	-	27,974
Supranationals	459058GH0	INTL BK RECON & DEVELOP	50,000,000	2.75	2.85	7/25/18	7/23/21	114,583	3,208	-	117,792
Supranationals	459058HV8	INTL BK RECON & DEVELOP	25,000,000	2.05	2.05	1/28/20	1/28/25	42,708	-	-	42,708
Supranationals	459058HV8	INTL BK RECON & DEVELOP	25,000,000	2.05	2.05	1/28/20	1/28/25	42,708	-	-	42,708
Supranationals Subtotals	459058HV8	INTL BK RECON & DEVELOP	50,000,000	2.05	2.05	1/28/20	1/28/25	85,417 767,641	\$ 50,359	-	85,417 \$ 818,000
Subtotals		\$	482,135,000				•	107,041	р 50,359	\$ -	Φ 010,000
Grand Totals		\$	11,283,261,004				- \$	8,278,122	\$ 88,837	\$ -	\$ 8,366,959

Yield to maturity is calculated at purchase

Investment Transactions Pooled Fund

For month ended September 30, 2020

Purchase 9/1/20 2/2/21 U.S. Treasuries TREASURY BILL 912796B65 \$ 50,000,000 0.00 0.11 \$ 99.95 \$ - \$ 48 Purchase 9/2/20 9/3/20 U.S. Treasuries TREASURY BILL 912796XH7 20,000,000 0.00 0.08 100.00 - 15 Purchase 9/2/20 9/3/20 U.S. Treasuries TREASURY BILL 912796XH7 50,000,000 0.00 0.07 100.00 - 45 Purchase 9/3/20 12/3/20 U.S. Treasuries TREASURY BILL 912796TU3 50,000,000 0.00 0.11 99.97 - 45 Purchase 9/3/20 3/4/21 U.S. Treasuries TREASURY BILL 9127964F3 150,000,000 0.00 0.12 99.94 - 145 Purchase 9/4/20 3/4/21 U.S. Treasuries TREASURY BILL 9127964F3 25,000,000 0.00 0.11 99.94 - 24 Purchase 9/4/20 3/4/21 U.S. Treasuries	ansaction 9,976,258 9,999,956
Purchase 9/2/20 9/3/20 U.S. Treasuries TREASURY BILL 912796XH7 20,000,000 0.00 0.08 100.00 - 15 Purchase 9/2/20 9/3/20 U.S. Treasuries TREASURY BILL 912796XH7 50,000,000 0.00 0.07 100.00 - 45 Purchase 9/3/20 12/3/20 U.S. Treasuries TREASURY BILL 912796TU3 50,000,000 0.00 0.11 99.97 - 45 Purchase 9/3/20 3/4/21 U.S. Treasuries TREASURY BILL 9127964F3 150,000,000 0.00 0.12 99.94 - 145 Purchase 9/4/20 2/2/21 U.S. Treasuries TREASURY BILL 912796B65 50,000,000 0.00 0.12 99.95 - 45 Purchase 9/4/20 3/4/21 U.S. Treasuries TREASURY BILL 9127964F3 25,000,000 0.00 0.11 99.94 - 24	
Purchase 9/2/20 9/3/20 U.S. Treasuries TREASURY BILL 912796XH7 50,000,000 0.00 0.07 100.00 - 45 Purchase 9/3/20 12/3/20 U.S. Treasuries TREASURY BILL 912796TU3 50,000,000 0.00 0.11 99.97 - 45 Purchase 9/3/20 3/4/21 U.S. Treasuries TREASURY BILL 9127964F3 150,000,000 0.00 0.12 99.94 - 145 Purchase 9/4/20 2/2/21 U.S. Treasuries TREASURY BILL 912796B65 50,000,000 0.00 0.12 99.95 - 45 Purchase 9/4/20 3/4/21 U.S. Treasuries TREASURY BILL 9127964F3 25,000,000 0.00 0.11 99.94 - 24	3 999 956
Purchase 9/3/20 12/3/20 U.S. Treasuries TREASURY BILL 912796TU3 50,000,000 0.00 0.11 99.97 - 49 Purchase 9/3/20 3/4/21 U.S. Treasuries TREASURY BILL 9127964F3 150,000,000 0.00 0.12 99.94 - 149 Purchase 9/4/20 2/2/21 U.S. Treasuries TREASURY BILL 9127968F3 50,000,000 0.00 0.12 99.95 - 49 Purchase 9/4/20 3/4/21 U.S. Treasuries TREASURY BILL 9127964F3 25,000,000 0.00 0.11 99.94 - 24	
Purchase 9/3/20 3/4/21 U.S. Treasuries TREASURY BILL 9127964F3 150,000,000 0.00 0.12 99.94 - 149 Purchase 9/4/20 2/2/21 U.S. Treasuries TREASURY BILL 912796B65 50,000,000 0.00 0.12 99.95 - 49 Purchase 9/4/20 3/4/21 U.S. Treasuries TREASURY BILL 9127964F3 25,000,000 0.00 0.11 99.94 - 24	9,999,903
Purchase 9/4/20 2/2/21 U.S. Treasuries TREASURY BILL 912796B65 50,000,000 0.00 0.12 99.95 - 49 Purchase 9/4/20 3/4/21 U.S. Treasuries TREASURY BILL 9127964F3 25,000,000 0.00 0.11 99.94 - 24	9,986,729
Purchase 9/4/20 3/4/21 U.S. Treasuries TREASURY BILL 9127964F3 25,000,000 0.00 0.11 99.94 - 24	9,912,792
	9,975,882
	4,986,048
Purchase 9/8/20 2/9/21 U.S. Treasuries TREASURY BILL 912796B73 50,000,000 0.00 0.12 99.95 - 49	9,974,868
	9,998,646
Purchase 9/10/20 9/22/20 U.S. Treasuries TREASURY BILL 9127963Z0 50,000,000 0.00 0.07 100.00 - 49	9,998,833
	9,936,806
	4,999,778
	4,999,944
	9,998,917
	5,999,940
	9,999,271
	9,998,542
	9,998,522
· ·	3,000,000
	2,000,000
	9,972,194
	9,939,333
	9,977,854
· ·	0,000,000
	0,000,000
	4,999,581
	4,999,388
	9,977,007
	9,979,445
	6,000,000
	9,998,989
	9,997,375
	9,995,222
	4,987,108
· ·	4,987,159
	9,946,917
	9,998,183
	4,999,972
	4,999,972
	9,999,931
	4,997,402
	4,991,406
	9,997,628
	4,993,438
	9,982,451
	9,978,397
	9,977,542
Purchase 9/30/20 10/1/20 Money Market Funds DREYFUS GOVERN CASH MGMT 262006208 293 0.03 0.03 100.00 -	293
Purchase 9/30/20 10/1/20 Money Market Funds FEDERATED GOVERNMENT OBL 608919718 40,979 0.05 0.05 100.00 -	40,979
	0,000,000
Purchase 9/30/20 10/1/20 Money Market Funds BLACKROCK LIQ INST GOV F 09248U718 500 0.06 0.06 100.00 -	500
Purchase 9/30/20 10/1/20 Money Market Funds FIDELITY INST GOV FUND 31607A703 11,144 0.04 0.04 100.00 -	11,144

Investment Transactions Pooled Fund

Transaction	Settle Date	Maturity	Type of Investment	Issuer Name	CUSIP		Par Value	Coupon	YTM	Price	Interest	Transaction
Purchase	9/30/20	10/1/20		FIDELITY INST GOV FUND	31607A703		42,000,000	0.04	0.04	100.00	-	42,000,000
Purchase	9/30/20	10/1/20		MORGAN STANLEY INST GOVT	61747C707		187	0.02	0.02	100.00	_	187
Purchase	9/30/20	11/19/20	U.S. Treasuries	TREASURY BILL	9127963A5		50,000,000	0.00	0.08	99.99	_	49,994,757
Purchase	9/30/20	2/23/21	U.S. Treasuries	TREASURY BILL	912796B99		50,000,000	0.00	0.10	99.96	-	49,980,635
Purchase	9/30/20	3/2/21	U.S. Treasuries	TREASURY BILL	912796C23		25,000,000	0.00	0.10	99.96	_	24,989,853
Purchase	9/30/20	3/2/21	U.S. Treasuries	TREASURY BILL	912796C23		25,000,000	0.00	0.10	99.96	_	24,989,641
Subtotals	3/30/20	3/2/21	U.U. Treasures	TREADORT BILL	312730023	\$2	,399,053,103	0.00	0.09 \$		\$ -	\$2,398,423,515
Custotaio						Ψ=	,000,000,100	0.01	0.00 ψ	00.01	Ψ	ψΞ,000,120,010
Sale	9/2/20	10/1/20	Money Market Funds	FEDERATED GOVERNMENT OBL	608919718	\$	52,000,000	0.05	0.05 \$	100.00	\$ -	\$ 52,000,000
Sale	9/3/20	10/1/20		FEDERATED GOVERNMENT OBL	608919718	•	100,000,000	0.05	0.05	100.00	-	100,000,000
Sale	9/3/20	10/1/20		FIDELITY INST GOV FUND	31607A703		17,000,000	0.04	0.04	100.00	-	17,000,000
Sale	9/4/20	10/1/20		FIDELITY INST GOV FUND	31607A703		82,000,000	0.04	0.04	100.00	-	82,000,000
Sale	9/8/20	10/1/20	,	FIDELITY INST GOV FUND	31607A703		7,000,000	0.04	0.04	100.00	-	7,000,000
Sale	9/9/20	10/1/20		FEDERATED GOVERNMENT OBL	608919718		65,000,000	0.05	0.05	100.00	-	65,000,000
Sale	9/10/20	10/1/20		FEDERATED GOVERNMENT OBL	608919718		79,000,000	0.05	0.05	100.00	-	79,000,000
Sale	9/11/20	10/1/20		FIDELITY INST GOV FUND	31607A703		26,000,000	0.04	0.04	100.00	-	26,000,000
Sale	9/14/20	10/1/20		FEDERATED GOVERNMENT OBL	608919718		38,000,000	0.05	0.05	100.00	-	38,000,000
Sale	9/16/20	10/1/20		FIDELITY INST GOV FUND	31607A703		12,000,000	0.04	0.04	100.00	_	12,000,000
Sale	9/18/20	10/1/20		FIDELITY INST GOV FUND	31607A703		45,000,000	0.04	0.04	100.00	-	45,000,000
Sale	9/21/20	10/1/20		FIDELITY INST GOV FUND	31607A703		19,000,000	0.04	0.04	100.00	_	19,000,000
Sale	9/22/20	10/1/20		FEDERATED GOVERNMENT OBL	608919718		18,000,000	0.05	0.05	100.00	-	18,000,000
Sale	9/24/20	10/1/20		FIDELITY INST GOV FUND	31607A703		13,000,000	0.04	0.04	100.00	_	13,000,000
Sale	9/28/20	10/1/20		FEDERATED GOVERNMENT OBL	608919718		65,000,000	0.05	0.05	100.00	-	65,000,000
Sale	9/29/20	10/1/20	,	FIDELITY INST GOV FUND	31607A703		14,000,000	0.04	0.04	100.00	_	14,000,000
Subtotals	0/20/20	10/1/20	Worldy Warket Farias	TIBELITY INTO TOO VI CIND	0100171100	\$	652,000,000	0.05	0.05 \$		\$ -	\$ 652,000,000
							00_,000,000		V.00 V		Y	+ 00=,000,000
Call	9/30/20	3/30/23	Federal Agencies	FREDDIE MAC	3134GVHA9	\$	25,000,000	1.00	1.00	100.00	\$ -	\$ 25,000,000
Call	9/30/20	3/30/23	Federal Agencies	FREDDIE MAC	3134GVHA9		25,000,000	1.00	1.00	100.00	-	25,000,000
Call	9/30/20	3/30/23	Federal Agencies	FREDDIE MAC	3134GVHA9		25,000,000	1.00	1.00	100.00	-	25,000,000
Call	9/30/20	3/30/23	Federal Agencies	FREDDIE MAC	3134GVHA9		25,000,000	1.00	1.00	100.00	-	25,000,000
Subtotals						\$	100,000,000	1.00	1.00 \$	-	\$ -	\$ 100,000,000
NA-to-vite .	0/4/00	0/4/00	U.O. Tananassian	TDE ACLIDY DILL	040700000	Φ	F0 000 000	0.00	0.45	400.00	Φ.	Ф г о ооо ооо
Maturity	9/1/20	9/1/20	U.S. Treasuries	TREASURY BILL	9127963R8	\$	50,000,000	0.00	0.15	100.00		\$ 50,000,000
Maturity	9/2/20	9/2/20	Negotiable CDs	BANK OF MONTREAL CHICAGO	06367BAC3		50,000,000	0.43	0.43	100.00	55,456	50,055,456
Maturity	9/3/20	9/3/20	U.S. Treasuries	TREASURY BILL	912796XH7		20,000,000	0.00	0.08	100.00	-	20,000,000
Maturity	9/3/20	9/3/20	U.S. Treasuries	TREASURY BILL	912796XH7		50,000,000	0.00	0.07	100.00	400 500	50,000,000
Maturity	9/4/20	9/4/20	Supranationals	INTL BK RECON & DEVELOP	459058GA5		50,000,000	0.77	0.83	100.00	406,500	50,406,500
Maturity	9/8/20	9/8/20	U.S. Treasuries	TREASURY BILL	9127963X5		25,000,000	0.00	0.16	100.00	-	25,000,000
Maturity	9/8/20	9/8/20	U.S. Treasuries	TREASURY BILL	9127963X5		25,000,000	0.00	0.16	100.00	-	25,000,000
Maturity	9/10/20	9/10/20	U.S. Treasuries	TREASURY BILL	912796TJ8		50,000,000	0.00	0.16	100.00	-	50,000,000
Maturity	9/10/20	9/10/20	U.S. Treasuries	TREASURY BILL	912796TJ8		50,000,000	0.00	0.17	100.00	-	50,000,000
Maturity	9/14/20	9/14/20	Negotiable CDs	BANK OF MONTREAL CHICAGO	06367BJM2		100,000,000	1.01	1.01	100.00	524,639	100,524,639
Maturity	9/14/20	9/14/20	Federal Agencies	FEDERAL HOME LOAN BANK	3130ADT93		25,000,000	2.40	2.43	100.00	300,000	25,300,000
Maturity	9/15/20	9/15/20	U.S. Treasuries	TREASURY BILL	9127963Y3		25,000,000	0.00	0.08	100.00	-	25,000,000
Maturity	9/15/20	9/15/20	U.S. Treasuries	TREASURY BILL	9127963Y3		25,000,000	0.00	0.08	100.00	-	25,000,000
Maturity	9/15/20	9/15/20	U.S. Treasuries	TREASURY BILL	9127963Y3		40,000,000	0.00	0.15	100.00	-	40,000,000
Maturity	9/15/20	9/15/20	U.S. Treasuries	TREASURY BILL	9127963Y3		100,000,000	0.00	0.15	100.00	-	100,000,000
Maturity	9/16/20	9/16/20	Federal Agencies	FED HOME LN DISCOUNT NT	313384G29		36,000,000	0.00	0.06	100.00	-	36,000,000
Maturity	9/17/20	9/17/20	U.S. Treasuries	TREASURY BILL	9127962G3		100,000,000	0.00	0.18	100.00	-	100,000,000
Maturity	9/21/20	9/21/20	Federal Agencies	FEDERAL FARM CREDIT BANK	3133EJ3N7		25,000,000	2.77	2.79	100.00	346,250	25,346,250
Maturity	9/21/20	9/21/20		BANK OF SAN FRANCISCO	PP9U66BY8		10,000,000	0.40	0.40	100.00	8,822	10,008,822
Maturity	9/21/20	9/21/20	Public Time Deposits		PPEQ54334		10,000,000	0.42	0.42	100.00	4,960	10,004,960
Maturity	9/22/20	9/22/20	U.S. Treasuries	TREASURY BILL	9127963Z0		50,000,000	0.00	0.07	100.00	-	50,000,000

Investment Transactions

Pooled Fund

Maturity 92220 92222 U.S. Treasuries TREASURY BILL 912769520 5,000,000 0,00	Transaction	Settle Date	Maturity	Type of Investment	Issuer Name	CUSIP	Par Value	Coupon	YTM	Price	Interest	Transaction
Maturity 9/22/20 9/22/20 12/22 Negotiable CD												
Maurity 9/24/20 9/24/20 N. Treasuries TREASURY BILL 912796741 25,000,000 0.40 0.48 0.40 0.00 0.7 25,000,000											_	
Maturity 9/24/20 9/24/20 9/24/20 9/25/20 75/20 9/25/	•						, ,				41 613	
Maturity 924/20 924/20 924/20 925 Federal Agencies TREASURY BILL 9127962H1 50,000,000 0.00 0.05 100,000 - 50,000,000 Maturity 928/20 928/20 Federal Agencies BARK OF NOVA SCOTTA HOUS 08417McV3 50,000,000 0.00 0.49 0.49 1.00 126,254 150,023.41 Maturity 928/20 928/20 828/20 Federal Agencies TREASURY BILL 81,000,000 0.00 0.49 0.49 0.49 100,000 126,254 150,023.41 Maturity 928/20 928/20 928/20 Federal Agencies TREASURY BILL 81,000,000 0.00 0.50 0.50 0.50 0.00 0.22,233 Maturity 928/20 928/20 928/20 Federal Agencies FEDERAL HOME LONG MARK 81,000,000 0.50 0.50 0.50 0.00 0.22,233 50,022,233 Maturity 928/20 928/20 928/20 Federal Agencies FEDERAL HOME LONG MARK 81,000,000 0.50												
Maturity 9/25/20 9/25/20 8/25/20 Federal Agencies FED HOME LIN DISCOUNT NT 313384H36 22,500,000 0.00 0.01 100,000 - 22,500,000 0.0											_	
Maturity 92/82/0 92/82/0 92/82/0 Febrar Agencies FEDERAL HOME LOAN BANK 3130ACE26 18,000,000 1.38 1.48 10.00 123,755 18,123,759 18,12											_	
Maturity 92/82/0 97/82/0 97/82/0 97/82/0 96/											20.941	
Maturity 92/82/0 92/82/0 5/28/20 5/2	•											
Maturity 9/28/20 9/28/20 Negotiable CDs TORONTO DOMINION BANN NY 89114N5M3 50,000,000 0.50 100,00 22,233 50,022/233 50,022/233 Maturity 9/29/20 9/29/20 9/29/20 Federal Agencies FED HOME LID DISCOUNT NT 313384H77 25,000,000 0.00 0.04 100,00 - 25,000,000 2,000												
Maturity 9/29/20 9/29/20 5/29/20 Federal Agencies FED HOME ILN DISCOUNT NT 313384H77 25,000,000 0.00 0.04 100.00 - 25,000,000 Maturity 9/29/20 9/29/20 U.S. Treasuries TREASURY BILL 91/27964A4 50,000,000 0.00 0.08 100.00 - 50,000,000 Maturity 9/29/20 9/29/20 U.S. Treasuries TREASURY BILL 91/27964A4 50,000,000 0.00 0.05 100.00 - 50,000,000 Maturity 9/29/20 9/29/20 U.S. Treasuries TREASURY BILL 91/27964A4 50,000,000 0.00 0.05 100.00 - 50,000,000 Maturity 9/29/20 9/29/20 U.S. Treasuries TREASURY BILL 91/27964A4 50,000,000 0.00 0.05 100.00 50,000,000 Maturity 9/29/20 9/20/20 U.S. Treasuries TREASURY BILL 91/27964A4 50,000,000 0.00 0.05 100.00 50,000,000 Maturity 9/29/20 9/20/20 U.S. Treasuries TREASURY BILL 91/27968A4 50,000,000 0.00 0.05 100.00 825,000 50,000,000 Maturity 9/29/20 9/20/20 U.S. Treasuries TREASURY BILL 91/27968A4 50,000,000 0.00 0.05 100.00 825,000 50,000,000 Maturity 9/20/20 3/1/21 Negotiable CDs BANK OF MONTREAL CHICAGO 663678IJF 100,000,000 0.05 0.05 0.00 0.00 43,148 104,149 10												
Maturiry 9/29/20 9/2											-	
Maturiry 9/29/20 9/29/20 U.S. Treasuries TREASURY BILL 9127964A4 50,000,000 0.00 0.08 100,00 - 50,000,000 Maturiry 9/29/20 9/29/20 U.S. Treasuries TREASURY BILL 9127964A4 50,000,000 0.00 0.05 100,00 - 50,000,000 Maturiry 9/29/20 9/29/20 U.S. Treasuries TREASURY BILL 9127964A4 50,000,000 0.07 0.05 100,00 - 50,000,000 0.00 0											-	
Maturity 9/29/20 9/29/20 U.S. Treasuries TREASURY BILL 912/7964A4 5,000,000 0.00 0.05 100,00 - 50,000,000 5,000,00									0.08		-	
Maturity 9/29/20 9/29/20 U.S. Treasuries TREASURY BILL 91/27964A4 50,000,000 0.00 0.05 100,000 50,000,000 60,025,000 50,000,000 50,000,000 60,025,000 50,000,000 50,00									0.08		-	
Maturity 9/30/20 9/30/20 U.S. Treasuries US TREASURY 9/12828582 60,000,000 2.75 1.81 100,00 825,000 60,825,000 Subtotals S			9/29/20	U.S. Treasuries		9127964A4		0.00	0.05	100.00	-	
Interest 9/1/20 12/1/20 Public Time Deposits SAN FRANCISCO CREDIT UNI Interest 9/1/20 3/1/21 Negotiable CDs BANK OF MONTREAL CHICAGO 66367B.JFT 100,000,000 0.20 0.20 0.00 0.00 \$4,878 1.00				U.S. Treasuries					1.81		825,000	
Interest 9/1/20 3/1/21 Negotiable CDs RAPMER AL CHICAGO 06367BJF7 100,000,000 0.54 0.54 0.00 0.00 143,148 144,000 147,560 147,	Subtotals						\$1,621,500,000	0.39	0.43 \$	- \$	2,886,414	\$1,624,386,414
Interest 9/1/20 3/1/21 Negotiable CDs RAPMER AL CHICAGO 06367BJF7 100,000,000 0.54 0.54 0.00 0.00 143,148 144,000 147,560 147,	lmt	0/4/00	40/4/00	Dublic Times Describe	CAN EDANGICO ODEDITURI	DDEE04DU0	¢ 40,000,000	0.00	0.00	0.00	0.00	ф 4.07C
Interest 9/1/20 31/12/2 Federal Agencies FEDERAL FARM CREDIT BANK 3133EKBV7 10,000,000 2.55 2.56 0.00 0.00 0.00 7.655							+ -,,					'
Interest 9/2/20 11/2/20 Federal Agencies FARMER MAC 3132X0KR1 2.5000.000 0.36 0.36 0.00 0.00 7.655				•			, ,					
Interest 9/3/20 12/3/20 3/3/25 Federal Agencies FEDERAL FARM CREDIT BANK 3133ELQY3 24,000,000 1.21 1.24 0.00 0.00 39,930 10 1.20 1.							-,,					
Interest 9/3/20 3/3/25 Federal Agencies FEDERAL FARM CREDIT BANK 31/33/ELQY3 16,000,000 1.21 1.22 0.00 0.00 0.68,800							, ,					
Interest 97/20 3/3/25 Federal Agencies FEDERAL FARM CREDIT BANK 3133ELOY3 24,000,000 1.21 1.24 0.00 0.00 1.45,200 1.16 1.24 1.				•			, ,					,
Interest 99/720 12/720 Public Time Deposits BANK OF SAN FRANCISCO PEEGSCM0 5,000,000 0.18 0.18 0.00 0.00 2.514				U			, ,					,
Interest 9/9/20 10/9/20 Negotiable CDs SANK OF NOVA SCOTIA HOUS 06417MDE2 50,000,000 0.49 0.49 0.00 0.00 20,224 Interest 9/9/20 12/9/20 Negotiable CDs TORONTO DOMINION BANK NY 89114NEED 50,000,000 0.49 0.49 0.00 0.00 20,224 Interest 9/9/20 12/9/20 Negotiable CDs VESTPAC BANKING CORP NY 96130AEP9 50,000,000 0.46 0.46 0.00 0.00 0.00 20,224 Interest 9/11/20 3/11/21 Federal Agencies FEDERAL FARM CREDIT BANK 3133EKCS3 50,000,000 2.55 2.58 0.00 0.00 637,500 Interest 9/11/20 3/11/22 Federal Agencies FEDERAL FARM CREDIT BANK 3133EKCS3 50,000,000 2.55 2.58 0.00 0.00 0.37,500 Interest 9/11/20 3/11/22 Federal Agencies FEDERAL HOME LOAN BANK 313378WG2 17,780,000 2.50 2.36 0.00 0.00 0.00 Interest 9/14/20 3/14/22 Federal Agencies FEDERAL FARM CREDIT BANK 3133EKDG7 2.6145,000 2.47 2.36 0.00 0.00 0.00 0.00 Interest 9/14/20 3/14/22 Federal Agencies FEDERAL FARM CREDIT BANK 3133EKDG7 2.6145,000 2.47 2.36 0.00 0.00 0.00 0.00 0.00 Interest 9/14/20 3/14/22 Federal Agencies FEDERAL FARM CREDIT BANK 3133EKDG7 2.6145,000 2.47 2.36 0.00 0.00 0.00 0.00 0.00 0.00 0.00 0.00 Interest 9/15/20 3/15/21 U.S. Treasuries FEDERAL FARM CREDIT BANK 3133EKDG7 4.000,000 0.23 1.66 0.00 0.												
Interest 9/9/20 10/9/20 Negotiable CDs TORONTO DOMINION BANK NY 96130AEP9 50,000,000 0.49 0.49 0.00 0.00 0.00 59,146				•			, ,					,
Interest 9/9/20 12/9/20 Negotiable CDs WESTPAC BANKING CORP NY 96130AEP9 50,000,000 0.46 0.46 0.00 0.00 59,166							, ,					
Interest 9/11/20 3/11/21 Federal Agencies FEDERAL FARM CREDIT BANK 3133EKCS3 50,000,000 2.55 2.58 0.00 0.00 637,500 Interest 9/11/20 3/11/21 Federal Agencies FEDERAL FARM CREDIT BANK 3133EKCS3 50,000,000 2.55 2.58 0.00 0.00 637,500 Interest 9/11/20 3/11/22 Federal Agencies FEDERAL HOME LOAN BANK 313378WG2 17,780,000 2.50 2.36 0.00 0.00 500,000 Interest 9/14/20 3/14/22 Federal Agencies FEDERAL HOME LOAN BANK 313378WG2 40,000,000 2.50 2.36 0.00 0.00 500,000 Interest 9/14/20 3/14/22 Federal Agencies FEDERAL FARM CREDIT BANK 3133EKDC7 26,145,000 2.47 2.36 0.00 0.00 0.00 322,891 Interest 9/14/20 3/14/22 Federal Agencies FEDERAL FARM CREDIT BANK 3133EKDC7 45,500,000 2.47 2.36 0.00 0.00 0.00 561,925 Interest 9/15/20 3/15/21 U.S. Treasuries FEDERAL FARM CREDIT BANK 3133EKDC7 45,500,000 2.47 2.36 0.00 0.00 0.00 561,925 Interest 9/15/20 3/15/21 U.S. Treasuries US TREASURY 9128284B3 50,000,000 2.38 1.64 0.00 0.00 593,750 Interest 9/20/20 3/15/21 U.S. Treasuries US TREASURY 9128284B3 50,000,000 2.38 1.66 0.00 0.00 593,750 Interest 9/20/20 9/20/22 Federal Agencies FEDERAL FARM CREDIT BANK 3133EKDC7 125,000,000 2.38 1.66 0.00 0.00 593,750 Interest 9/21/20 12/24/20 Federal Agencies FEDERAL FARM CREDIT BANK 3133EKDP1 25,000,000 2.38 1.66 0.00 0.00 0.00 19,181 Interest 9/21/20 12/24/20 Federal Agencies FEDERAL FARM CREDIT BANK 3133EKDP1 25,000,000 0.36 0.36 0.00 0.00 0.00 15,533 Interest 9/25/20 3/25/21 Federal Agencies FEDERAL FARM CREDIT BANK 3133EKDP3 30,000,000 0.51 0.51 0.00 0.00 0.00 15,533 Interest 9/25/20 3/25/22 Federal Agencies FEDERAL FARM CREDIT BANK 3133EKD9 30,000,000 0.70 0.70 0.00 0.00 0.00 0.00 0.00 0.00 0.00 0.00 0.00 0.00 0.00							,,					
Interest 9/11/20 3/11/21 Federal Agencies FEDERAL FARM CREDIT BANK 3133FKCS3 50,000,000 2.55 2.58 0.00 0.00 0.00 222,250 Interest 9/11/20 3/11/22 Federal Agencies FEDERAL HOME LOAN BANK 313378WG2 17,780,000 2.50 2.36 0.00 0.00 0.00 Interest 9/14/20 3/14/22 Federal Agencies FEDERAL HOME LOAN BANK 313378WG2 40,000,000 2.50 2.36 0.00 0.00 0.00 Interest 9/14/20 3/14/22 Federal Agencies FEDERAL HOME LOAN BANK 313378WG2 40,000,000 2.50 2.36 0.00 0.00 0.00 322,891 Interest 9/14/20 3/14/22 Federal Agencies FEDERAL FARM CREDIT BANK 3133EKDC7 45,500,000 2.47 2.36 0.00 0.00 322,891 Interest 9/15/20 3/15/21 Negotiable CDs ROYAL BANK OF CANADA NY 78012UTJ4 100,000,000 0.91 0.91 0.00 0.00 0.00 73,457 Interest 9/15/20 3/15/21 U.S. Treasuries U.S. TREASURY 9128284B3 50,000,000 2.38 1.64 0.00 0.00 593,750 Interest 9/20/20 10/20/20 Federal Agencies FEDERAL FARM CREDIT BANK 3133EKR57 112,500,000 0.20 0.46 0.00 0.00 593,750 Interest 9/20/20 10/20/20 Federal Agencies FEDERAL FARM CREDIT BANK 3133EKR57 112,500,000 0.20 0.46 0.00 0.00 19,181 Interest 9/21/20 12/24/20 Federal Agencies FEDERAL FARM CREDIT BANK 3133EKR57 112,500,000 0.20 0.46 0.00 0.00 0.00 231,250 Interest 9/24/20 12/24/20 Federal Agencies FEDERAL FARM CREDIT BANK 3133EFTX5 100,000,000 0.51 0.51 0.00 0.00 0.00 24,198 Interest 9/25/20 3/25/22 Federal Agencies FEDERAL FARM CREDIT BANK 3133ELUQ5 25,000,000 0.70 0.70 0.00 0.00 22,098 Interest 9/25/20 3/25/22 Federal Agencies FEDERAL FARM CREDIT BANK 3133ELUQ5 25,000,000 0.70 0.71 0.00 0.00 37,500 Interest 9/25/20 3/25/22 Federal Agencies FEDERAL FARM CREDIT BANK 3133ELUQ5 25,000,000 0.70 0.71 0.00 0.00 37,500 Interest 9/25/20 3/25/22 Federal Agenci							, ,					
Interest 9/11/20 3/11/22 Federal Agencies FEDERAL HOME LOAN BANK 313378WG2 17,780,000 2.50 2.36 0.00 0.00 0.00 500,000				•			, ,					,
Interest 9/11/20 3/11/22 Federal Agencies FEDERAL HOME LOAN BANK 313378/WG2 40,000,000 2.50 2.36 0.00 0.00 500,000 Interest 9/14/20 3/14/22 Federal Agencies FEDERAL FARM CREDIT BANK 3133EKDC7 26,145,000 2.47 2.36 0.00 0.00 322,891 Interest 9/15/20 3/15/21 Viscological Visco							,,					
Interest 9/14/20 3/14/22 Federal Agencies FEDERAL FARM CREDIT BANK 3133EKDC7 26,145,000 2.47 2.36 0.00 0.00 322,891 Interest 9/14/20 3/14/22 Federal Agencies FEDERAL FARM CREDIT BANK 3133EKDC7 45,500,000 2.47 2.36 0.00 0.00 561,925 Interest 9/15/20 3/15/21 U.S. Treasuries U.S. TREASURY 9128284B3 50,000,000 2.38 1.64 0.00 0.00 593,750 Interest 9/15/20 3/15/21 U.S. Treasuries U.S. TREASURY 9128284B3 50,000,000 2.38 1.64 0.00 0.00 593,750 Interest 9/20/20 0/20/20 Federal Agencies FEDERAL FARM CREDIT BANK 3133EKR57 112,500,000 0.20 0.46 0.00 0.00 593,750 Interest 9/20/20 9/20/22 Federal Agencies FEDERAL FARM CREDIT BANK 3133EKR57 112,500,000 0.20 0.46 0.00 0.00 0.00 19,181 Interest 9/21/20 12/21/20 Federal Agencies FEDERAL FARM CREDIT BANK 3133EKR57 12,500,000 0.20 0.46 0.00 0.00 0.00 15,538 Interest 9/24/20 12/24/20 Federal Agencies FEDERAL FARM CREDIT BANK 3133EFTX5 50,000,000 0.36 0.36 0.00 0.00 0.00 15,538 Interest 9/25/20 3/25/22 Federal Agencies FEDERAL FARM CREDIT BANK 3133EFTX5 50,000,000 0.36 0.36 0.00 0.00 0.00 44,197 Interest 9/25/20 3/25/22 Federal Agencies FEDERAL FARM CREDIT BANK 3133EFTX5 50,000,000 0.51 0.51 0.00 0.00 0.00 44,197 Interest 9/25/20 3/25/22 Federal Agencies FEDERAL FARM CREDIT BANK 3133EFTX5 50,000,000 0.70 0.70 0.00 0.00 37,500 Interest 9/25/20 3/25/22 Federal Agencies FEDERAL FARM CREDIT BANK 3133EFTX5 50,000,000 0.70 0.70 0.00 0.00 37,500 Interest 9/25/20 3/25/22 Federal Agencies FEDERAL FARM CREDIT BANK 3133EFTX5 50,000,000 0.70 0.70 0.00 0.00 37,500 Interest 9/25/20 3/25/22 Federal Agencies FEDERAL FARM CREDIT BANK 3133EFTX5 50,000,000 0.70 0.70 0.00 0.00 37,500 Interest 9/25/20 3/25/22 Federal Agencies							, ,					,
Interest 9/14/20 3/14/22 Federal Agencies FEDERAL FARM CREDIT BANK 3133EKDC7 45,500,000 2.47 2.36 0.00 0.00 0.00 561,925 Interest 9/15/20 3/15/21 V.S. Treasuries U.S. Treas				•			, ,					,
Interest 9/15/20 3/15/21 Negotiable CDs ROYAL BANK OF CANADA NY 78012UTJ4 100,000,000 0.91 0.91 0.00 0.00 0.3457												
Interest 9/15/20 3/15/21 U.S. Treasuries US TREASURY 9128284B3 50,000,000 2.38 1.64 0.00 0.00 593,750 Interest 9/20/20 3/15/21 U.S. Treasuries US TREASURY 9128284B3 50,000,000 2.38 1.66 0.00 0.00 593,750 Interest 9/20/20 10/20/20 Federal Agencies FEDERAL FARM CREDIT BANK 3133EKR57 112,500,000 0.20 0.46 0.00 0.00 0.00 19,181 Interest 9/20/20 9/20/22 Federal Agencies FEDERAL FARM CREDIT BANK 3133EHZP1 25,000,000 0.86 0.36 0.00 0.00 0.00 231,250 Interest 9/21/20 12/21/20 Federal Agencies FEDERAL FARM CREDIT BANK 3133EGX75 50,000,000 0.36 0.36 0.00 0.00 0.00 15,538 Interest 9/24/20 12/24/20 Federal Agencies FEDERAL FARM CREDIT BANK 3133EFX5 100,000,000 0.51 0.51 0.00 0.00 0.00 44,197 Interest 9/25/20 3/25/21 Federal Agencies FEDERAL FARM CREDIT BANK 3133EKR99 90,000,000 0.29 0.32 0.00 0.00 0.00 22,098 Interest 9/25/20 3/25/22 Federal Agencies FEDERAL FARM CREDIT BANK 3133ELUQ5 25,000,000 0.70 0.70 0.00 0.00 87,500 Interest 9/25/20 3/25/22 Federal Agencies FEDERAL FARM CREDIT BANK 3133ELUQ5 25,000,000 0.70 0.71 0.00 0.00 87,500 Interest 9/25/20 3/25/22 Federal Agencies FEDERAL FARM CREDIT BANK 3133ELUQ5 25,000,000 0.70 0.71 0.00 0.00 87,500 Interest 9/25/20 3/25/22 Federal Agencies FEDERAL FARM CREDIT BANK 3133ELUQ5 25,000,000 0.70 0.71 0.00 0.00 87,500 Interest 9/28/20 10/26/20 Negotiable CDs BANK OF MONTREAL CHICAGO 06370R6W4 50,000,000 0.43 0.43 0.00 0.00 19,903 Interest 9/28/20 10/28/20 Negotiable CDs BANK OF MONTREAL CHICAGO 06370R6W4 50,000,000 0.44 0.44 0.00 0.00 18,789 Interest 9/29/20 3/29/21 Federal Agencies FARMER MAC 3132X0Q53 6,350,000 2.60 2.64 0.00 0.00 0.00 265,850 Interest 9/30/20 10/1/20 Money Market Funds DREYFUS GOVER				•			, ,					,
Interest 9/15/20 3/15/21 U.S. Treasuries U.S. Treasuries U.S. Treasuries 9/15/20 10/20/20 Federal Agencies FEDERAL FARM CREDIT BANK 3133EKR57 112,500,000 0.20 0.46 0.00 0.00 0.00 19,181							, ,					
Interest 9/20/20 10/20/20 Federal Agencies FEDERAL FARM CREDIT BANK 3133EKR57 112,500,000 0.20 0.46 0.00 0.00 19,181									-			
Interest 9/20/20 9/20/22 Federal Agencies FEDERAL FARM CREDIT BANK 3133EHZP1 25,000,000 1.85 0.69 0.00 0.00 0.00 231,250							, ,					,
Interest 9/21/20 12/21/20 Federal Agencies FEDERAL FARM CREDIT BANK 3133EGX75 50,000,000 0.36 0.36 0.00 0.00 0.00 15,538												
Interest 9/24/20 12/24/20 Federal Agencies FEDERAL FARM CREDIT BANK 3133EFTX5 100,000,000 0.51 0.51 0.00 0							-,,					
Interest 9/25/20 3/25/21 Federal Agencies FEDERAL FARM CREDIT BANK 3133EKR99 90,000,000 0.29 0.32 0.00 0.00 0.00 22,098							, ,					
Interest 9/25/20 3/25/22 Federal Agencies FEDERAL FARM CREDIT BANK 3133ELUQ5 25,000,000 0.70 0.70 0.00 0.00 0.00 87,500				•			, ,					
Interest 9/25/20 3/25/22 Federal Agencies FEDERAL FARM CREDIT BANK 3133ELUQ5 25,000,000 0.70 0.71 0.00 0.00 87,500							, ,					,
Interest 9/25/20 3/25/22 Federal Agencies FEDERAL FARM CREDIT BANK 3133ELUQ5 25,000,000 0.70 0.71 0.00 0.00 87,500					FEDERAL FARM CREDIT BANK	3133ELUQ5	25,000,000	0.70	0.71	0.00	0.00	
Interest 9/25/20 3/25/22 Federal Agencies FEDERAL FARM CREDIT BANK 3133ELUQ5 25,000,000 0.70 0.73 0.00 0.00 87,500 Interest 9/28/20 10/26/20 Negotiable CDs BANK OF MONTREAL CHICAGO 06370R6W4 50,000,000 0.43 0.43 0.00 0.00 19,903 Interest 9/28/20 10/28/20 Negotiable CDs WESTPAC BANKING CORP NY 96130ADY1 50,000,000 0.44 0.44 0.00 0.00 18,789 Interest 9/29/20 3/29/21 Federal Agencies FARMER MAC 3132X0Q53 6,350,000 2.60 2.64 0.00 0.00 265,850 Interest 9/30/20 10/1/20 Money Market Funds DREYFUS GOVERN CASH MGMT 262006208 10,603,343 0.03 0.03 0.00 0.00 293	Interest	9/25/20	3/25/22		FEDERAL FARM CREDIT BANK	3133ELUQ5	25,000,000	0.70	0.71	0.00	0.00	87,500
Interest 9/28/20 10/26/20 Negotiable CDs BANK OF MONTREAL CHICAGO 06370R6W4 50,000,000 0.43 0.43 0.00 0.00 19,903 Interest 9/28/20 10/28/20 Negotiable CDs WESTPAC BANKING CORP NY 96130ADY1 50,000,000 0.44 0.44 0.00 0.00 18,789 Interest 9/29/20 3/29/21 Federal Agencies FARMER MAC 3132X0Q53 6,350,000 2.60 2.64 0.00 0.00 265,850 Interest 9/30/20 10/1/20 Money Market Funds DREYFUS GOVERN CASH MGMT 262006208 10,603,343 0.03 0.03 0.00 0.00 293	Interest	9/25/20	3/25/22	Federal Agencies	FEDERAL FARM CREDIT BANK	3133ELUQ5	25,000,000	0.70	0.73	0.00		
Interest 9/28/20 10/28/20 Negotiable CDs WESTPAC BANKING CORP NY 96130ADY1 50,000,000 0.44 0.44 0.00 0.00 18,789 Interest 9/29/20 3/29/21 Federal Agencies FARMER MAC 3132X0Q53 6,350,000 2.60 2.64 0.00 0.00 82,550 Interest 9/29/20 3/29/21 Federal Agencies FARMER MAC 3132X0Q53 20,450,000 2.60 2.64 0.00 0.00 265,850 Interest 9/30/20 10/1/20 Money Market Funds DREYFUS GOVERN CASH MGMT 262006208 10,603,343 0.03 0.03 0.00 0.00 293	Interest		10/26/20		BANK OF MONTREAL CHICAGO	06370R6W4	50,000,000	0.43	0.43	0.00	0.00	
Interest 9/29/20 3/29/21 Federal Agencies FARMER MAC 3132X0Q53 6,350,000 2.60 2.64 0.00 0.00 82,550 Interest 9/29/20 3/29/21 Federal Agencies FARMER MAC 3132X0Q53 20,450,000 2.60 2.64 0.00 0.00 265,850 Interest 9/30/20 10/1/20 Money Market Funds DREYFUS GOVERN CASH MGMT 262006208 10,603,343 0.03 0.03 0.00 0.00 293				•			, ,		0.44			
Interest 9/29/20 3/29/21 Federal Agencies FARMER MAC 3132X0Q53 20,450,000 2.60 2.64 0.00 0.00 265,850 Interest 9/30/20 10/1/20 Money Market Funds DREYFUS GOVERN CASH MGMT 262006208 10,603,343 0.03 0.03 0.00 0.00 293	Interest	9/29/20	3/29/21	Federal Agencies	FARMER MAC	3132X0Q53	6,350,000	2.60	2.64	0.00	0.00	82,550
					FARMER MAC	3132X0Q53	20,450,000	2.60	2.64	0.00		
Interest 9/30/20 10/1/20 Money Market Funds FEDERATED GOVERNMENT OBL 608919718 851,019,123 0.05 0.05 0.00 0.00 40,979	Interest	9/30/20	10/1/20	Money Market Funds	DREYFUS GOVERN CASH MGMT	262006208	10,603,343	0.03	0.03	0.00	0.00	293
·	Interest	9/30/20	10/1/20	Money Market Funds	FEDERATED GOVERNMENT OBL	608919718	851,019,123	0.05	0.05	0.00	0.00	40,979

Investment Transactions

Pooled Fund

<u>Transaction</u>	Settle Date	<u>Maturity</u>	Type of Investment	Issuer Name	CUSIP	Par Value	Coupon	YTM	<u>Price</u>	<u>Interest</u>	Transaction
Interest	9/30/20	10/1/20	Money Market Funds	BLACKROCK LIQ INST GOV F	09248U718	10,544,422	0.06	0.06	0.00	0.00	500
Interest	9/30/20	10/1/20	Money Market Funds	FIDELITY INST GOV FUND	31607A703	363,314,299	0.04	0.04	0.00	0.00	11,144
Interest	9/30/20	10/1/20	Money Market Funds	MORGAN STANLEY INST GOVT	61747C707	11,384,403	0.02	0.02	0.00	0.00	187
Interest	9/30/20	3/31/21	U.S. Treasuries	US TREASURY	912828C57	50,000,000	2.25	2.39	0.00	0.00	562,500
Interest	9/30/20	9/30/21	U.S. Treasuries	US TREASURY	912828T34	50,000,000	1.13	1.69	0.00	0.00	281,250
Interest	9/30/20	3/30/23	Federal Agencies	FREDDIE MAC	3134GVHA9	25,000,000	1.00	1.00	0.00	0.00	125,000
Interest	9/30/20	3/30/23	Federal Agencies	FREDDIE MAC	3134GVHA9	25,000,000	1.00	1.00	0.00	0.00	125,000
Interest	9/30/20	3/30/23	Federal Agencies	FREDDIE MAC	3134GVHA9	25,000,000	1.00	1.00	0.00	0.00	125,000
Interest	9/30/20	3/30/23	Federal Agencies	FREDDIE MAC	3134GVHA9	25,000,000	1.00	1.00	0.00	0.00	125,000
Subtotals						\$2,855,590,590	0.63	0.62 \$	- \$	- \$	7,176,514

Grand Totals	58	Purchases
	(16)	Sales
	(41)	Maturities / Calls
	1	Change in number of positions



Attachment 4 Sales Tax Revenue Bond Debt Expenditure Report As of September 30, 2020

Bond Proceed Uses	Во	ond Proceeds	Spent Bond Proceeds	Ren	naining Balance
Capital Project Fund	\$	204,003,258	\$ 188,895,418	\$	15,107,840
Revolver Refinancing		46,000,981	46,000,981		-
Total	\$	250,004,239	\$ 234,896,399	\$	15,107,840

Interest Earned \$ 4,163,636

Sponsor	Bond-Eligible Reimbursement Requests Paid	Previous	Current	Cumulative Total	
SFMTA	Motor Coach Procurement*	\$ 40,524,484 \$ 4,967,375		\$ 45,491,859	
SFMTA	Trolley Coach Procurement*	35,523,496	2,511,707	38,035,203	
SFMTA	Radio Communications System & CAD Replacement*	35,756,776	-	35,756,776	
SFMTA	Central Subway	13,752,000	964,968	14,716,968	
SFMTA	Signals - New and Upgraded	4,902,711	5,116,254	10,018,965	
TJPA	Transbay Transit Center	8,603,817	66,594	8,670,411	
SFMTA	Guideway Improvements (e.g. MME, Green Light Rail Facility, OCS)	7,449,493	264,092	7,713,585	
SFMTA	Van Ness Bus Rapid Transit	4,895,930	-	4,895,930	
SFMTA	Central Control and Communications (C3) Program*	4,146,932	588,786	4,735,718	
PCJPB	Caltrain Early Investment Program - Electrification	2,898,251	119,424	3,017,675	
SFMTA	Light Rail Vehicle Procurement*	2,829,105	-	2,829,105	
SFMTA	Escalators	2,707,284	-	2,707,284	
PCJPB	Caltrain Early Investment Program - CBOSS	2,171,729	-	2,171,729	
SFMTA	1570 Burke Avenue Maintenance Facility	1,983,241	-	1,983,241	
SFMTA	Muni Forward	1,435,632	-	1,435,632	
SFMTA	Balboa Park Station Area and Plaza Improvements	580,809	742,507	1,323,316	
SFMTA	Geary Bus Rapid Transit	1,172,609	-	1,172,609	
SFMTA	Signals - Sfgo	142,581	687,187	829,768	
SFMTA	Downtown Ferry Terminal	440,000	220,000	660,000	
SFMTA	Fall Protection Systems	597,849	-	597,849	
SFMTA	Traffic Calming Implementation (Prior Areawide Plans)	131,795	-	131,795	
	Total	\$ 172,646,524	\$ 16,248,894	\$ 188,895,418	
	Percentage of Capital Project Fund Spent	84.63%	7.97%	92.59%	
* Major Cash	Flow Drivers	-			